

Symptoms of Overtraining in Resistance Exercise: International Cross-Sectional Survey

GRANDOU, Clementine, WALLACE, Lee, COUTTS, Aaron J, BELL, Lee http://orcid.org/0000-0003-0583-3522> and IMPELLIZZERI, Franco M

Available from Sheffield Hallam University Research Archive (SHURA) at:

https://shura.shu.ac.uk/26713/

This document is the Accepted Version [AM]

Citation:

GRANDOU, Clementine, WALLACE, Lee, COUTTS, Aaron J, BELL, Lee and IMPELLIZZERI, Franco M (2020). Symptoms of Overtraining in Resistance Exercise: International Cross-Sectional Survey. International Journal of Sports Physiology and Performance, 1-10. [Article]

Copyright and re-use policy

See http://shura.shu.ac.uk/information.html



Symptoms of Overtraining in Resistance Exercise: International Cross-Sectional Survey

Journal:	International Journal of Sports Physiology and Performance
Manuscript ID	IJSPP.2019-0825.R2
Manuscript Type:	Original Investigation
Date Submitted by the Author:	19-Feb-2020
Complete List of Authors:	Grandou, Clementine; University of Technology Sydney, Sport & Exercise Discipline Group, Faculty of Health Wallace, Lee; University of Technology Sydney, Sport & Exercise Discipline Group, Faculty of Health Coutts, Aaron; University of Technology Sydney, Sport & Exercise Discipline Group, Faculty of Health Bell, Lee; Sheffield Hallam University, Academy for Sport and Physical Activity, Faculty of Health and Wellbeing Impellizzeri, Franco; University of Technology Sydney, Sport & Exercise Discipline Group, Faculty of Health
Keywords:	fatigue, overreaching, overtraining, resistance training, strength training



1 ABSTRACT

2

Purpose: To provide details on the nature and symptomatic profile of training maladaptation in competitive resistance-based athletes to examine whether there are symptoms that may be used as prognostic indicators of overtraining. Identifying prognostic tools to assess for training maladaptation is essential for avoiding severe overtraining conditions.

7

Methods: A web-based survey was distributed to a cross-sectional convenience sample of competitive
athletes involved in sports with a significant resistance training component. The 46 item anonymous
survey was distributed via industry experts and social media from July-August 2019.

11

12 Results: The final sample included 605 responses (completion rate: 84%). Seventy-one percent of 13 respondents indicated that they had previously experienced an unexplained decrease in performance. 14 Among those, the majority reported a performance decrement lasting from 1 week – 1 month (43.8%). 15 General feelings of fatigue were the most frequent self-reported symptom of maladaptation. Acute 16 training maladaptation, lasting <1 month, was also accompanied by symptoms of musculoskeletal aches 17 and pain. In the majority of cases (92.5%) training maladaptation was accompanied by additional nontraining stressors. A greater proportion of respondents with more severe maladaptation (>4 months) 18 19 were training to muscular failure. 20 21 **Conclusion:** The results from this study support the multifactorial nature of training maladaptation. The 22 multidimensional nature of fatigue and individual variability in symptomatic responses precludes

definitive prognostic symptoms or differential diagnostic factors of functional/non-functional

24 25

23

26 Keywords: fatigue, overreaching, overtraining, resistance training, strength training

overreaching or the overtraining syndrome in resistance exercise.

27 INTRODUCTION

28

29 Resistance training is often undertaken by athletes who strive to improve muscular strength, 30 hypertrophy and power.¹ It is well-accepted that resistance training can enhance an athlete's ability to 31 perform general sporting skills (e.g. jumping and sprinting) which may result in superior competition 32 performance during sport specific tasks.² However, designing an optimal resistance training program is 33 a complex process that involves the careful manipulation of several training variables (e.g. training load, 34 volume, frequency, rest periods and exercise selection).³ Intensified resistance training in combination 35 with inadequate recovery can result in a decline in performance with or without related physiological 36 and/or psychological signs and symptoms.⁴ Resulting maladaptive conditions may include functional 37 overreaching (FOR), non-functional overreaching (NFOR) or the overtraining syndrome (OTS). The 38 well-accepted definitions of Meeusen et al⁵ suggest that the differential diagnosis of these conditions is 39 based on the time required for performance restoration. Additionally, it has been suggested that 40 complete performance restoration may not ever be possible with the OTS.² However, as current 41 diagnostic criteria has been established through the study of overtraining in endurance activities it is 42 unknown whether these definitions are compatible with such conditions in resistance training.

43

44 The prevention and early diagnosis of maladaptive conditions is critical as there are no firmly 45 established therapeutic agents (other than rest) capable of reversing the detrimental effects of 46 overtraining.⁵ Many previous studies have searched for prognostic and diagnostic markers that may be 47 used to determine the onset or presence of overtraining (for review, see Meeusen et al⁵). It has 48 previously been established that considerable variability exists in the way that individuals respond to 49 resistance exercise stress.⁶ Contextual factors and non-training stressors such as environmental, 50 physical and/or emotional stressors, including insufficient calorie intake, pressure to perform, 51 inadequate nutrition, insufficient sleep or excessive socio-economic concerns may result in large interindividual variability of stress symptoms.7, 8 In a recent study designed to examine overtrained 52 53 athletes, Cadegiani et al⁹ identified a unique combination of clinical and biochemical manifestations in 54 each individual affected. Furthermore, this study demonstrated a relationship between additional non-55 training stressors or contextual factors and susceptibility to overtraining. Additionally, in a synopsis of previous literature Fry et al¹⁰ listed 84 major symptoms and manifestations of overtraining in a variety 56 57 of sports. Determining which signs and symptoms to monitor from such an extensive list continues to 58 challenge both coaches and athletes.

59

Estimates of the prevalence of overtraining have varied widely depending on the authors' definition of overtraining, the population and the study methodology. It has previously been suggested that endurance- and resistance-trained athletes respond differently to training stress.⁴ Early studies imply that athletes involved in primarily anaerobic activities may be more susceptible to overtraining than endurance based athletes.^{11, 12} However, much of the early overtraining literature in resistance exercise was limited to anecdotal accounts with inconsistent use of definitions making quantification of prevalence difficult.¹² Additionally, majority of previous overtraining studies have included only male participants.¹³ At present, information concerning overtraining prevalence, potential mechanisms and symptomatology in resistance-trained athletes is scarce.

70 Many previous studies that have investigated the mechanisms and manifestation of overtraining in 71 resistance exercise have failed to appropriately establish FOR, NFOR or OTS (for review, see Grandou 72 et al¹³). Therefore, the objective of the present exploratory study is to identify possible prognostic 73 symptoms of training maladaptation in resistance exercise. Determining the point at which training 74 becomes maladaptive is of key practical significance for athletes and coaches. At present, the correct 75 diagnosis of maladaptive conditions can only be made retrospectively. Therefore, if prognostic 76 symptoms of overtraining can be identified, remedial reductions in training stress can be implemented 77 and training maladaptation may be avoided.

78

- 79 METHODS
- 80

An open international survey was used to identify the symptoms of unexplained training maladaptation amongst competitive athletes in resistance-based sports. Detailed methods according to the Checklist for Reporting Results of Internet E-Surveys (CHERRIES)¹⁴ are available in Table S1. This study was approved by the Human Research Ethics Committee of the University of Technology Sydney (ETH19-3898).

86

87 Survey Development

88

89 An anonymous survey was developed on REDCap (Research Electronic Data Capture software version 90 8.11.3 – University of Technology Sydney), a secure web application for building and managing online 91 surveys. The survey was created by the authors in conjunction with a multidisciplinary team of experts 92 in overtraining and resistance training who provided feedback. In order to establish the content validity 93 and reduce response bias the first draft of the survey was piloted with a convenience sample of 24 94 athletes who participate in resistance-based sports. Based on the resulting feedback, the survey was 95 modified to improve its content, clarity, readability and overall quality. The revised survey was further 96 piloted on a focus group of 6 participants (industry experts and athletes). Based on feedback from the 97 pilot testing the content and format of the survey was further refined. Finally, the authors completed a 98 heuristic evaluation to establish the usability of the survey interface on various devices (PC, Macintosh, 99 iPhone, Android).

1	00
-	~ ~

101 The final survey consisted of 46 items distributed between 5 sections: (1) demographic information, (2) 102 strength, (3) performance, (4) training, (5) symptoms and (6) recovery (Table 1). The survey concluded 103 at stage (3) for subjects that indicated that they have never experienced an unexplained decline in 104 performance. Both open-ended and dichotomous questions were included throughout the survey. In 105 order to avoid acquiescence bias, respondents were not prompted by pre-loaded questions asking if they 106 did/did not experience a particular symptom. Such questions increase the likelihood of participants 107 falsely reporting the presence of a symptom that may not have experienced. Rather, respondents were 108 required to self-report their symptoms in open text boxes. The survey was available in 4 languages 109 (English, Italian, Portuguese and Spanish). Native speakers assessed the validity of each translation 110 based on the original English survey.

- 111
- 112

113

INSERT TABLE 1 ABOUT HERE

- 114 Sample Selection & Administration
- 115

A voluntary convenience sample of competitive athletes involved in sports with a resistance training component were recruited. Eligible sports were categorised into 'resistance exercise only' sports (powerlifting, bodybuilding, weightlifting and strongman) and 'resistance exercise combined' sports (CrossFit, rugby, sprinting, hurdles, long/triple/high jump, shot put, javelin, discus and pole vault). Collectively, respondents will be referred to as 'resistance-based athletes'. Participants must have competed in their respective sports, however, no restriction was placed on the level of competition (i.e. club to international level athletes).

123

Respondents were recruited through various means from July to August 2019 to obtain a sample of approximately one thousand responses. The primary methods of recruitment were through emails distributed to industry experts in relevant sports/disciplines and by direct sharing of a survey recruitment flyer on social media (Figure S1). In order to avoid sampling bias, terms related to 'overtraining' and 'overreaching' were not used in the survey advertisement or until section (6) of the survey. Thus, reducing the likelihood that the resulting sample over represents individuals who have strong opinions or experiences with overreaching and overtraining.

131

132 Statistical Analysis

133

Statistical analysis of the anonymous data set were conducted using IMB SPSS v25 (2019). Missing data checks were conducted to confirm data integrity. Frequencies were calculated for respondents demographic and training characteristics, respondents were categorised according to their respective 137 sport/discipline (resistance exercise only and resistance exercise combined). The proportion of athletes 138 who reported that they had previously experienced an unexplained decrease in performance were 139 tabulated. Bivariate statistics (chi-square analyses) were used to determine whether experiences of 140 training maladaptation varied by training history and/or training style. 141

142 **RESULTS**

143

Among the 961 online survey views, 760 responded (84% completion rate) (Figure 1). Following the exclusion of recreational athletes and those that were involved in non-eligible sports the final sample size included 605 responses. Overall, 70.9% of participants indicated that they had previously experienced an unexplained decrease in competition performance (Table 2). The majority of respondents (76.5%) were involved in resistance exercise only sports (powerlifting, weightlifting and bodybuilding). Demographic characteristics of participants are summarised by sporting category in Table 3.

151	
152	
153	INSERT FIGURE 1 ABOUT HERE
154	
155	INSERT TABLE 2 ABOUT HERE
156	
157	INSERT TABLE 3 ABOUT HERE
158	
159	
160	Among the participants that indicated that they had previously experienced an unexplained decrease in
161	performance, 70.9% were indicative of acute maladaptation indicating possible acute fatigue, FOR or
162	NFOR (<1 week=26.8%, 1 week - 1 month=43.8%) (Figure 2). Only 17.8% of responses were
163	reflective of chronic training maladaptation indicating possible NFOR or OTS (1-3 months=13.1%, >4
164	months=4.7%). No interaction effect was found between how many years participants had been training
165	and unexplained decreases in performance (p=0.259). However, findings showed that a greater
166	proportion of participants with more severe training maladaptation (>4 months) reported training to
167	muscular failure (Figure 3). The majority of participants who had experienced a decline in performance
168	also reported experiencing additional stress outside of training (92.5%). The most commonly reported
169	stressor was work (25.5%) followed by personal life (23.2%) and external factors such as
170	dieting/negative energy balance (22.9%) (Table 4).
171	
172	INSERT FIGURE 2 ABOUT HERE

173			
174	INSERT FIGURE 3 ABOUT HERE		
175			
176	INSERT TABLE 4 ABOUT HERE		
177			
178	The most reported symptoms for each duration of training maladaptation are displayed in Figure 4. A		
179	complete list of symptoms and frequency of reporting can be found in Table S2. General feelings of		
180	fatigue were the most common self-reported symptom overall (n=153, 35.7%) and in each time frame		
181	of training maladaptation (<1 week n=48, 28.9%; 1 week - 1 month n=74, 27.0%; 1-3 months n=25,		
182	25.5%; >4 months n=6, 22.2%). Musculoskeletal aches and pain were the second most frequent self-		
183	reported symptom for acute maladaptation to training (FOR: n=15, 9.0%; NFOR: n=25, 9.1%).		
184			
185	INSERT FIGURE 4 ABOUT HERE		
186			
187	DISCUSSION		
188			
189	Finding the optimal balance between training and recovery in order to enhance athletic performance		
190	and simultaneously avoid maladaptive training conditions continues to challenge both coaches and		
191	athletes. Despite the potentially serious implications of overtraining on athletic performance, to date, a		
192	decrease in sport specific performance, that cannot be explained by underlying conditions, is the only		
193	diagnostic marker. ¹³ The purpose of this study was to provide details on the nature and symptomatic		
194	profile of training maladaptation in competitive resistance-based athletes to examine whether there are		
195	symptoms that may be used as prognostic indicators of overtraining. A greater understanding of the		
196	symptomatic profile of maladaptation in resistance-based athletes may allow for the development of		
197	valid, reliable and objective prognostic and diagnostic tools that do not involve maximal performance		
198	tests. This is the first global survey of experiences and self-reported symptoms of unexplained		
199	underperformance in a large sample of competitive resistance-based athletes across 50 countries.		
200			
201	Previous studies have suggested that training maladaptation is a significant problem in resistance-based		
202	sports. ¹¹ The purpose of the present study did not include the determination of the prevalence or		
203	incidence of overtraining conditions in resistance exercise. However, a significant number of		
204	respondents indicated that they had previously experienced an unexplained decline in performance		
205	(70.9%). The majority of athletes reported a performance impairment that lasted between 1 week and 1		
206	month (43.8%). A decline in performance of this duration may be reflective of FOR or NFOR, in		
207	accordance with the well-accepted presentation of stages of overtraining. ⁵ Based on this classification,		
208	in our sample, the proportions of respondents reporting a decline in performance of more than 4 months		

209 (i.e. potentially indicative of severe OTS) was relatively low (4.7%). The low proportion of long-term 210 underperformance, compared to overall prevalence of training maladaptation is consistent with previous 211 literature which suggests that cases of the OTS are less common.⁴ However, the differential diagnosis 212 of FOR, NFOR or OTS based on survey responses is beyond the scope of this paper. Due to the 213 continuous nature of overtraining defining the cut-off point between FOR, NFOR and OTS based on 214 the proposed definitions of Meeusen et al⁵ is difficult. Examination of the appropriateness of using 215 similar diagnostic criteria (time-frame of performance decline) for both endurance- and resistance-216 based sports should be considered.

217

218 The detrimental effects of overtraining on athletic performance has led to the search for prognostic 219 symptoms that can be used to prevent imminent overtraining. However, self-reported symptom 220 prevalence has not been studied in competitive athletes involved in resistance-based sports. 221 Determination of the most frequent self-reported symptoms of training maladaptation is of key practical 222 significance for athletes and coaches in resistance-based sports as it may provide a simple tool, that 223 does not require physical tests or biochemical analysis, to assess both training and competition 224 performance. Subjective feelings of general fatigue were the most common self-reported symptom in 225 this study regardless of the duration of training maladaptation. Athletes and coaches should attempt to 226 monitor for subjective feelings of fatigue during periods of high training load to monitor for possible 227 maladaptation. However, the symptom of fatigue is poorly defined and therefore careful inquiry is 228 needed to distinguish lack of energy from exhaustion or sleepiness.¹⁵ Furthermore, it is unclear whether 229 the general symptom of fatigue is a physiological response, psychological perception or symptom of 230 physical or psychiatric disorders.¹⁶ The multidimensional nature of fatigue introduces difficulties in quantifying the subjective feeling. Future studies should test or develop appropriate instruments to 231 232 differentiate acute from chronic fatigue.

233

234 It is difficult to separate the symptoms of overtraining with those of normal fatigue that may result from 235 high intensity and/or volume training sessions which are necessary to promote physiological 236 adaptations. Although the decline in performance associated with overtraining appears to be accompanied by symptoms of generalised fatigue, the presence of fatigue is not necessarily synonymous 237 with forthcoming training maladaptation. A multidimensional approach to the assessment and 238 239 monitoring of training maladaptation is likely required. Athletes and coaches should regularly monitor 240 a combination of performance and symptomatic variables to identify athletes that may be approaching FOR, NFOR or OTS. However, the diagnostic criteria of maladaptive conditions remains a decline in 241 242 maximal performance lasting 'days-weeks' for FOR, 'weeks-months' for NFOR and 'months...' for 243 OTS.⁵ Accordingly, an accurate diagnosis can only be made retrospectively, once confounding factors 244 that may be attributed to the decline in performance have been excluded.⁵

245

246 Apart from fatigue, a variety of secondary psychological and physiological symptoms were reported by 247 athletes, the expression of which varying depending on the individual, training methods and other 248 contextual factors. Musculoskeletal aches and pains were a frequent complaint of respondents who 249 reported acute durations of training maladaptation (≤ 1 week and 1 week – 1 month). Although the 250 etiology of musculoskeletal aches and pain is multifactorial, there is a general consensus that repeated 251 loading of high forces may create the potential for acute joint or musculotendinous injury.¹⁷ These 252 results may suggest that an imbalance between training and recovery may result in acute 253 musculoskeletal pain responses, such as swelling or micro trauma to tissues. However, these responses 254 are likely to be transient as musculoskeletal aches and pain were not among the most reported symptoms in chronic maladaptive conditions (1 - 3 months and >4 months). These findings are supported by 255 Cadegiani et al¹⁸ who reported that impaired muscle recovery may be a characteristic of the OTS. 256 257 During periods of high intensity resistance training, athletes and coaches should monitor subjective 258 symptoms of musculoskeletal aches and pain as chronic maladaptation to training may be avoided if 259 sufficient recovery is implemented.

260

261 Given the heterogeneity and variability of symptoms of overtraining in resistance exercise and the 262 present state of research, a single symptom that can be used to predict ensuing overtraining is unlikely. 263 The interindividual variability of the symptoms of overtraining as well as the variable nature of the 264 stressors that may cause overtraining suggest the need for a variety of parameters as markers of training 265 maladaptation. The results of this survey suggest that, at present, no particular symptomatic profile can 266 be used to distinguish between maladaptive conditions (FOR, NFOR and OTS) in resistance-based 267 athletes. This may be due to the variability of symptoms or the proposed continuum theory of training maladaptation. If overtraining exists on a continuum it may be difficult to differentiate between the 268 269 symptoms of acute fatigue, overreaching and overtraining. Kuipers et al¹⁹ suggest that symptoms of 270 overtraining in endurance activities appear progressively as fatigue accumulates. Future studies should 271 seek to evaluate the severity and progression of symptoms in resistance-based athletes at different stages 272 of overreaching and overtraining.

273

274 The pathogenesis of maladaptation in resistance-based sports is not completely understood. However, 275 it is well-established that causes of training maladaptation are multifactorial.^{5, 9} In agreement with previous research in endurance activities,^{20,21} the present findings suggest that a combination of training 276 277 and non-training stressors are present at the time of resistance training maladaptation. The vast majority 278 (92.5%) of athletes experiencing an unexplained decline in performance also reported experiencing 279 additional stress outside of training. Similarly, Cadegiani et al⁹ identified a relationship between 280 susceptibility to maladaptation and non-training stressors. These findings suggest that training 281 maladaptation is not only the result of excessive physical training. Coaches and athletes should be aware 282 of potential stressors outside of training including caloric and macronutrient intake as well as concurrent cognitive demands. Additional social and environmental stressors must be considered and managed appropriately to prevent training maladaptation. Therefore, regular psychological assessment of athletes who complete intensive resistance training may provide benefits by detecting early symptoms of maladaptive training.

287

288 A large proportion of athletes with a decrease in performance lasting greater than 4 months reported 289 training to muscular failure (65%). This finding suggests that severe maladaptation is associated with 290 high intensity resistance training to muscular failure. Previous studies have suggested that high intensity 291 training may increase susceptibility to overtraining in resistance exercise.^{13, 22} However, at present no 292 previous study has examined how training to muscular failure may impact the etiology of overtraining 293 in resistance exercise. It is well-accepted that there is interindividual variability in the way that athletes 294 tolerate increases in training load, training intensity and, competition and non-training stress.⁶ 295 Therefore, training load and intensity must be individualised depending on each athlete's response.

296

297 Limitations

298

This is the first global survey of maladaptation to training in resistance-based sports. However, there 299 300 are limitations to this study that must be acknowledged. The main limitation of this study was the self-301 reported quantification of performance decrements. Possible inter-participant variability in the 302 determination of an unexplained decrease in performance and recency bias should be considered when 303 interpreting the findings of this study. For example, low energy availability resulting in relative energy 304 deficiency in sport may have contributed to a decline in performance that participants unknowingly 305 interpreted as 'unexplained underperformance'. Future studies are required to understand eating 306 patterns as additional stressors in relation to overtraining in resistance exercise. Study participants were 307 drawn from a convenience sample and restricted to competitive resistance-based athletes, therefore 308 findings cannot be generalised to non-competitive athletes or endurance athletes. In addition, this study 309 adopted a cross-sectional design precluding any causal inferences (causal link with symptoms). 310 Furthermore, no precautionary measures were used to prevent multiple entries from the same individual. 311 Caution should be used when comparing athletes undertaking resistance exercise only or combined 312 training, it is unknown whether resistance exercise only participants were engaging in additional aerobic 313 exercise at the time of maladaptation. The difficulties and ethical considerations of studying 314 overtraining in athletic populations are appreciated, however, well-designed studies are required to gain 315 a greater understanding of maladaptive training conditions in resistance-based athletes. 316

- 317
- 318

319 **Practical Applications**

320

321 The purpose of this study was to provide details on the nature and symptomatic profile of training 322 maladaptation in competitive resistance-based athletes to examine whether there are symptoms that may 323 be used as prognostic indicators of overtraining. Considering that overtraining is likely associated with 324 the duration and severity of symptoms rather than a singular symptom, practitioners should routinely 325 and systematically assess fatigue, musculoskeletal pain and non-training stressors during periods of 326 high training load and/or intensity. The development of valid and reliable questionnaires or other 327 diagnostic measures in athletic populations are required for assessing fatigue and additional symptoms 328 related to training maladaptation. The persistence of such symptoms may be indicative of a negative 329 progression in training. Given the multifactorial nature of the etiology and symptoms of overtraining, 330 future studies are required to gain a greater understanding of the underlying mechanisms of training 331 maladaptation. Well-designed studies with demonstrated decreases in performance and follow-up 332 measures are required for the development of causal assumptions of overtraining for use in future 333 prognostic studies.

334

335 Conclusion

336

337 Overtraining conditions are characterised by an imbalance between training as well as non-training 338 stress and recovery. Maladaptive conditions may present with a wide range of clinically significant 339 symptoms such as fatigue, musculoskeletal aches and pain, loss of motivation, insomnia and/or other 340 physical or psychological symptoms. Subjective feelings of fatigue are likely to accompany training 341 maladaptation in resistance exercise. However, the results from this exploratory study do not permit 342 causal conclusions. It is evident that the accompanying symptoms of training maladaptation may be 343 variable in nature. The multidimensional nature of fatigue and individual variability in symptomatic 344 responses precludes the definitive prognosis or differential diagnosis of FOR, NFOR or OTS in 345 resistance exercise. At present, the correct diagnosis of overreaching and overtraining in resistance 346 exercise remains a demonstrated decrease in maximal performance capacity.

347

Acknowledgments: The authors wish to thank Brad Schoenfeld, Mike Israetel, Stuart McMillan, Carlo
 Buzzichelli, Greg Nuckols, Johann Bilsborough, David Nolan, Layne Norton, Bill Campbell, Michael
 Pang, Jackson Peos, Jared Feather, Luke Tulloch, Kristen Dunsmore, Patrick Umphrey, Brandon
 Roberts and all others who aided in the distribution of this survey.

352

Funding: No sources of funding were received in the preparation of this manuscript.

354

- 355 Disclosure Statement: Clementine Grandou, Lee Wallace, Franco M. Impellizzeri, Aaron J. Coutts
 and Lee Bell declare that they have no conflicts of interest relevant to the content of this study.
 357
 358 Data Availability Statement: The raw and coded data that support these findings of this study are
- available from <u>https://osf.io/je2rf</u> and <u>https://osf.io/bgxpa</u>, respectively.

to per period

360 **REFERENCES**

361

Kraemer WJ, Ratamess NA. Fundamentals of resistance training: progression and exercise
 prescription. *J Med Sci Sports Exc.* 2004;36(4):674-88.

2. Suchomel TJ, Nimphius S, Stone MH. The importance of muscular strength in athletic performance. *Sports Med.* 2016;46(10):1419-49.

366 3. Bird SP, Tarpenning KM, Marino FE. Designing resistance training programmes to enhance
 367 muscular fitness. *Sports Med.* 2005;35(10):841-51.

4. Kreider RB, Fry AC, O'Toole ML. Overtraining in sport. Champaign, IL: Human Kinetics;
1998.

Meeusen R, Duclos M, Foster C, et al. Prevention, diagnosis, and treatment of the overtraining
syndrome: joint consensus statement of the European College of Sport Science and the American
College of Sports Medicine. *Med Sci Sports Exerc.* 2013;45(1):186-205.

Erskine RM, Jones DA, Williams AG, et al. Inter-individual variability in the adaptation of
human muscle specific tension to progressive resistance training. *Eur J Appl Physiol.*2010;110(6):1117-25.

376 7. McEwen BS. Stress, adaptation, and disease: Allostasis and allostatic load. *Ann N Y Acad Sci.*377 1998;840(1):33-44.

378 8. Selye H. The stress of life. New York: McGraw Hill; 1976.

379 9. Cadegiani FA, Kater CE. Novel insights of overtraining syndrome discovered from the EROS
380 study. *BMJ Open Sport Exerc Med.* 2019;5(1):542.

10. Fry RW, Morton AR, Keast D. Overtraining in athletes. *Sports Med.* 1991;12(1):32-65.

Fry AC, Kraemer WJ. Resistance exercise overtraining and overreaching: neuroendocrine
 responses. *Sports Med.* 1997;23(2):106-29.

Wolf W. A contribution to the question of overtraining. A collection of papers presented at the
 Institute of Normal Human Anatomy and the Ministry of Frogein Affairs; Rome, Italy 1961;291.

Grandou C, Wallace L, Impellizzeri F, et al. Overtraining in resistance exercise: an exploratory
 systematic review and methodological appraisal of the literature. *Sports Med.* 2019.

Eysenbach G. Improving the quality of web surveys: the checklist for reporting results of
 internet e-surveys (CHERRIES). *J Med Internet Res.* 2004;6(3):e34.

390 15. Sharpe M, Wilks D. Fatigue. *BMJ*. 2002;325(7362):480-3.

391 16. Kennedy H. Fatigue and fatigability. *Br J Psychiatry*. 1988;153(1):1-5.

392 17. Pecina MM, Bojanic I. Overuse injuries of the musculoskeletal system: CRC press; 2003.

393 18. Cadegiani, F. A., Kater, C. E. Basal hormones and biochemical markers as predictors of

overtraining syndrome in male athletes: the EROS-BASAL study. *J Athl Train*. 2019;54(8), 906-914.

19. Kuipers H, Keizer H. Overtraining in elite athletes. *Sports Med.* 1988;6(2):79-92.

20. Coutts AJ, Wallace L, Slattery K. Monitoring changes in performance, physiology,
biochemistry, and psychology during overreaching and recovery in triathletes. *Int J Sports Med.*2007;28(02):125-34.

399 21. Morgan WP, Costill DL, Flynn MG, et al. Mood disturbance following increased training in
 400 swimmers. *Med Sci Sports Exerc.* 1988.

401 22. Fry AC, Kraemer WJ, Van Borselen F, et al. Performance decrements with high-intensity 402 resistance exercise overtraining. *Med Sci Sports Exerc.* 1994;26(9):1165-73.

403

Table 1. Survey Instrument.

Field	Answer Choice
1. Demographics	
Country	Country dropdown
Gender	1, Male 2, Female 3, Other
Age	Numerical
Body weight (kg)	Numerical
Height (cm)	Numerical
What sport or discipline do you compete in?	1, Weightlifting 2, Powerlifting 3, Strongman 4, Bodybuilding 5, Sprinting 6, Hurdles 7, Long jump 8, Triple jump 9, High jump 10, Shot put 11, Javelin 12, Discus 13, CrossFit 14, Rugby Union 15, Rugby League 16, American Football 17, Pole Vault 18, Other
If "other", please specify	Open
How many years have you been training in your sport?	Numerical
What is the highest level you have competed at?	1, Club 2, Regional 3, State 4, National 5, International 6, Other
Load SQUAT: What is the maximum weight you have lifted for a given amount repetitions? (i.e. 100kg for 1RM or 75kg for 3RM etc.) (kg)	
Repetitions?	Numerical
Load BENCH PRESS: What is the maximum weight you have lifted for a given amount of repetitions? (i.e. 100kg for 1RM or 75kg for 3RM etc.) (kg)	Numerical
Repetitions?	Numerical
3. Performance	
Have you ever experienced an unexplained decrease in performance?	1, Yes 2, No (survey termination if "No")
. Training	
How many times have you experienced this?	1, Once 2, Twice 3, Three or more times
Please answer the following questions in reference to your most severe case (if a	

How was your performance affected?	 Decreased strength Decreased running speed Blunted hypertrophy Increased perception of effort while training Decrease in sport performance (e.g. jump height, throwing, sprint) Other
If "other", please specify	Open
How long did the decrease in performance last? (i.e. when did your performance return to normal?)	1, < 1 week 2, 1 week - 1 month 3, 1 - 3 months 4, > 4 months
Leading up to the decline in performance how many times per week were you performing resistance training?	Open
What was the average duration of each resistance training session?	1, < 1 hour 2, 1-2 hours 3, >2 hours
Leading up to the decline in performance were you also performing technical/skill training?	1, Yes 2, No
Leading up to the decline in performance were you also performing metabolic and/or conditioning training?	1, Yes 2, No
Which option best describes the INTENSITY of resistance training you were performing at the time you experienced the decline in performance?	 heavy loads to muscular failure heavy loads without muscular failure light loads to muscular failure light loads without muscular failure
Which option best describes the VOLUME of resistance training you were performing at the time you experienced the decline in performance?	 high repetitions, high sets high repetitions, low sets low repetitions, high sets low repetitions, low sets
How frequently were you training each muscle group?	1, 1 time per week 2, 2 times per week 3, 3 times per week 4, >3 times per week
Leading up to/during this period, were you experiencing any other non-training stress?	 Dieting (calorie restriction) Private life stress Work-related stress Other non-training stressors None of the above Viral infection
Symptoms	7, Mental health condition
Symptoms	Open
Please rate the severity of the symptoms above	Insignificant Extreme
Did you also experience any of these symptoms before you noticed the decline in performance?	Open
Did you experience any other symptoms during this period?	Open
Please describe the other symptoms you experienced	Open
Recovery	
Did you seek help/search for information when this occurred?	1, No 2, Yes – Doctor 3, Yes - Coach 4, Yes - Internet/web-sources 5, Yes – Other
What recovery/training strategies did you use in order to return performance to normal?	1, Decrease training intensity 2, Decrease training frequency

	3, Decrease training volume
	4, Increase calorie intake
	5, Eliminate stressful contextual (non-
	training) factors
	6, Supplementation
	7, Medicine/seek medical help
	8, Other
If "other", please specify	Open
Would you define this period as	1, Overtraining
, I	2, Overreaching
	3, Acute fatigue
	4, Other

to per peries

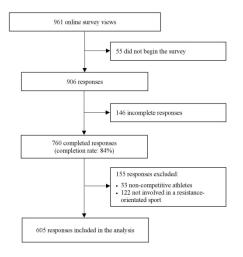


Figure 1. Sample selection.

Figure 1. Sample selection

210x297mm (300 x 300 DPI)

Table 2. Frequency of self-reported unexplained decrease in performance.

Category	Sport/discipline	Total	Decrease in performance	No decrease in performance
RE only	Powerlifting	231	69.3%	30.7%
	Bodybuilding	138	76.0%	24.0%
	Weightlifting	71	76.0%	24.0%
	Strongman	23	47.8%	52.2%
	Total	463	71.3%	28.7%
RE combined	Rugby	54	63.0%	37.0%
	CrossFit	42	81.0%	19.0%
	Sprint	21	66.7%	33.3%
	American Football	10	60.0%	40.0%
	Hurdles	4	50.0%	50.0%
	Javelin	3	66.7%	33.3%
	Long jump	3	100.0%	0.0%
	Shot put	2	100.0%	0.0%
	Discus	1	0.0%	100.0%
	Pole vault	1	100.0%	0.0%
	Triple jump	1	100.0%	0.0%
	Total	142	69.7%	33.3%
Combined Total		605	70.9%	29.1%

RE, resistance exercise.

e periev

Table 3. Descriptive characteristics of 605 respondents.

Characteristic	RE only	RE combined	Total
Characteristic	n (±SD)	n (±SD)	n (±SD)
Male	340	112	452
Female	123	30	153
Age (years)	29.7 (9.05)	28.0 (9.04)	29.27 (9.07)
Weight (kg)	82.37 (18.11)	84.06 (20.1)	83.53 (18.59)
Height (cm)	173.95 (8.79)	178.25 (12.45)	174.96 (9.93)
Training years (years)	4.45 (2.89)	6.54 (3.14)	4.94 (3.08)
Squat 1RM (kg)			
Male	178.62 (45.05)	161.73 (44.29)	174.37 (45.40)
	Range: 50-300	Range: 30-290	Range: 30-300
Female	116.48 (33.25)	99.89 (27.35)	113.54 (32.77)
	Range: 55-215	Range: 60-174	Range: 55-215
Bench press 1RM (kg)			
Male	125.69 (30.97)	115.93 (28.64)	123.28 (30.67)
	Range: 50-265	Range: 20-200	Range: 20-265
Female	69.97 (20.85)	52.15 (13.41)	66.85 (20.86)
	Range: 28-155	Range: 25-85	Range: 25-155
Competition level			
Club	166	33	149
Regional	90	22	112
State	54	12	66
National	141	50	191
International	62	25	87

RE, resistance exercise; 1RM, one repetition maximum.

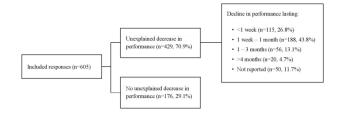


Figure 2. Flow chart of maladaptation to training responses.

Figure 2. Flow chart of maladaptation to training responses.

210x297mm (300 x 300 DPI)

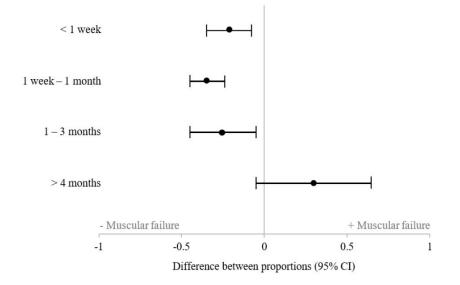


Figure 3. Difference between the proportions of participants training to muscular failure and participants training without muscular failure by the severity of training maladaptation.

Figure 3. Difference between the proportions of participants training to muscular failure and participants training without muscular failure by the severity of training maladaptation

293x217mm (96 x 96 DPI)

Additional stressor		· Y	es' responses N	(%)	
	<1 week	1 week – 1 month	1-3 months	>4 months	Total
Work	53 (48.1)	86 (48.5)	29 (54.7)	9 (45.0)	177 (25.5)
Life	48 (43.6)	76 (42.9)	28 (52.8)	9 (45.0)	161 (23.2)
Dieting	49 (44.5)	78 (44.0)	23 (43.4)	9 (45.0)	159 (22.9)
Other	21 (19.0)	36 (20.3)	9 (16.9)	4 (20.0)	70 (10.1)
Mental health	20 (18.1)	22 (12.4)	15 (28.3)	4 (20.0)	61 (8.8)
Virus	5 (4.5)	4 (2.2)	4 (7.5)	2 (10.0)	15 (2.2)
No additional stressors	20 (18.1)	23 (12.9)	5 (9.4)	4 (20.0)	52 (7.5)

Table 4. Dichotomous frequency of additional stressors in respondents experiencing training maladaptation.

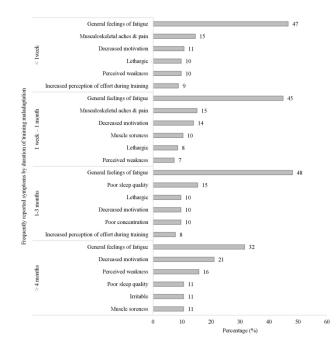




Figure 4. Most frequent self-reported symptoms of training maladaptation

210x297mm (300 x 300 DPI)

Table S1. Checklist for Reporting Results of Internet E-Surveys (CHERRIES) [7].

Item category	Checklist Item	Description
Design	Describe survey design	An open cross-sectional international survey was used to identify the
		prevalence, predicting factors and symptoms of overreaching and
		overtraining amongst competitive athletes in resistance based sports. The
		target population was competitive athletes involved in sports with a
		resistance training component. Eligible sports included powerlifting,
		bodybuilding, weightlifting, CrossFit, strongman, rugby, sprinting,
		hurdles, long/triple/high jump, shot put, javelin, discus and pole vault.
		Subjects must have competed in their respective sports, no restriction was
		placed on the level of competition (i.e. club to international level athletes).
		A voluntary non-randomised convenience sample was recruited. Due to the
		extremely large eligible population, sample randomisation was not
		possible.
Ethics	Ethics approval	Ethics approval was obtained from the Human Research Ethics Committee
		of the University of Technology Sydney (ETH19-3898).
	Informed consent	The survey was voluntary and anonymous. Therefore, consent was deemed
		to be given by beginning the online survey. The banner advertisement
		included information about the length of the survey and the
		voluntary/anonymous nature of the survey. The banner advertisement also
		have an email address that participants were encouraged to contact if they
		required further information regarding the purpose of the study, identity
		and qualifications of investigators etc.
	Data protection	REDCap (Research Electronic Data Capture Software Version 8.11.3 –
	Dum protoculon	University of Technology Sydney), a secure web application was used to
		develop and managing this survey. The survey was anonymous, no
		personal information was linked to the survey results. Data did require de-
		identification as the survey contained no identifiable questions. The dataset
		was kept on password protected computers.
Development and	Devialorment and	The survey was developed by the authors in conjunction with a
-	Development and	
pre-testing	testing	multidisciplinary team of experts in overtraining and resistance training
		providing feedback. In order to establish the content validity and reduce
		response bias the first draft of the survey was piloted with a convenience
		sample of 24 athletes who participate in resistance-based sports. Based on
		the resulting feedback, the survey was modified to improve its content,
		clarity, readability and overall quality. The revised survey was further
		tested on a focus group of 6 people (industry experts and athletes). Based
		on feedback from the focus group the content and format of the survey was
		further refined. Finally, the authors completed a heuristic evaluation to
		establish the usability of the survey interface on various devices (PC,
		Macintosh, iPhone, Android). The final survey consisted of 46 items
		divided between 5 sections: (1) demographic information, (2) strength, (3)
		performance, (4) training practices, (5) symptoms, (6) recovery. The survey

Item category	Checklist Item	Description
		contained both open-ended and closed questions with response scales. The
		survey was translated by native speakers into 4 languages; English, Italian,
		Portuguese and Spanish.
Recruitment	Open vs closed survey	This was an open survey.
process and	Contact mode	Not applicable. Potential participants were not contacted.
description of the	Advertising the survey	Survey recruitment was achieved in multiple ways, predominately through
sample having		banner advertisements, contacting industry experts, sharing via social
access to the		media and posting in online communities. A banner advertisement was
questionnaire		posted with a link to the online survey on Twitter, Instagram and Facebook.
		The ad was reposted by industry contacts approximately 50 times
		collectively across all social media platforms. In order to avoid voluntary
		response bias, terms related to overtraining and overreaching were not used
1		in the survey advertisement. Therefore, reducing the likelihood that the
		sample may over represent individuals who have strong opinions or
		experiences with overtraining.
Survey	Web/E-mail	This was a web-based survey, with respondents gathered through social
administration		media advertisement. Responses were collected through the secure online
		survey platform REDCap and stored on secure local servers. Responses
		included open-ended, multiple choice and response scales.
	Context	The survey advertisement was shared by industry experts (e.g. sports
		science researchers, coaches of eligible sports, athletes involved in eligible
		sports). The survey was also shared among online communities on
		Facebook (e.g. Weightlifting Australia, Bodybuilding forums). Therefore,
		the survey would have likely only captured individuals active on social
		media. However, this would likely not contribute to response bias. Wording
		of the survey advertisement was carefully selected to not include terms
		related to overtraining and overreaching to further reduce the likelihood of
		response bias.
	Mandatory/voluntary	Voluntary.
	Incentives	Respondents were not incentivised for their participation.
	Time/date	Responses were collected over two months from 24 July to 23 August,
		2019.
	Randomisation of items	No randomisation of items was used.
	Adaptive questioning	Adaptive questioning (branched logic) was used throughout the survey to
		reduce the number and complexity of questions. Certain questions were
		only relevant for specific populations (e.g. those who indicated that they
		compete in bodybuilding were further prompted to indicate whether they
		competed in a natural bodybuilding federation or non-natural bodybuilding
		federation). Additionally, a stop action was in place on page three where
		those who indicated that they had never experienced an unexpected decline
		in performance were required to end the survey. Respondents who
		indicated that they had experienced an unexplained decrease in
		performance were required to continue on with the survey.

Item category	Checklist Item	Description
	Number of items	The full survey comprised a total of 46 items, although because of the
		adaptive nature of the survey, not all respondents answered all items.
	Number of screens	The entire survey was distributed over 6 pages.
	Completeness check	A completeness check was completed after responses were submitted. Page
		3 was deemed mandatory "Have you ever experienced an unexplained
		decrease in performance?" Drop off was low at 16%. Most items, except
		demographic questions and those items required for adaptive questioning
		included an 'other' or 'don't know' option.
	Review step	Respondents were able to change their responses on previous screens
		through a 'Back' button whilst they were completing the survey. However,
		respondents were unable to change their responses once submitted. The
		beginning of the survey was preceded by the sentence "Please ensure that
		you have time to complete the entire survey before beginning as you cannot
		save your responses and return at a later time."
Response rates	Unique site visitor	Not applicable. Open survey.
	View rate	961 online survey views
	Participation rate	Not applicable. Open survey.
	Completion rate	Of the 906 respondents who commenced the survey, 760 completed it,
		giving a completion rate of 84%. 155 responses were excluded due to
		eligibility criteria (competitive athletes in resistance-based sports).
Preventing	Cookies used	Not used.
multiple entries	IP check	Not used.
from the same	Log file analysis	Not used.
individual	Registration	Not used.
Analysis	Handling of	Only responses completed up until the third screen where a stop action was
	incomplete	in place were included in the final dataset. Respondents who indicated they
	questionnaires	had experienced an unexplained decrease in performance were prompted
		to continue to answer questions about their experience. Respondents who
		indicated that they had never experienced an unexplained decrease in
		performance were prompted to finish the survey.
	Questionnaires with	No respondents were removed from the data set for atypical completion
	atypical timestamp	times.
	Statistical correction	No methods such as weighting of items or propensity scores were used to
	Statistical concetion	5 5 1 1 5

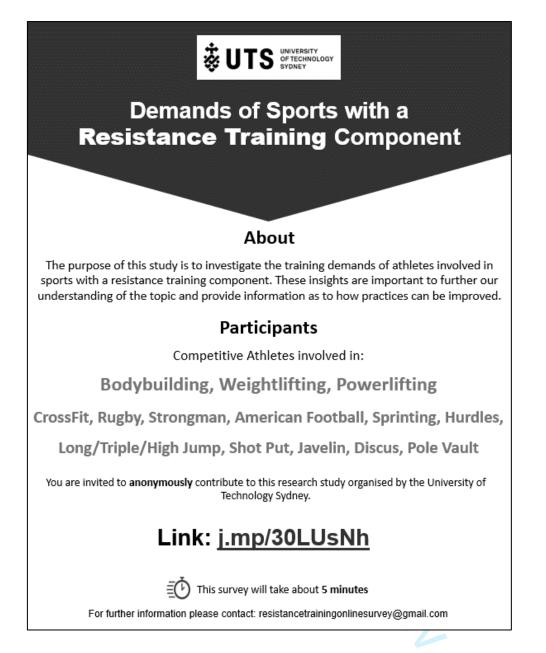


Figure S1. Survey Advertisement.

Table S2. Symptoms.

Duration of training maladaptation	Symptom	Frequency of reporting (n)	Frequency of reporting
<1 week	General feelings of fatigue	48	28.9%
	Musculoskeletal aches and pain	15	9.0%
	Decreased motivation	11	6.6%
	Lethargic	10	6.0%
	Perceived weakness	10	6.0%
	Increased perception of effort during training	9	5.4%
	Muscle soreness	8	4.8%
	Poor sleep quality	6	3.6%
	Depression	5	3.0%
	Stress	5	3.0%
	Emotional instability	5	3.0%
	Irritable	4	2.4%
	Anxiety	3	1.8%
	Decreased appetite	3	1.8%
	Poor concentration	3	1.8%
	Light headedness	3	1.8%
	Flu-like illness	2	1.2%
	Digestive discomfort	2	1.2%
	Injury Excessive perspiration Headaches Inflammation Decreased libido Weight gain Slowed recovery Increased appetite Loss of coordination Decreased hypertrophy	2	1.2%
	Excessive perspiration	2	1.2%
	Headaches	2	1.2%
	Inflammation	2	1.2%
	Decreased libido	1	0.6%
	Weight gain	1	0.6%
	Slowed recovery	1	0.6%
	Increased appetite	1	0.6%
	Loss of coordination	1	0.6%
	Decreased hypertrophy	1	0.6%
	Total	166	100.0%
1 week – 1 month	General feelings of fatigue	74	27.0%
	Musculoskeletal aches and pain	25	9.1%
	Decreased motivation	23	8.4%
	Muscle soreness	17	6.2%
	Lethargic	14	5.1%
	Perceived weakness	12	4.4%
	Emotional instability	11	4.0%
	Poor concentration	9	3.3%
	Poor sleep quality	8	2.9%
	Increased perception of effort during training	8	2.9%
	Irritable	8	2.9%
	Slowed recovery	6	2.2%
	Increased appetite	6	2.2%
	Decreased libido	5	1.8%
	Headaches	5	1.8%
	Light headedness	5	1.8%
	General apathy	5	1.8%

	Anxiety	4	1.5%
	Stress	4	1.5%
	Flu-like illness	4	1.5%
	Depression	3	1.1%
	Decreased appetite	3	1.1%
	Injury	3	1.1%
	Weight loss	3	1.1%
	Increased heart rate	2	0.7%
	Decreased hypertrophy	2	0.7%
	Weight gain	1	0.4%
	Digestive discomfort	1	0.4%
	Amenorrhea	1	0.4%
	Loss of coordination	1	0.4%
	Inflammation	1	0.4%
	Total	274	100.0%
- 3 months	General feelings of fatigue	25	25.5%
- 5 months	Poor sleep quality	8	8.2%
			5.1%
	Lethargic Decreased motivation	5 5	5.1%
	Poor concentration	5	5.1%
	Increased perception of effort during training	4	4.1%
	Decreased libido	4	4.1%
	Muscle soreness	4	4.1%
	Anxiety	3	3.1%
	Musculoskeletal aches and pain	3	3.1%
	Emotional instability	3	3.1%
	Flu-like illness Increased appetite Perceived weakness Injury Loss of coordination Slowed recovery	3	3.1%
	Increased appetite	3	3.1%
	Perceived weakness	3	3.1%
	Injury	3	3.1%
	Loss of coordination	3	3.1%
	Slowed recovery	2	2.0%
	Weight loss	2	2.0%
	Headaches	2	2.0%
	Depression	1	1.0%
	Increased heart rate	1	1.0%
	Decreased appetite	1	1.0%
	Stress	1	1.0%
	Irritable	1	1.0%
	Digestive discomfort	1	1.0%
	Light headedness	1	1.0%
	Decreased hypertrophy	1	1.0%
	Total	98	100.00%
4 months	General feelings of fatigue	6	22.2%
	Decreased motivation	4	14.8%
	Perceived weakness	3	11.1%
	Poor sleep quality	2	7.4%
	Irritable	2	7.4%
	Muscle soreness	2	7.4%
	Lethargic	1	3.7%
	Depression	1	3.7%

International Journal of Sports Physiology and Performance

Total	27	100.00%
Decreased hypertrophy	1	3.7%
Inflammation	1	3.7%
Injury	1	3.7%
Flu-like illness	1	3.7%
Emotional instability	1	3.7%
Anxiety	1	3.7%

for per peries