## Sheffield Hallam University

### **Determinants of Bank Lending in Nigeria**

OYEBOWALE, Adeola <a href="http://orcid.org/0000-0002-0555-8519">http://orcid.org/0000-0002-0555-8519</a>

Available from Sheffield Hallam University Research Archive (SHURA) at:

http://shura.shu.ac.uk/25375/

This document is the author deposited version. You are advised to consult the publisher's version if you wish to cite from it.

#### **Published version**

OYEBOWALE, Adeola (2020). Determinants of Bank Lending in Nigeria. Global Journal of Emerging Market Economies.

#### Copyright and re-use policy

See http://shura.shu.ac.uk/information.html

Article

# Determinants of Bank Lending in Nigeria

Global Journal of Emerging Market Economies I 2(3) 378–398, 2020 © 2020 Emerging Markets Institute, Beijing Normal University

Reprints and permissions: in.sagepub.com/journals-permissions-india DOI: 10.1177/0974910120961573 journals.sagepub.com/home/eme



#### Adeola Y. Oyebowale<sup>1</sup>

#### Abstract

The willingness of commercial banks to provide loans is determined by various factors. In this regard, this paper provides empirical evidence on determinants of bank lending in Nigeria. The parsimonious model of this study investigates the impact of growth in loan-to-deposit ratio, growth in inflation, growth in broad money, and growth in bank capital on growth in bank lending using annual data from 1961 to 2016. This study adopts the autoregressive distributed lag (ARDL) bounds testing approach and Granger causality tests to investigate the relationship and direction of causality among the variables, respectively. The Granger causality tests show that growth in broad money Granger-causes growth in bank lending in Nigeria. Also, this study shows that growth in bank lending Granger-causes growth in loan-to-deposit ratio and growth in inflation in Nigeria. Thus, this paper argues that commercial banks in Nigeria exhibit stern concern for their liquidity and capital adequacy positions while acting as financial intermediaries. Additionally, this paper argues that the Central Bank of Nigeria (CBN) possesses "paper-based" independence.

#### Keywords

Bank lending, broad money, bank capital, moral suasion, Nigeria

#### Introduction

In every economy, the financial sector is designed to drive economic growth. However, causality results on the finance–growth relationship from different countries remain inconclusive, with unresolved arguments. For instance, the existing studies of Odedokun (1996), Mahran (2012), Marashdeh and Al-Malkawi (2014), Kumar (2014), Fethi and Katircioglu (2015), Deyshappriya (2016), Bist (2018), and Taivan (2018), among others, find evidence to support the finance-led growth view or supply-leading hypothesis. On the other hand, studies such as Hassan et al. (2011), Ndlovu (2013), Pan and Mishra

**Corresponding author:** Adeola Y. Oyebowale, Sheffield Business School, Sheffield Hallam University, Howard Street, Sheffield, SI IWB, UK. E-mail: a.oyebowale@shu.ac.uk

<sup>&</sup>lt;sup>1</sup> Sheffield Business School, Sheffield Hallam University, UK.

(2018), and Nasir et al. (2018), among others, support the growth-led finance or demand-leading hypothesis. In a dual-causality context, the studies of Calderon and Liu (2003), Ndako (2010), Ogbonna et al. (2013), Adeyeye et al. (2015), Kyophilavong et al. (2016), Taivan (2018), Abosedra and Sita (2018), and Oyebowale and Karley (2018), among others, find evidence to support the bidirectional or feedback hypothesis. Furthermore, the studies of Akbas (2015), Nyasha and Odhiambo (2015), Adeniyi et al. (2015), and Pradhan (2018), among others, find evidence to support that finance does not impact economic growth, or the neutrality hypothesis. Thus, the significance of the financial sector on economic growth remains a topic for continued research.

Historically, studies on the significance of the financial system in enhancing economic growth have specifically focused on the relevance of banking, including the studies of Bagehot (1873) and Schumpeter (1911). These aforementioned seminal studies emphasize the essential role of the banking system in stimulating economic growth through their special function of discovering and funding productive investments. Conversely, the view of Robinson (1952) accentuates that banks perform a passive role in stimulating economic growth. Lucas (1988) argues that the role of the financial system in the process of economic growth is "badly over-stressed." Nevertheless, the efficiency of the banking system in an economy remains a main determinant of macroeconomic performance and stability (Alexiou et al., 2018; Fu et al., 2018). This assertion is supported by the global economic problems caused by the 2007–2008 financial crisis and other great depressions.

In line with the ongoing discussion, the influence of the banking system in an economy focuses on two main channels: credit allocation (Schumpeter, 1934) and capital accumulation (Hicks, 1969). On credit allocation, the view of Schumpeter (1934) postulates that improved financial intermediation and innovation in an economy drives economic growth, which helps to boost investment and productivity. As regards the capital accumulation role of banking, Hicks (1969) affirms that the financial intermediation function of banks helps to diversify risks and reduces transaction costs in the mobilization of savings. According to Oyebowale and Karley (2018), risk diversification in the financial intermediation process is encouraged for both saving and investing economic units.

Clearly, the credit allocation role of commercial banks from savings-surplus units (SSUs) to savingsdeficit units (SDUs) explains the bank lending channel of monetary policy transmission through supply of bank loan. The transmission mechanisms of monetary policy to the real economy is a key topic that has been brought into focus with the attention of scholars in macroeconomics (Ramey, 1993), as the transmission mechanisms serve as tools for monetary authorities to influence activities in the real economy (Apergis et al., 2015). The literature of Mishkin (1996) provides a comprehensive discussion about the channels through which monetary policy transmits into the real economy. The main channels are the traditional interest rate channel (money channel view) and credit channel (credit channel view).

The money channel view focuses on the influence of interest rates on aggregate demand. According to Nilsen (2002), the money channel view posits that when central banks reduce reserves, banks reduce their demand deposits due to higher costs of funds. Consequently, in situations when prices are sticky, the reduction in real balances of banks increases real interest rates to curtail interest-responsive spending and economic activity (Nilsen, 2002). However, the credit channel view emanates due to problems of information asymmetry in the credit markets through the bank lending channel and the balance sheet channel. The bank lending channel focuses on the supply of loans by banks and the notion that there are no other perfect substitute sources of funds (Mishkin, 1996). On the other hand, the balance sheet channel focuses on how the net worth of business firms creates adverse selection and moral hazard issues in lending to firms (Mishkin, 1996).

#### Literature Review

#### The Bank Lending Channel

Monetary authorities use the interest rate channel and the bank lending channel as a sub-channel of the credit view to implement monetary policies within an economy. For instance, an expansionary monetary policy through the interest channel reduces interest rate in order to lower the cost of capital; this would further lead to an increase in investment, spending and increase in aggregate demand and output, concurrently. On the other hand, an expansionary monetary policy through the bank lending channel increases bank deposits and reserves, causing an increase in the availability of bank loans to boost investment and consumer spending. Going by the main focus of this research, understanding the bank lending channel is significant in designing and implementing a suitable monetary policy framework (Zulkhibri, 2013).

An earlier proponent of the bank lending channel is the seminal work of Bernanke and Blinder (1988), which builds on the studies of Tobin (1969) and Brunner and Meltzer (1972). The money view focuses on the two-asset world of money and bonds, where bank loans are merged with other debt instruments in a bond market as perfect substitutes. In this regard, the study of Bernanke and Blinder (1988) ignores the perfect substitutability assumption of the money view and develops a three-asset view in recognition of bank loans as a separate asset: money, bonds, and intermediated loans. Another proponent of bank lending is the study of Kashyap and Stein (1994), which affirms that in a three-asset world, monetary policy works through the independent impact of intermediated loans' supply and the rate of interest in the bond market. The model of Bernanke and Blinder (1988) highlights that three essential conditions must prevail in order to ensure the existence of a distinct bank lending channel of monetary policy transmission: open-market bonds and intermediated loans must not be perfect substitutes; monetary authorities should be able to influence the supply of intermediated loans by altering the quantity of reserves in the banking system; and there must be imperfect price adjustment that prevents the neutrality of any monetary policy shock.

According to Mishkin (1996), the bank lending channel is based on the special role that banks play within the financial system in solving problems of asymmetric information and other imperfections in credit markets. Often, banks serve as financial intermediaries that provide funds to certain borrowers who do not have access to credit markets. Imperfections are reflected in the size of external finance premium, which is the difference between the costs of the externally generated funds of a firm (through issuing equity or debt) and its internally generated funds (retained earnings). Following the special role of banks in channelling funds for productive use, this denotes that banks provide indirect finance while acting as financial intermediaries between SSUs and SDUs. In line with the ongoing discussion, the study of Grodzicki et al. (2000) postulate that the existence of a bank lending channel is based on two essential assumptions: monetary policy decisions affect the liquidity position of banks and changes in the supply of loan from banks affect borrowers due to limited access to other substitute sources of finance. Thus, the bank lending channel of monetary policy has a greater consequence on smaller firms, which are more dependent on bank loans than larger firms that have direct accessibility to other sources of finance in credit markets (Gertler & Gilchrist, 1994).

Nonetheless, the inaccessibility of substitute sources of finance by smaller firms hampers their investment (Nilsen, 2002), which concurrently affects the aggregate output within an economy. Evidence of this assertion emerges in the studies of Obamuyi (2010) and Luper (2012). The former study reveals that high interest rates and meticulous lending policies have reduced the aggregate performance of small

and medium enterprises (SMEs) in Nigeria. Additionally, the latter study reveals that banking consolidation reforms in Nigeria have reduced the financing of SMEs from 5.78 percent to 0.47 percent, post-consolidation. The bank lending of monetary policy has been the most controversial transmission mechanism of monetary policy.

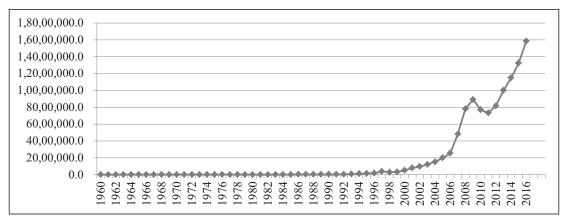
Notably, the study of Romer and Romer (1989) argues that loans do not perform an essential role, since monetary policy contraction has an effect on interest rates through bank deposits, not through loans. In response to this, Kashyap et al. (1993) postulate that during monetary contractions, firms issue commercial papers as an alternative source of finance to counteract drain of deposits. This further implies that firms are using the alternative source of finance due to reduction in loan supply, not due to reduction in loan demand arising from activity slowdown (Nilsen, 2002). Oliner and Rudebusch (1996) argue, in line with Gertler and Gilchrist (1994), that only large firms issue commercial papers. Thus, small and large firms exhibit distinct behaviors during monetary contractions, which renders the bank lending channel less important.

A later study of Kashyap et al. (1996) responds to the assertion of Oliner and Rudebusch (1996) and argues that differences between small and large firms during monetary contractions do not cut against the bank lending view. In this regard, Kashyap et al. (1996) postulate that contraction by monetary authorities reduces supply of loans to small firms, and that in search of alternative sources of finance, small firms broaden their account payables. Concurrently, the demand for account payables of large firms increases, leading them to raise more external finance through issuing commercial papers to meet the demand. Hence, the financial intermediation function of banks would be moderately and imperfectly taken over by large firms through a surge in commercial papers. Despite the significance of the bank lending channel in the channeling of funds for productive use, the view of Romer and Romer (1989) argues that loans do not play an essential role, as monetary policy contraction initially affects interest rates through deposits rather than loans. Following the credit creation theory of banking, this study argues the assertion of Romer and Romer (1989) by stressing the essential role of loans, as banks do not loan existing money but create new money.

#### Trend of Bank Lending in Nigeria

Banking in Nigeria has undergone five different phases: the free banking era (1892–1952), regulation era (1952–1986), deregulation era (1986–2004), consolidation era (2004–2009), and post-consolidation era (from 2009 to date). The most notable phase in the Nigerian banking industry is the consolidation era, which began with an increase in the minimum capital base of banks in Nigeria from N2 billion to N25 billion, to be fulfilled by the end of December 2005. The policy was announced in July 2004 by the Central Bank of Nigeria (CBN) as part of the "13-point Reform Agenda." Over the years, commercial banks in Nigeria have been involved in the bank lending channel through their special role as financial intermediaries between SSUs and SDUs. The aggregate loans and advances data of commercial banks in Nigeria from 1960 to 2016 are illustrated in Figure 1.

As shown in Figure 1, the trend of bank lending in Nigeria remained stable from 1960 to 2000, with a subsequent significant increase. Despite a momentous regulatory increase in the minimum capital base of banks in 2004, bank lending in Nigeria kept increasing until 2008 when a significant decrease occurred, reflecting the effects of the 2007–2008 financial crisis. Prior to the consolidation era, the minimum capital base of banks was N2 billion. Nonetheless, regulatory policy compelled existing banks in Nigeria to maintain a capital base of N25 billion into the financial crisis. This study argues that without such a





proactive capital base requirement, the Nigerian banking industry would have experienced systemic risk during the 2007–2008 financial crisis with a minimum capital requirement of N2 billion. The hit of the financial crisis caused a global credit crunch, and bank lending in Nigeria decreased during 2008–2011. However, bank lending in Nigeria started increasing in 2012, after recovery from the financial crisis, and keeps increasing to date.

#### Review of Empirical Studies

Several studies have examined the determinants of bank lending in different countries. For instance, the study of Gambacorta & Mistrulli (2004) investigates the influence of bank capital on the lending behavior of Italian banks. The study reveals that bank capital matters in the transmission of various shocks to bank lending. Olokoyo (2011) investigates the determinants of bank lending behavior of commercial banks in Nigeria for the period 1980–2005 using volume of deposits, cash reserve requirements, interest rate, liquidity ratio, investment portfolio, exchange rate, and GDP at market price as explanatory variables of aggregate lending of commercial banks. The study reveals that volume of deposits, GDP at market price, foreign exchange, and investment portfolio have statistically significant impact on aggregate loans and advances of commercial banks in Nigeria.

The study of Ogunyomi (2011) examines the influence of broad money supply, minimum rediscount rate, liquidity ratio, exchange rate, and political stability on bank lending in Nigeria for the period 1975–2009. It reveals that only broad money supply shows positive statistical significance in influencing commercial bank lending in Nigeria, whereas the other regressors do not influence bank lending. The study of Olusanya et al. (2012) examines the influence of foreign exchange, interest rate, cash reserve ratio, investment portfolio, GDP at market price, liquidity ratio, and volume of deposits on loans and advances of commercial banks in Nigeria for the period 1975–2010. It reveals that interest rate and investment are not statistically significant on loans and advances, whereas the other regressors in the model are statistically significant.

The study of Ajayi and Atanda (2012) investigates the influence of liquidity ratio, inflation, exchange rate, minimum policy rate, and cash reserve ratio on loans and advances of commercial banks in Nigeria for the period 1980–2008. It reveals that exchange rate and cash reserve ratio are statistically significant on loan and advances of commercial banks, whereas the other regressors are not statistically significant. Also, the study finds no long-run relationship between the independent and dependent variables in the model. Thus, the study argues that monetary policy tools in Nigeria are not credit stimulants in the long run. Jegede (2014) investigates the effect of monetary policy on the lending of commercial banks in Nigeria for the period 1988–2008 using interest rate, exchange rate, money supply, and liquidity ratio as explanatory variables of aggregate loans and advances. The findings of the study reveal that money supply and liquidity ratio show a negative influence on bank lending in Nigeria, whereas interest rate and exchange rate show a positive influence.

In the Ethiopian context, the study of Malede (2014), using ordinary least squares (OLS), reveals that bank size, credit risk, liquidity ratio, and GDP determine commercial bank lending in Ethiopia, whereas deposit, investment, interest rate, and cash reserve ratio are not statistically significant, for the period 2005–2011. The research of Uyagu and Osuagwu (2015) examines the influence of interest rate, liquidity ratio, inflation, cash reserve ratio, and loan-to-deposit ratio on loans and advances of commercial banks in Nigeria for the period 1994–2013. The findings of the study show that interest rate has a negative effect on loans and advances; however, it is not statistically significant. The other regressors are shown to have a negative and statistically significant effect on loans and advances. The study of Pham (2015) investigates determinants of bank credit in 146 different countries for the period 1990–2013 using generalized method of moments (GMM). It reveals that bank credit is enhanced by domestic liquidity and high level of interest rate. Also, the study reveals that credit supply is negatively related to exchange rate, capital requirements ratio, non-performing loans, bank concentration, and the KAOPEN index. Additionally, it provides evidence of country-specific influence of economic growth on bank lending.

In the Nepalese context, the study of Bhattarai (2016) investigates determinants of lending behavior among commercial banks in Nepal for the period 2007–2014 using a model that regresses cash reserve ratio, investment portfolio, deposit-to-capital ratio, bank size, and liquidity on loans and advances. The study reveals that bank lending in Nepal is determined by investment portfolio, bank size, liquidity, and cash reserve ratio. The study of Olaoluwa and Shomade (2017) examines the impact of monetary policies on bank lending behavior in Nigeria for the period 1980–2014 using volume of deposits, foreign exchange, reserve requirement, interest rate, and GDP as regressors on loans and advances. It reveals that exchange rate, interest rate, volume of deposits, and reserve requirements have statistically significant impact on the bank lending behavior of commercial banks in Nigeria. In addition to the ongoing debate, the study of Kim and Sohn (2017), which investigates insured US commercial banks, reveals that bank capital exerts a significant positive effect on bank lending after sufficient liquid assets are retained by large banks.

However, few studies focus on bank capital in Nigeria. For instance, the study of Matousek and Solomon (2018) investigates the bank lending channel in Nigeria for the period 2002–2008 (period of consolidation) using disaggregated data from 23 banks in Nigeria. It reveals that bank size, liquidity, and capitalization were significant determinants of loan supply during this period. Furthermore, the study of Ebire and Ogunyinka (2018) examine determinants of demand and supply of bank loans in Nigeria for the period 2002 Q1–2017 Q1. On the demand side, the study shows that real GDP and lending rate have a negative relationship with bank loans. However, inflation has a positive relationship with bank loans. On the supply side, bank capital has a positive but statistically insignificant relationship with bank loans, inflation has a statistically insignificant relationship with bank loans, with bank loans, and lending rate has a significant negative relationship with bank loans, and lending rate has a significant negative relationship with bank loans.

#### Methodology

#### Data and Model Specification

As seen from the review of empirical studies, various determinants of bank lending have been examined using different models. However, the contribution of this study is based on the argument of Gambacorta and Mistrulli (2004) that bank capital has not been fully considered in the context of the bank lending channel. In this regard, this study extends the studies of Gambacorta and Mistrulli (2004) and Kim and Sohn (2017), which examine bank capital in the context of the bank lending channel. In Nigeria, only a few studies, such as Matousek and Solomon (2018) and Ebire and Ogunyinka (2018), have examined bank capital as a determinant of bank lending, despite the huge attention on bank capital by the CBN since the consolidation era. It is against this backdrop that this study seeks to empirically contribute to the few existing studies on bank capital in Nigeria. Also, following the bank lending channel, as earlier discussed, this study considers broad money as a monetary policy tool, loan-to-deposit as a liquidity measure determined through bank regulation, and inflation measured by consumer price index as a macroeconomic indicator of general price level. Hence, the model for this study takes the form:

$$gloa_{\downarrow} = f(gltd_{\downarrow}, ginf_{\downarrow}, gbrm_{\downarrow}, gbc_{\downarrow})$$
(1).

Converting Equation (1) into an econometric model, we obtain Equation (2) as:

$$gloa_{t} = a_{0} + a_{1}gltd_{t} + a_{2}ginf_{t} + a_{3}gbrm_{t} + a_{4}gbc_{t} + \mu_{t}$$
 (2),

where gloa is growth in aggregate loans and advances of commercial banks in Nigeria, gltd is growth in loan-to-deposit ratio, ginf is growth in inflation, gbrm is growth in broad money, gbc is growth in bank capital,  $a_0$  is the intercept,  $a_1, ..., a_4$  are coefficients of the explanatory variables, *t* is the time period, and  $\mu$  is the error term. The annual data for loa, ltd, and bc were collected from CBN statistical bulletins 2011 and 2016, and annual data for inf and brm were collected from the World Bank database. The initial annual data collected cover the period 1960–2016. However, the data were further computed to growth forms to derive annual growth data for 1961–2016, in order to capture how growth in bank lending is influenced by the regressors. The growth forms were computed by the researcher using the formula:  $[(Y_t - Y_{t-1})/Y_{t-1}]$ .

#### **Results and Discussion**

#### **Descriptive Statistics**

The descriptive statistics for the variables under investigation are shown in Table 1. The statistics show 56 observations for the longitudinal time span 1961–2016. Additionally, the statistics show the mean and standard deviation of the variables over the period under investigation. The mean values illustrate dawdling average growth rates of the variables that are less than 1 percent. Furthermore, the minimum values show that negative growth rates have been recorded for the variables from 1961 to 2016. On the other hand, the maximum values for gloa, gltd, gbrm and gbc illustrate a slow growth in the variables over the period under investigation, with maximum growth rates of 1.27 percent, 0.805 percent, 0.89

percent, and 2.4 percent, respectively. However, ginf shows a maximum growth rate of 22.16 percent, which indicates a period of lofty growth rate in inflation.

#### Unit Root Tests

The empirical estimation in this study commences with unit root tests to examine whether the series are stationary or nonstationary, which is essential in order to prevent spurious regression results. This study adopts the augmented Dickey–Fuller (ADF) (Dickey & Fuller, 1979; Said & Dickey, 1984) and Phillips–Perron (PP) unit root tests (Phillips, 1987; Phillips & Perron, 1988). ADF unit root test is a parametric approach that solves serial correlation and heteroskedasticity in an error term, while PP unit root test is a nonparametric approach that corrects serial correlation and heteroskedasticity by directly modifying the test statistics. The unit root test results are shown in Table 2.

The unit root test results in Table 2 are based on testing the null hypothesis that a variable is nonstationary or has a unit root. The ADF and PP test results show that the variables under investigation are I(0), or purely integrated of order zero, as the test statistics are statistically significant at the 1 percent level. Hence, the null hypothesis is rejected, which implies that the variables are stationary. Consequently, a cointegration test is further considered to examine long-run relationship or cointegration among the variables.

Variable	Observations	Mean	Standard Deviation	Minimum	Maximum
gloa	56	0.263119	0.2797177	0.2921926	1.275479
gltd	56	0.0244646	0.2289661	0.5992024	0.8059701
ginf	56	0.702275	3.100117	1.510436	22.16667
gbrm	56	0.2358559	0.1933712	0.1265871	0.8919787
gbc	56	0.2487749	0.3827979	0.3702444	2.442009

#### Table I. Descriptive Statistics

Source: The author.

#### Table 2. Unit Root Test Results

	ADF	Test	PP 1	_	
Variable	Intercept	With Trend	Intercept	With Trend	Decision
gloa	6.640 ( 2.926)*	6.591 ( 3.495)*	6.640 ( 2.926)*	6.591 ( 3.495)*	I(0)
gltd	8.504 ( 2.926)*	8.424 ( 3.495)*	8.504 ( 2.926)*	8.424 ( 3.495)*	I(0)
ginf	7.161 ( 2.926)*	7.406 ( 3.495)*	7.161 ( 2.926)*	7.406 ( 3.495)*	I(0)
gbrm	4.475 ( 2.926)*	4.417 ( 3.495)*	4.475 ( 2.926)*	4.417 ( 3.495)*	I(0)
gbc	10.291 ( 2.926)*	10.014 ( 3.495)*	10.291 ( 2.926)*	10.014 ( 3.495)*	I(0)

Source: The author.

Note 5% critical values in parentheses.

\*, \*\*, and \*\*\* Denote statistical significance at 1%, 5%, and 10% levels, respectively.

#### The Bounds-testing Approach

Drawing on the seminal contribution of Pesaran et al. (2001), this study adopts the bounds-testing approach to examine the existence of long-run relationships between the variables under investigation. This approach is applicable if the regressors are purely I(0) or I(1), or a mix of I(0) and I(1), but not I(2). In this regard, a bounds-testing approach tests the F-statistic based on the critical value bounds of I(0) and I(1). For this study with I(0) variables, the bounds testing approach examines long-run relationship, rather than cointegration which is applicable to I(1) variables. In this regard, the autoregressive distributed lag (ARDL) equation for the model in Equation (2) is specified thus:

$$\Delta gloa_{t} = \alpha_{0} + \sum_{i=1}^{p} \alpha_{1i} \Delta gloa_{t-i} + \sum_{i=0}^{q} \alpha_{2i} \Delta gltd_{t-i} + \sum_{i=0}^{r} \alpha_{3i} \Delta ginf_{t-i} + \sum_{i=0}^{s} \alpha_{4i} \Delta gbrm_{t-i} + \sum_{i=0}^{s} \alpha_{4i} \Delta gbrm_{t-i} + \sum_{i=0}^{q} \alpha_{5i} \Delta gbc_{t-i} + \mathcal{O}_{1}gloa_{t-1} + \mathcal{O}_{2}gltd_{t-1} + \mathcal{O}_{3}ginf_{t-1} + \mathcal{O}_{4}gbrm_{t-1} + \mathcal{O}_{5}gbc_{t-1} + e_{t}$$
(3)

where gloa, gltd, ginf, gbrm, and gbc remain as earlier defined;  $\Delta$  is the first difference operator;  $a_{1i}$  $-a_{5i}$  are short-run coefficients;  $\emptyset_{1i} - \emptyset_{5i}$  are long-run coefficients;  $\lambda$  is the speed of adjustment;  $e_i$  is the error term; p, q, r, s and u are number of lags. The appropriate lag length is determined using the Akaike information criterion (AIC). The lag length for gloa, gltd, and gbrm is 3, while the lag length for ginf and gbc is 0. The hypotheses to test long-run relationship among the variables are stated thus:

$$\begin{split} &H_0: \mathcal{O}_1 = \mathcal{O}_2 = \mathcal{O}_3 = \mathcal{O}_4 = \mathcal{O}_5 = 0 \text{ (null: no long-run relationship)} \\ &H_1: \mathcal{O}_1 \neq \mathcal{O}_2 \neq \mathcal{O}_3 \neq \mathcal{O}_4 \neq \mathcal{O}_5 \neq 0 \text{ (alternative: long-run relationship exists)} \end{split}$$

According to the bounds-testing approach of Pesaran et al. (2001), if the F-statistic is less than the critical value for I(0) regressors, then the null hypothesis cannot be rejected, which implies that there is no cointegration or levels relationship. However, if the F-statistic exceeds the critical values for I(1) regressors, then the null hypothesis can be rejected, which implies the existence of cointegration or levels relationship. The bounds-testing procedure results for the model under investigation are shown in Table 3 for the critical value bounds of I(0) and I(1).

As the variables under investigation are I(0), this study focuses on the I(0) critical value bounds estimates in Table 3. The results show that the value of *F*-statistic exceeds the critical value for I(0)regressors. Thus, the null hypothesis of no long-run relationship is rejected, which implies the existence of long-run relationship among the variables. Based on the bounds-testing results, this study specifies an error correction model (ECM) version of Equation (3), in order to examine short-run and long-run coefficients, as shown in Equation (4):

Model	F-statistic		Critica	l Valuesª		Decision
gloa, = f (gltd, ginf, gbrm, gbc)	13.183	10%	5%	2.5%	1%	Long-run
		<i>l</i> (0) 2.45	2.86	3.25	3.74	relationship
		<i>l</i> (1) 3.52	4.01	4.49	5.06	exists

Table 3. Bounds-testing Results

Source: The Author

Notes: "Critical values of Narayan (2005)-For/(0): 4.176 (1%), 3.062 (5%) and 2.568 (10%). For/(1): 5.676 (1%), 4.314 (5%) and 3.712 (10%).

$$\Delta gloa_{t} = \alpha_{0} + \sum_{i=1}^{p} \alpha_{1i} \Delta gloa_{t-i} + \sum_{i=0}^{q} \alpha_{2i} \Delta gltd_{t-i} + \sum_{i=0}^{r} \alpha_{3i} \Delta ginf_{t-i} + \sum_{i=0}^{s} \alpha_{4i} \Delta gbrm_{t-i}$$
$$+ \sum_{i=0}^{u} \alpha_{5i} \Delta gbc_{t-i} + \lambda ECT_{t-1} + e_{t}$$
(4),

where  $\lambda$  is the parameter for speed of adjustment, which measures the convergence of the variables towards equilibrium, and ECT<sub>*i*-1</sub> is the lagged error correction term.

#### ARDL-ECM Estimates

Table 4 shows the long-run and short-run coefficients for the model. For short-run relationship, coefficients for gltd and gbrm are shown as ginf and gbc show a lag length of zero (0) using AIC lag selection. The short-run relationship results show that gltd has a significant negative relationship with gloa. Thus, a 1 percent increase in gltd would decrease gloa by 0.88 percent in Nigeria. Also, gbrm has a significant negative relationship with gloa. In this regard, a 1 percent increase in gbrm would decrease gloa by 1.22 percent in Nigeria.

Regarding long-run relationships, there is a significant positive relationship between gltd, gbrm, and gbc and gloa. Hence, a 1 percent increase in gltd, gbrm, and gbc would increase gloa by 0.56 percent, 0.93 percent, and 0.23 percent, respectively, in Nigeria. The results of this study contradict those of the study of Uyagu and Osuagwu (2015), which finds a negative, statistically significant relationship between loan-to-deposit ratio and bank lending in Nigeria. For broad money, this study supports the findings of Ogunyomi's (2011) study and contradicts those of Jegede's (2014) study, which finds a negative relationship between broad money and bank lending in Nigeria in the long-run. However, ginf shows a significant negative relationship with gloa. Thus, a 1 percent increase in ginf would reduce gloa by 0.03 percent in Nigeria. This outcome is contrary to the results of Ajayi and Atanda (2012) and Ebire and Ogunyinka (2018), which show that inflation has a positive, but statistically insignificant, influence on bank lending in Nigeria.

From Table 4, the coefficient of the error correction term, or speed of adjustment towards equilibrium, is -0.64131 at 1 percent level of significance. This denotes that any disequilibrium among the variables in the previous year would converge in long-run equilibrium at the speed of 64.1 percent in the current year. Additionally, the *R*-squared results show that gltd, ginf, gbrm, and gbc jointly account for 61.30 percent variation in gloa. Hence, other possible regressors not included in the model of this study account for 38.70 percent variation in gloa.

D.gloa	ADJ		Long-run Coefficient		Short-run Coefficient
gloa	0.64 3 *	gltd	0.56*	gltd	0.88*
LI.		ginf	0.03*	gbrm	1.22*
cons	0.006451	gbrm	0.93*		
 R-squared	0.6130*	gbc	0.23*		

Table 4. Long-run and Short-run Coefficients

Source: The author.

Note: \*, \*\*, and \*\*\* Denote statistical significance at 1%, 5%, and 10% levels, respectively.

#### Causality Tests

In addition to the ARDL estimates shown in Table 4, this study further conducts Granger causality tests to address the common phrase in statistics that "correlation does not imply causation." Consequently, testing for causality among determinants of bank lending in Nigeria is another contribution of this study to existing studies such as Olokoyo (2011), Ogunyomi (2011), Olusanya et al. (2012), Ajayi and Atanda (2012), Jegede (2014), Uyagu and Osuagwu (2015), Olaoluwa and Shomade (2017), Matousek and Solomon (2018), and Ebire and Ogunyinka (2018). As the variables in the model of this study are stationary, or I(0), the use of the vector error correction model (VECM) Granger causality framework is not suitable in this case. The framework is appropriate to examine short-run and long-run causality among non-stationary time series, or I(1). Thus, this study adopts the Wald test to examine the direction of causality among the variables under investigation, as shown in Table 5.

The Granger causality test results in Table 5 indicate a unidirectional causality running from gbrm to gloa at the 1 percent statistical significance level, while there is no causality running from other explanatory variables (gltd, ginf, and gbc) to gloa. The evidence of causality from gbrm to gloa implies effective use of money supply as a tool of expansionary monetary policy in Nigeria. This posits that as the CBN increases money supply in the economy, this causes aggregate loans and advances of commercial banks in Nigeria to increase, resulting from a reduction in interest rates. The relevance of broad money as a monetary policy tool in Nigeria supports the findings of Oyebowale and Karley (2018).

Additionally, the causality tests show that growth in loan-to-deposit ratio, growth in inflation, and growth in bank capital do not Granger-cause growth in bank lending. As regards loan-to-deposit ratio, which compares total loans and total deposits, the causality evidence indicates that growth in loan-to-deposit ratio resulting from decrease in deposits will not cause an increase in loans and advances. Hence, the nonexistence of causality from growth in loan-to-deposit to growth in bank lending further implies that commercial banks in Nigeria demonstrate enormous concern about their liquidity positions. Consequently, this study argues that Nigerian commercial banks respond to increasing loan-to-deposit ratio by reducing loans and advances to borrowers.

Direction of Causality	Chi Square (Probability)	Remark
gltd→gloa	0.00607 (0.938)	No causality
ginf→gloa	0.06556 (0.798)	No causality
gbrm→gloa	15.94 (0.000)*	gbrm Granger-causes gloa
gbc→gloa	0.06849 (0.794)	No causality
gloa→gltd	3.6999 (0.054)***	gloa Granger-causes gltd
gloa→ginf	5.6859 (0.017)**	gloa Granger-causes ginf
gloa→gbrm	1.9626 (0.161)	No causality
gloa→gbc	0.00342 (0.953)	No causality

 Table 5. Granger Causality Test Results

Source: The author.

Note: \*, \*\*, and \*\*\* Denote statistical significance at 1%, 5%, and 10% levels, respectively.

Regarding inflation, monetary authorities implement contractionary monetary policy measures to tackle this economic problem by increasing interest rates in order to reduce spending and investment. Subsequently, an increase in interest rates implies higher costs of borrowing, which would concurrently reduce bank lending, as borrowing becomes less attractive to borrowers. Thus, the causality evidence of this study depicts the transmission mechanism from inflation to bank lending. Additionally, this study reveals that growth in bank capital does not Granger-cause growth in bank lending in Nigeria. Consequently, this study argues that commercial banks in Nigeria acquire more capital in adherence to regulatory requirements rather than to boost lending.

A significant regulatory policy in Nigeria occurred in 2004 which marked the commencement of the consolidation banking era. During this period, the minimum capital base of banks in Nigeria was increased to N25 billion from N2 billion, as announced on July 4, 2004, effective from December 31, 2005. In the quest to comply with this new regulatory policy, the 89 banks operating in Nigeria prior to the policy were reduced to 25 through regulatory mergers and acquisitions at the start of 2006 (Sanusi, 2010). However, the number of banks in Nigeria was later reduced to 24 through a market-induced merger and acquisition (Sanusi, 2010). In this regard, the new causality evidence provided in this article opposes the research findings of Matousek and Solomon (2018) and Ebire and Ogunyinka (2018).

The Granger causality test results in Table 5 also show that gloa Granger-causes gltd and ginf at the 10 percent and 5 percent statistical significance levels, respectively, while there is no causality running from gloa to gbrm and gbc. Considering loan-to-deposit ratio, the direction of causality implies that as bank lending increases due to an increase in bank deposits, it would cause the loan-to-deposit ratio to increase. However, banks are exposed to liquidity risk in such a situation, as it implies that banks are lending too much of their deposits. Regarding inflation, the causality evidence supports the theoretical view that as lending increases, spending and investment increase, which would synchronously increase inflationary pressures. Along this line of reasoning, this study argues that growth in bank lending triggers inflation growth in Nigeria. Also, the nonexistence of causality from growth in bank lending to growth in money supply supports the contractionary monetary policy stance. Additionally, the nonexistence of causality from growth in bank lending to growth in bank capital indicates that bank capital is strictly a regulatory requirement which is not driven by bank lending in Nigeria.

#### Impulse Response Functions and Forecast Error Variance Decomposition

The general limitation of the Granger causality test is that it does not capture the strength of causal relationship among variables beyond the selected time period. Drawing on this assertion, this study applies an innovative accounting approach using impulse response function (IRF) and forecast error variance decomposition (FEVD) to address the limitation of the Granger causality test. IRF shows the effect of orthogonalized shocks on the alteration path of variables, while FEVD shows the proportional contribution in one variable resulting from innovative shocks in other variables.

Table 6 indicates the IRF and FEVD results, and the IRF graphs are displayed in Figure 2. The IRF in Figure 2 shows that an orthogonalized shock in gltd causes a positive effect on gloa in period 1. This further shows a negative effect from period 2 to period 5; a positive effect is observed again, from period 6 to period 8, and a negative effect afterwards, from period 9. For ginf, an orthogonalized shock causes an initial positive effect on gloa in period 1. This further shows a negative effect on gloa in period 1. This further shows a negative effect in period 2, positive effect from period 3 to period 6, a negative effect in period 7, and a positive effect afterwards, from period 8. An orthogonalized shock in gbrm causes a positive effect on gloa during periods 1–3; a negative effect is observed only in period 4, with a positive effect afterwards, from period 5. For gbc,

Step	(l) IRF	(I) FEVD	(2) IRF	(2) FEVD	(3) IRF	(3) FEVD	(4) IRF	(4) FEVD	(5) IRF	(5) FEVD
0	0.28423	0	0	0	0	0	0	0	0	0
_	0.077425	_	0.014085	0	0.082485	0	0.111445	0	0.091322	0
2	0.081336	0.757629	0.00864	0.001732	0.067201	0.059399	0.10574	0.108431	0.063602	0.072809
m	0.114864	0.662504	0.016287	0.001937	0.018497	0.080296	0.094915	0.167411	0.01979	0.087852
4	0.1364	0.649241	0.093136	0.003279	0.00576	0.071032	0.061275	0.198626	0.033559	0.077822
5	0.115226	0.637548	0.006343	0.046915	0.026934	0.059556	0.061648	0.185183	0.095837	0.070799
6	0.08191	0.619846	0.020431	0.041419	0.019487	0.055598	0.046495	0.17979	0.023413	0.103347
7	0.094959	0.621458	0.011845	0.041394	0.026181	0.054792	0.075966	0.181182	0.015978	0.101174
8	0.102544	0.618072	0.001121	0.039324	0.003063	0.054054	0.040414	0.192789	0.050579	0.095762
6	0.132574	0.623442	0.016288	0.037138	0.014786	0.051078	0.060872	0.188231	0.028626	0.10011
01	0.142342	0.635631	0.069358	0.035138	0.001834	0.047818	0.030251	0.186328	0.063868	0.095084
Source: The author.	ie author.									
Nate. (1)	Note: (1) Immiles = $a_{100}$ and recurres = $a_{100}$ . (3) immiles = $a_{100}$ . (3) immiles = $a_{100}$ . (3) immiles = $a_{100}$ .	and recoord	$i = \alpha \log(O)$	mm = $mm$	and recover	$a = \alpha \log(3)$	immilee = ain	f and reconn	$c = \alpha \log(H)$	= estrumi

**Note:** (1) Impulse = gloa, and response = gloa; (2) impulse = gltd, and response = gloa; (3) impulse = ginf, and response = gloa; (4) impulse = gbrm, and response = gloa; and (5) impulse = gbra.

Table 6. IRF and FEVD Results

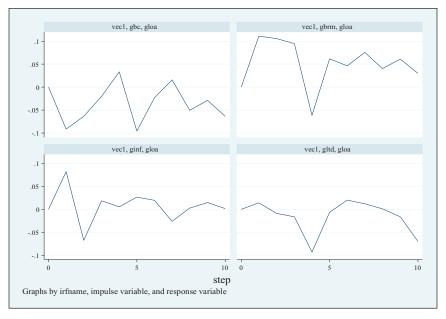


Figure 2. IRF Graphs Source: The author.

an orthogonalized shock causes an initial negative effect on gloa during periods 1–3, a positive effect in period 4, a negative effect in period 5 and 6, a positive effect in period 7, and a negative effect afterwards, from period 8.

The FEVD results in Table 6 show that in period 1, 100 percent forecast error variance in gloa is explained by innovative shocks in itself. In this regard, the contribution of other variables on gloa in the short-run is strongly exogenous. Nonetheless, the contribution of the regressors is observed in period 10, which reduces the contribution of gloa to itself from 100 percent in period 1 to 63.56 percent in period 10. Hence, innovative shocks in gltd, ginf, gbrm, and gbc show contributions of 3.51 percent, 4.78 percent, 18.63 percent, and 9.51 percent, respectively, to gloa. This implies that gbrm makes the highest contribution to gloa, followed by gbc, ginf, and gltd, respectively.

#### Diagnostic and Model Stability Tests

Further to the empirical evidence provided in this study, diagnostic and model stability tests were conducted to examine the reliability of the results and fitness of the model, as shown in Table 7. The Durbin–Watson test *p*-value of 1.802 indicates non-autocorrelation, as the value is close to 2. The Breusch–Godfrey test supports the Durbin–Watson test with a *p*-value of 0.334 which is not statistically significant. Hence, the null hypothesis of "no serial correlation" cannot be rejected, which implies that there is no serial correlation in the residuals of the model. White's test is employed to investigate the null hypothesis of homoskedasticity in the model, which shows a *p*-value of 0.435, as shown in Table 7. The null hypothesis cannot be rejected, as the *p*-value is not statistically significant. Thus, the residuals of the model are homoskedastic, or there is no heteroskedasticity.

<b>.</b>		
Diagnostic Test	p-Value	Conclusion
Durbin–Watson	1.802	No autocorrelation
Breusch–Godfrey	0.334	No autocorrelation
White's test	0.435	No heteroskedasticity
Ramsey RESET	0.381	No omitted variables
Jarque–Bera	0.472	Normality of residuals

 Table 7. Diagnostic Test Results

Source: The author.

Additionally, in this study, Ramsey regression equation specification error test (RESET) is conducted to examine model misspecification for the null hypothesis of "no omitted variables." The p-value of 0.381, as shown in Table 7, is not statistically significant. Hence, the null hypothesis cannot be rejected, which implies that there are no omitted variables or misspecification in the model. Furthermore, the Jarque–Bera test is conducted to examine the null hypothesis that the residuals are normally distributed. The test shows a *p*-value of 0.472, which indicates that the null hypothesis cannot be rejected. Thus, the residuals in the model under investigation are normally distributed. Overall, the diagnostic test results denote that the empirical results of this study are robust and reliable for prediction.

In addition to the diagnostic tests, this study checks the stability of the model under investigation using the cumulative sum of recursive residuals (CUSUM) and cumulative sum of squares of recursive residuals (CUSUMQ) tests developed by Brown et al. (1975), as shown in Figures 3 and 4. The plots of CUSUM and CUSUMQ statistics indicate that the residuals are within the critical boundaries at the 5 percent significance level (represented by the straight lines), thus implying that all coefficients in the ECM are stable over the period under investigation.

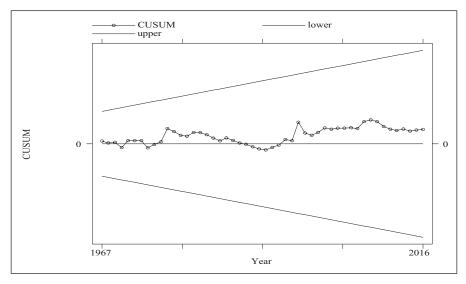


Figure 3. Cumulative Sum of Recursive Residuals (CUSUM) Plot Source: The author.

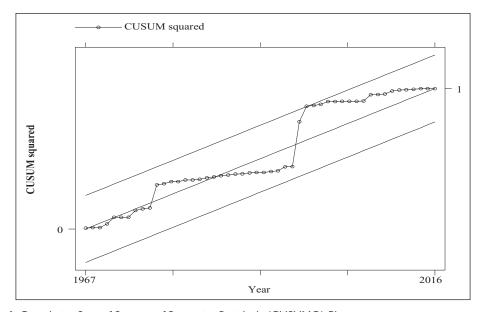


Figure 4. Cumulative Sum of Squares of Recursive Residuals (CUSUMQ) Plot Source: The author.

#### **Conclusion and Policy Recommendations**

This paper makes a twofold contribution to knowledge. First, this study builds on the studies of Gambacorta and Mistrulli (2004) and Kim and Sohn (2017) by providing further empirical evidence regarding bank capital as a determinant of bank lending. Additionally, it makes an empirical contribution to add to the studies of Matousek and Solomon (2018) and Ebire and Ogunyinka (2018) in Nigeria. Second, existing studies on determinants of the bank lending channel in Nigeria, such as Olokoyo (2011), Ogunyomi (2011), Olusanya et al. (2012), Ajayi and Atanda (2012), Jegede (2014), Uyagu and Osuagwu (2015), Olaoluwa and Shomade (2017), Matousek and Solomon (2018), and Ebire and Ogunyinka (2018), focus on the relationship without providing causality evidence. Against this backdrop, this study provides Granger causality evidence of the relationship between the regressors and bank lending in Nigeria.

By and large, the empirical findings of this study reveal that growth in loan-to-deposit ratio, growth in inflation, and growth in broad money are determinants of bank lending in Nigeria. However, growth in bank capital is not a determinant of bank lending in Nigeria despite its 9.51 percent contribution to bank lending. As such, this paper argues that commercial banks in Nigeria show stern concern for their liquidity and capital adequacy positions while acting as financial intermediaries. Particularly, during the consolidation era which led to a series of mergers and acquisitions among banks in Nigeria. To date, Nigerian banks still struggle to maintain a buffer beyond the regulatory capital requirements in order to prevent distortion in banking activities.

On September 21, 2018, the license of Skye Bank was revoked, as the bank required urgent recapitalization based on the outcome of the CBN's examinations and forensic audit. Thus, the CBN, in consultation with the Nigeria Deposit Insurance Corporation (NDIC), established a bridge bank, Polaris Bank, to take over the activities of Skye Bank effective from September 24, 2018. The first intervention in this strategy was the injection of N786 billion into Polaris Bank by the Asset Management Company of Nigeria (AMCON). Thus, this study recommends the adoption of the moral suasion instrument by the CBN in order to encourage bank lending. According to Breton and Wintrobe (1978), moral suasion serves as an instrument of direct communication between central banks and commercial banks. Hence, it can be used to reveal some constraints facing the central bank, perspectives that the central bank holds about the economy, suitability of monetary policy, and causes of economic problems to commercial banks (Breton & Wintrobe, 1978). Consequently, the adoption of moral suasion will help the CBN communicate such constraints to commercial banks in order to persuade banks to increase lending reasonably without exposure to liquidity risk and erosion of capital.

However, the instrument independence of CBN has been deterred by existing conflicts between monetary and fiscal policies in Nigeria (Ogbole et al., 2011). In this regard, this study recommends the segregation of monetary and fiscal policy measures in Nigeria, which is determined by the degree of central bank independence. In 2007, the CBN Act was passed into law in Nigeria by the National Assembly and assented by the president. The provisions of CBN Act 2007 focus on strengthening the previous CBN amendment, Decree No. 37 of 1998, and the Banks and Other Financial Institutions Act (BOFIA) amendment, Decree No. 38 of 1998. However, this study argues that the provisions of CBN Act 2007 are conflicting. For instance, section 1(3) of CBN Act 2007 states that the CBN shall enjoy operational autonomy. Thus, the CBN should possess the authority to run its own operations without extreme involvement of the government, such as appointing staff and setting budgets (CBN, 2012). Consequently, CBN (2012) further accentuates that operational independence should help facilitate goal and instrument independence. In the same Act, sections 8, 10, and 11 state that the appointment of the Governor, the Deputy Governor, and Non-executive Directors shall be decided by the President subject to the Senate's confirmation. Also, the removal of the governor is subject to confirmation by the Senate. Additionally, the composition of the Monetary Policy Committee (MPC), as stated in section 12 of CBN Act 2007, includes the governor, four deputy governors, two members of the Board of Directors of the bank, three external members appointed by the president, and two external members appointed by the governor.

Following the highlighted provisions of CBN Act 2007, this study argues that the operational independence of the CBN as claimed in section 1(3) is in jeopardy. This argument is based on the fact that the President and the Senate are involved in the appointment of key positions in the CBN. In this regard, this study further argues that the CBN possesses "paper-based" independence rather than practical independence. Hence, this has adverse effects on the facilitation of goal and instrument independence, which has stimulated the existing conflict between fiscal and monetary policy measures in Nigeria. In line with these assertions and arguments, this study recommends a revision of CBN Act 2007 to reduce or prevent the involvement of the government in the appointment of the CBN's key positions. By so doing, the CBN can enjoy operational independence, which will further facilitate goal and instrument independence by the CBN might be somewhat difficult. However, the CBN should enjoy instrument independence along with operational independence in order to ensure the appropriate use of monetary policy tools to achieve policy goals.

#### **Declaration of Conflicting Interests**

The author declared no potential conflict of interest with respect to the research, authorship, and/or publication of this article.

#### **Funding Source**

The author received no financial support for the research, authorship, and/or publication of this article.

#### References

- Abosedra, S., & Sita, B. (2018). Finance-growth volatility nexus: Evidence from Lebanon. Asian Economic and Financial Review, 8(4), 466–477. https://doi.org/10.18488/journal.aefr.2018.84.466.477
- Adeniyi, O., Oyinlola, M., Omisakin, O., & Egwaikhide, F. (2015). Financial development and economic growth in Nigeria: Evidence from threshold modelling. *Economic Analysis and Policy*, 47(C), 11–21. https://doi. org/10.1016/j.eap.2015.06.003
- Adeyeye, P., Fapetu, O., Aluko, O., & Migiro, S. (2015). Does supply-leading hypothesis hold in a developing economy? A Nigerian focus. *Procedia Economics and Finance*, 30(15), 30–37. https://doi.org/10.1016/S2212-5671(15)01252-6
- Ajayi, F., & Atanda, A. (2012). Monetary policy and bank performance in Nigeria: A two-step cointegration approach. African Journal of Scientific Research, 9(1), 462–476.
- Akbas, Y. (2015). Financial development and economic growth in emerging market: Boostrap panel causality analysis. *Theoretical and Applied Economics, XXII*(3), 171–186.
- Alexiou, C., Vogiazas, S., & Nellis, J. (2018). Reassessing the relationship between the financial sector and economic growth: Dynamic panel evidence. *International Journal of Finance and Economics*, 23(2), 155–173. https://doi. org/10.1002/ijfe.1609
- Apergis, N., Miller, S., & Alevizopoulou, E. (2015). The bank lending channel and monetary policy rules for Eurozone banks: Further extensions. *The B.E. Journal of Macroeconomics*, 15(1), 93–112. https://doi.org/10.1515/bejm-2014-0044
- Bagehot, W. (1873). Lombard street: A description of the money market. E.P. Dutton and Company.
- Bernanke, B., & Blinder, A. (1988). Credit, money and aggregate demand. *American Economic Review*, 78(2), 435–439.
- Bhattarai, Y. (2016). Determinants of lending behaviour of Nepalese commercial banks. Journal for Studies in Management and Planning, 2(6), 23–37.
- Bist, J. (2018). Financial development and economic growth: Evidence from a panel of 16 African and Non-African low income countries. *Cogent Economics and Finance*, 6(1), 1–17. https://doi.org/10.1080/23322039 .2018.1449780
- Breton, A., & Wintrobe, R. (1978). A theory of 'Moral' Suasion. *The Canadian Journal of Economics*, 11(2), 210–219.
- Brown, R., Durbin, J. & Evans, J. (1975). Techniques for testing the constancy of regression relationships over time. Journal of the Royal Statistical Society. Series B (Methodological), 37(2), 149–192.
- Brunner, K., & Meltzer, A. (1972). Money, debt and economic activity. *Journal of Political Economy*, 80(5), 951–977.
- Calderon, C., & Liu, L. (2003). The direction of causality between financial development and economic growth. *Journal of Development Economics*, 72(1), 321–334. https://doi.org/10.1016/S0304-3878(03)00079-8
- CBN. (2012). Central Bank of Nigeria understanding monetary policy: Central Bank. https://www.cbn.gov.ng/ Out/2015/MPD/UNDERSTANDING%20MONETARY%20POLICY%20SERIES%20NO%2013.pdf
- Deyshappriya, N. (2016). The causality direction of the stock market-growth nexus: Application of GMM dynamic panel data and the panel ganger non-causality tests. *Margin: The Journal of Applied Economic Research*, 10(4), 446–464. https://doi.org/10.1177/0973801016659726

- Dickey, D. & Fuller, W. (1979). Distribution of the estimators for autoregressive time series with a unit root. *Journal of the American Statistical Association*, 74(366a), 427–431. https://doi.org/10.1080/01621459.1979.10482531
- Ebire, K., & Ogunyinka, S. (2018). Bank lending channel of monetary policy transmission mechanism in Nigeria. IIARD International Journal of Banking and Finance Research, 4(2), 51–64.
- Fethi, S., & Katircioglu, S. (2015). The role of the financial sector in the UK economy: evidence from a seasonal cointegration analysis. *Economic Research (Ekonomska Istrazivanja)*, 28(1), 717–737. https://doi.org/10.1080/ 1331677X.2015.1084476
- Fu, X., Lin, Y., & Molyneux, P. (2018). The quality and quantity of bank intermediation and economic growth: Evidence from Asia Pacific. *Applied Economics*, 50(41), 4427–4446. https://doi.org/10.1080/00036846.2018 .1450486
- Gambacorta, L., & Mistrulli, P. (2004). Does bank capital affect lending behaviour. *Journal of Financial Intermediation*, 13(4), 436–457. https://doi.org/10.1016/j.jfi.2004.06.001
- Gertler, M., & Gilchrist, S. (1994). Monetary policy, business cycles and the behaviour of small manufacturing firms. *The Quarterly Journal of Economics*, 109(2), 309–340.
- Grodzicki, M., Halaj, G., & Zochowski, D. (2000). *Commercial bank lending policy and loan supply*. Financial System Department, National Bank of Poland.
- Hassan, M., Sanchez, B., & Yu, J. (2011). Financial development and economic growth: New evidence from panel data. *The Quarterly Review of Economics and Finance*, 51(1), 88–104. https://doi.org/10.1016/j.qref.2010.09.001
- Hicks, J. (1969). A theory of economic history. Clarendon Press.
- Jegede, C. (2014). Effects of monetary policy on the commercial banks lending in Nigeria. *Review of Public Administration and Management*, 3(5), 134–146.
- Kashyap, A., & Stein, J. (1994). Monetary policy and bank lending. In N. Gregory (Ed.), *Monetary policy* (pp. 221–256). University of Chicago Press (NBER Studies in Business Cycles, Volume 29).
- Kashyap, A., Stein, J., & Wilcox, D. (1993). Monetary policy and credit conditions: Evidence from the composition of external finance. *The American Economic Review*, 83(1), 78–98.
- Kashyap, A., Stein, J., & Wilcox, D. (1996). Monetary policy and credit conditions: Evidence from the composition of external finance: Reply. *The American Economic Review*, 86(1), 310–314.
- Kim, D., & Sohn, W. (2017). The effect of bank capital on lending: Does liquidity matter. Journal of Banking and Finance, 77(4), 95–107. https://doi.org/10.1016/j.jbankfin.2017.01.011
- Kumar, S. (2014). Financial development as an instrument of economic growth in India: Evidence from cointegration and causality analysis. *IUP Journal of Applied Economics*, 13(4), 28–41.
- Kyophilavong, P., Uddin, G., & Shahbaz, M. (2016). The nexus between financial development and economic growth in Lao PDR. *Global Business Review*, 17(2), 303–317. https://doi.org/10.1177/0972150915619809
- Lucas, R. (1988). On the mechanisms of economic development. Journal of Monetary Economics, 22(1), 3-42.
- Luper, I. (2012). Banking sector reforms and SMEs financing in Nigeria. *Global Journal of Management Science* and Technology, 1(3), 5–12.
- Mahran, H. (2012). Financial intermediation and economic growth in Saudi-Arabia: An empirical analysis, 1968– 2010. Modern Economy, 3(1), 626–640. https://doi.org/10.4236/me.2012.35082.
- Malede, M. (2014). Determinants of commercial banks lending: Evidence from Ethiopian commercial banks. *European Journal of Business and Management, 6*(20), 109–117.
- Marashdeh, H., & Al-Malkawi, H. (2014). Financial deepening and economic growth in Saudi Arabia. Journal of Emerging Market Finance, 13(2), 139–154. https://doi.org/10.1177/0972652714541339
- Matousek, R., & Solomon, H. (2018). Bank lending channel and monetary policy in Nigeria. Research in International Business and Finance, 45, 467–474. https://doi.org/10.1016/j.ribaf.2017.07.180
- Mishkin, F. (1996). The channels of monetary transmission: Lessons for monetary policy. *Banque de France-Universite Conference*. National Bureau of Economic Research.
- Narayan, P.K. (2005). The saving and investment nexus for China: Evidence from cointegration tests. Applied Economics, 37(17), 1979–1990.

- Nasir, H., Majeed, S., & Aleem, A. (2018). Does financial development leads economic growth? Evidence from emerging Asian markets. Asian Economic and Financial Review, 8(5), 599–617. https://doi.org/10.18488/ journal.aefr.2018.85.599.617
- Ndako, U. (2010). Financial development and economic growth: Evidence from Nigeria. *The IUP Journal of Financial Economics*, 8(4), 37–58.
- Ndlovu, G. (2013). Financial sector development and economic growth: Evidence from Zimbabwe. International Journal of Economics and Financial Issues, 3(2), 435–446.
- Nilsen, J. (2002). Trade credit and bank lending channel. Journal of Money, Credit and Banking, 34(1), 226–253.
- Nyasha, N., & Odhiambo, M. (2015). Do banks and stock markets spur economic growth? Kenya's experience. *International Journal of Sustainable Economy*, 7(1), 54–65. https://doi.org/10.1504/IJSE.2015.066406
- Obamuyi, T. (2010). Firms' performance and lending constraints in Nigeria. *The Journal of Entrepreneurship*, 19(2), 179–190. https://doi.org/10.1177/097135571001900205
- Odedokun, M. (1996). Alternative econometric approaches for analysing the role of the financial sector in economic growth: Time-series evidence from LDCs. *Journal of Development Economics*, 50(1), 119–146.
- Ogbole, F., Amadi, N. & Essi, D. (2011). Fiscal policy: Its impact on economic growth in Nigeria (1970–2006). *Journal of Economics and International Finance*, 3(6), 407–417.
- Ogbonna, I., Uwajumogu, N., Godwin, C., & Agu, V. (2013). Financial development-growth nexus in Nigeria: Empirical investigation based on vector autoregressive (VAR) approach. *Journal of Economics and Finance*, *1*(5), 58–71.
- Ogunyomi, O. (2011). The impact of monetary policy on commercial banks loans and advances in Nigeria: An empirical investigation (1975–2009). 1–23https://ssrn.com/abstract=1738683.
- Olaoluwa, F., & Shomade, H. (2017). Appraisal of monetary policies on commercial bank lending behaviour in Nigeria banking industry from 1980 to 2014. Global Journal of Human-Social Science: Economics, 17(4), 1–9.
- Oliner, S., & Rudebusch, G. (1996). Monetary policy and credit conditions: Evidence from the composition of external finance: Comment. *The American Economic Review*, 86(1), 300–309.
- Olokoyo, F. (2011). Determinants of commercial banks' lending behaviour in Nigeria. International Journal of Financial Research, 2(2), 61–72. https://doi.org/10.5430/ijfr.v2n2p61
- Olusanya, S., Oyebo, A., & Ohadebere, E. (2012). Determinants of lending behaviour of commercial banks: Evidence from Nigeria. A co-integration analysis (1975–2010). *Journal of Humanities and Social Science*, 5(5), 71–80.
- Oyebowale, A., & Karley, N. (2018). Investigating finance-growth nexus: Further evidence from Nigeria. International Journal of Economics and Finance, 10(9), 121–135. https://doi.org/10.5539/ijef.v10n9p121
- Pan, L., & Mishra, V. (2018). Stock market development and economic growth: Empirical evidence from China. *Economic Modelling*, 68, 661–673. https://doi.org/10.1016/j.econmod.2017.07.005
- Pesaran, M., Shin, Y., & Smith, R. (2001). Bounds testing approaches to the analysis of level relationships. *Journal of Applied Econometrics*, 16(3), 289–326. https://doi.org/10.1002/jae.616
- Pham, T. (2015). Determinants of bank lending. University of Nantes Research Foundation.
- Phillips, P. (1987). Time series regression with a unit root. *Econometrica*, 55(2), 277–301. https://doi. org/10.2307/1913237
- Phillips, P. & Perron, P. (1988). Testing for a unit root in time series regression. *Biometrika*, 75(2), 335–346. https:// doi.org/10.1093/biomet/75.2.335
- Pradhan, R. (2018). Development of stock market and economic growth: The G-20 evidence. Eurasian Economic Review, 8(2), 161–181. https://doi.org/10.1007/s40822-018-0094-4
- Ramey, V. (1993). How important is the credit channel in the transmission of monetary policy (NBER Working Paper No. 4285). NEBR.
- Robinson, J. (1952). The generalization of the general theory, the rate of interest and other essays. Macmillan.
- Romer, C., & Romer, D. (1989). *Does monetary policy matter? A new test in the spirit of Friedman and Schwartz.* MIT Press, NBER Macroeconomic Annual.
- Sanusi, L. (2010). Global financial meltdown and the reforms in the Nigerian banking sector. https://www.bis.org/ review/r110124c.pdf

- Said, S.E. & Dickey, D. (1984). Testing for unit roots in autoregressive moving-average models with unknown order. *Biometrika*, 71(3), 599–607.
- Schumpeter, J. (1911). The theory of economic development. Harvard University Press.
- Schumpeter, J. (1934). The theory of economic development. Harvard University Press.
- Taivan, A. (2018). Financial development and economic growth revisited: Time series evidence. International Journal of Trade, Economics and Finance, 9(3), 116–120. https://doi.org/10.18178/ijtef.2018.9.3.599
- Tobin, J. (1969). A general equilibrum approach to monetary theory. *Journal of Money, Credit and Banking, 1*(1), 15–29.
- Uyagu, D., & Osuagwu, G. (2015). Determinants of deposit money banks' loans and advances in Nigeria. *Global Journal of Applied, Management and Social Sciences, 10*(9), 60–68.
- Zulkhibri, M. (2013). Bank characteristics, lending channel and monetary policy in emerging markets: Bank-level evidence from Malaysia. *Applied Financial Economics*, 23(5), 347–362. https://doi.org/10.1080/09603107.20 12.725927