

Can Real Options Reduce Moral Hazards in Profit and Loss Sharing Contracts?: A Behavioural Approach Using Game Theory and Agent Based Simulation

EL FAKIR, Adil <http://orcid.org/0000-0002-0922-7274>, TKIOUAT, Mohamed, FAIRCHILD, Richard and PAKGOHAR, Alireza

Available from Sheffield Hallam University Research Archive (SHURA) at:

https://shura.shu.ac.uk/28459/

This document is the Published Version [VoR]

Citation:

EL FAKIR, Adil, TKIOUAT, Mohamed, FAIRCHILD, Richard and PAKGOHAR, Alireza (2021). Can Real Options Reduce Moral Hazards in Profit and Loss Sharing Contracts?: A Behavioural Approach Using Game Theory and Agent Based Simulation. Journal of Islamic Business and Management, 10 (2), 284-302. [Article]

Copyright and re-use policy

See http://shura.shu.ac.uk/information.html





PRIMARY RESEARCH

Can Real Options Reduce Moral Hazards in Profit and Loss Sharing Contracts?: A Behavioural Approach Using Game Theory and Agent Based Simulation

Adil ELFAKIR^{1*}, Mohamed TKIOUAT², Richard Fairchild³, Alireza Pakgohar⁴

^{1,4} Sheffield Business School, Sheffield Hallam University, Sheffield, UK

² Ecole Mohammadia d'Ingenieurs, Mohammed V University, Rabat, Morocco

³ Centre for Business, University of Bath, Bath, UK

Keywords

Moral Hazards Netlogo PLS Contracts Real option

Received: 18 June 2020 Accepted: 31 December 2020 **Abstract.** In this paper, we try reducing the moral hazard of profit misreporting in Profit and Loss Sharing Contract (PLS). In this kind of contracts, the corporate manager has a temptation to misreport profits which can lead to either project failing or to financiers receiving an unfair allocation of profits. To help in solving this problem we propose a new model that includes a real option that gives the corporate manager (agent) the right, but not the obligation, to gradually buy shares in the corporation from the financier/bank. We compare our results with the standard case of PLS without real options. We show, using a multi-agent simulation (Netlogo) that embedding real options in the PLS contract can reduce the profit misreporting case. The fact that PLS contracts are riskier compared to other forms of financing such as debt, provides an incentive for the creation of models that reduce their risk to capital providers. Given the results obtained from our real options willing to engage in PLS financing.

KAUJIE Classification: 131, O1 **JEL Classification:** C6, C7, C15

© 2020 JIBM. All rights reserved.

INTRODUCTION

PLS contracts are forms of partnership whereby two or more partners share in capital and or labour to undertake a project. In this specific mode of financing, the profit share is predetermined and is denoted in a ratio or percentage of profits. PLS contracts do not guarantee return on investments (Hesse & Jobst, 2008) making them different from fixed income securities. The losses, however, must be shared with respect to each participant percentage share in the partnership capital.

PLS are the fundamental differentiation between Islamic banks and conventional ones (Chong & Liu, 2009; Hamza & Saadaoui, 2013). In this context, there is no interest bearing

[†]Email: aelfakir@hotmail.com



Content from this work is copyrighted by Journal of Islamic Business and Management, which permits restricted commercial use, distribution and reproduction in any medium under a written permission. Users may print articles for educational and research uses only, provided the original author and source are credited in the form of a proper scientific referencing.

^{*}Corresponding author: Adil ELFAKIR

deal with some specific forms of partnership called *mudārabah* or *mushārakah* (Mirakhor & Zaidi, 2007). Mushārakah is a partnership where the financier/bank and the entrepreneur jointly participate in the project with capital. hand, in *mudārabah*, it is only the financier who finances the project while the entrepreneur provides labour and management. Both forms are financial instruments which are akin to equity provided by banks to entrepreneurs. As mushārakah and mudārabah are based on the sharing of profits as well as sharing losses, they are of particular concern to banks (Mirakhor & Zaidi, 2007) and financiers. This makes these forms riskier relative to conventional debts. For example, under mushārakah contracts, if the project fails then the bank/financier jointly loses the invested capital along with the entrepreneurs. Even worse, the bank/financier solely loses the invested capital under mudārabah. This makes mudārabah financing to be perceived as bearing more risks compared to mushārakah (Ariffin et al., 2009; Louhichi & Boujelbene, 2016; Said et al., 2013). On the other hand, under conventional lending, banks are guaranteed interest payments as well as capital invested. They are further immune when they impose collateral against their funding. The second risk of mushārakah and mudārabah contracts is that the banks return is entirely linked to the rate of return of the projects being financed. If the projects are low then the bank/financier suffers lower profitability. On the other hand, under the conventional system, the bank/ financier is concerned mainly about being paid a guaranteed interest payment even if the rate of profitability of projects is low.

The third risk is effort shirking. Under *mushārakah*, and even more under *muḍārabah*, the fact that losses are shared may lead to entrepreneurs' effort shirking as there is no obligation to redeem any compensation to the financier. However, under conventional financing, interest payments are not tied to profits and are therefore mandatory payments.

The fourth risk, which is the substance of this paper, is profit misreporting. Under *mushārakah* and *muḍārabah*, the entrepreneur oversees managing the project and has complete knowledge of the profitability of the projects. The entrepreneur can act opportunistically by hiding, misreporting, part of the project profitability, and only share a falsely declared profit with the bank/financier. This in turn puts more burden on the bank/financier to put costly mechanisms to minimize the misreporting risk.

The fifth risk we can relate to PLS contracts such as *mushārakah* and *mudārabah* is credit risk (Warninda *et al.*, 2019) work on *mudārabah* claims that the highest level of credit risk is achieved when *mushārakah* contracts constitute 37-39% of the bank's financing.

But despite their credit riskiness PLS contracts in both forms have got defenders. Defenders of PLS contracts argue that their profit and risk-sharing makes them preferred to conventional debt contracts (Ebrahim & Safadi, 1995). This is supported by Dar and Presley (2000) who argue that there is no justification for the claims that PLS are inefficient. Opposers to PLS contracts, however, argue that despite their overwhelming advantages, they suffer heavily from the presence of asymmetric information such as profit misreporting. They also argue that, contrary to debt contracts, there is less protection from losses to the financiers as they cannot claim guarantees against losses. This is true if managers enjoy the upsides of investment and are protected against its failures (Cornelli & Yosha, 2003). In such a delegated investment framework, Harris et al. ()1982) claims agents are tempted to misreport profits to have the rest of the undeclared profits for personal use. In such a framework, managers have a temptation for empire building by diverting free cash flows inappropriate investments (Bernardo *et al.*, 2001; Harris & Raviv, 1996). This issue of profit misreporting makes PLS contracts less of a preferred mode of financing (Zaher & Kabir Hassan, 2001) to financiers in comparison to other modes such as debt contracts (Aggarwal & Yousef, 2000; Ahmed, 2002; Khan, 1985; Khan, 1986).

Some solutions were proposed to reduce the problem of misreporting in PLS contracts. One way is randomized monitoring which is argued to be the most effective way of preventing the underreporting problem Khan (1985). In line with monitoring, higher due diligence is proposed in PLS in comparison with conventional PLS (Al-Suwailem, 2006). Our model is different from those two arguments in the following way. Monitoring itself is costly. In our model, the corporate manager is induced to properly report profits as he gradually owns the corporation for which he is paying the real option premium.

Another method is employing the corporate manager under a low job protection scheme. Under this method, a manager offers to be employed under low job terms to signal his managerial confidence. This approach is criticised for its unfairness as projects' failure can be due to factors beyond the agents' scope of control (Elfakir & Tkiouat, 2015b).

There have been many works that tried to reduce asymmetric information in PLS contracts. For example, the agent's financial participation in the project's capital (Karim, 2002) may reduce moral hazard. This work is consistent with the work of Nabi (2013) who suggests agents to put in a minimum capital as well as be awarded a minimum profit share. This is also in line with other research (Elfakir & Tkiouat 2015a; Elfakir & Tkiouat, 2015b) which rationally claims that under the PLS contract, moral hazard is reduced as both agents face the same destiny of losing their capital. This is also consistent with Inness (1990) who claims that contracts with a sharing arrangement are not feasible when they are unilaterally financed.

Those approaches are like ours, in terms of capital sharing, but do not treat the problem of profit misreporting. We propose the introduction of 'Diminishing PLS contracts' whereby the share of the financier is purchased gradually by the corporate manager (Usmani, 2002). In our opinion, this represents an efficient mechanism of reducing profit misreporting risk. In fact, as the financier gets his ownership of the corporation reduced, the risks of the projects are also gradually transferred to the corporate manager. In addition to this, we propose that to buy the share of the financier, the corporate manager pays a real option premium. The right to buy is conditioned by the fact that the firm must reach a minimum threshold value. This encourages the corporate manager to truly report profit if she wants to gain total ownership in a short time.

Given the above literature, profit misreporting seems to be a challenging aspect in PLS contracts corporate governance compared to standard debt. This paper tries to reduce this risk by combing PLS contracts with real options.

The agents' behaviour (in our case the financier/bank and the corporate manager), besides the dynamic relationship between the two, are complex phenomena. For this reason, we make recourse to two techniques: 1) game theory and 2) agent-based simulation (explained in the next section). The contribution of this work manifest itself in three ways: First, PLS contracts are more complex than debt contracts; so standard debt contracting methods do not apply in this framework. Second, we believe that no previous work has been done to introduce real options in PLS analysis. Third, this work is unique as the work is tested using a personally programmed agent-based model. The latter allows for a user-friendly interface whereby the financier can input project key data and calculate easily the related output (option premium, firm value, exit point, monetary incentives etc.)

The rest of this paper will proceed in the following way:

Part 2 explains agent-based simulation and why we use it in this study. Part 3 explains the model. Part 4 identifies the mythology adopted. Part 5 introduces the results and provides a discussion; and finally, we conclude with summary and further venues of extension.

Agent Based Modelling (ABM)

Rational of using ABM

ABM is a computational methodology and simulation that provides more flexible ways to understand complex problems from the perspective of its behavioural entities (Bonabeau, 2002; Wilensky & Rand, 2015). Rand and Rust (2011) note that a complex environment can be modelled by describing simple characteristics of agents' behaviour. ABM allows the organized behaviour of a system (emergent phenomena) to be observed without being explicitly encoded in the simulation (Xiang et al., 2005). The ABM can replicate real systems (Yahyaoui & Tkiouat, 2018) or explore phenomena that may not even exist in the real world. It enables researchers to discover what will happen when they assume a few basic rules (Wilensky & Rand, 2015). Some researchers have gone so far as to consider ABM as a new way of doing science using computer-based experiments (Axelrod, 1997; Macal & North, 2006; Wilensky and Rand, 2015). Naciri and Tkiouat (2015) confirm that ABM can be used to solve many practical problems where other modelling tools show their limitation. Equation Based Modelling (EBM) is a top-down approach that usually studies the global behaviour of the modelled system, but not the reasons locally leading to that behaviour. However, the ABM is a bottom-up approach; it can model the interactions between individual agents and explain the phenomena resulting from these interactions (Naciri & Tkiouat, 2015). Therefore, the ABMs provide more detailed results than EBMs (Wilensky & Rand, 2015). Indeed, ABM naturally describes a system (Bonabeau, 2002) as its concept is much closer to natural thinking (Wilensky & Rand, 2015). ABM also can embed features difficult to incorporate in an analytical model. In an agent-based model, individuals can have bounded rationality, be heterogeneous, adaptive and located within geographical space (Rand & Rust, 2011).

The use of ABM can be different from one model to another; it can be used for giving a simplified description of real or artificial phenomena, explaining the mechanisms and phenomenon that control a system, doing experiments for understanding an engineered system, or for making predictions (Wilensky & Rand, 2015).

The rationales cited above are useful for our work in two ways: 1) the relationship between financier/bank and the manager is complex from a behavioural point. In other words, the manager will always have the temptation to misreport profits while the financier wants to maximize his wealth but minimize the chances of misreporting. 2) Since the relationship is a

dynamic one, it is hard to track and predict performance and misreporting behaviour over time. Therefore, a simulation tool is needed for this purpose. In our case, we are going to use Netlogo¹, a famous and widely used tool for agent-based simulation.

Fundamental Steps in ABM

An agent-based model refers to a model that is composed of agents. Wilensky and Rand (2015) define agents as autonomous decision-making entities with properties and behavioural rules in a computer simulation. They, agents, include consumers, producers, entrepreneurs, institutions (banks), governments, markets, etc. Based on their behavioural rules, agents can interact with each other and/or with their environment (Garcia, 2005). For instance, if we consider an entrepreneur as an agent, it might have properties such as "project", "wealth" and "productivity" as well as the decision-making process; for example, an entrepreneur agent might have the rule to select a new project. Macal and North (2006) emphasize that typically, an agent is characterized by his/her independent decision-making ability, ranging from simple to complex rules. According to the literature, agent-based modelling nictitates the respect of certain fundamental steps:

1. Decide if ABM is appropriate: ABM can be a useful choice when the problem under investigation emphasizes a set of autonomous and heterogeneous entities (agents) evolving over time and when both their micro-level behaviour and the result of their interactions (macro-level patterns) are of interest (Garcia ,2005; Rand & Rust, 2011; Wilensky & Rand, 2015).

2. Design the model: the modeler needs to identify the agents of the system, their properties, their behaviours, and the environment where they live.

3. Implement the model in computational software: Many ABM toolkits exist such as SWARM, Mason, REPAS and NetLogo.

4. Validate and verify the model: To evaluate an agent-based model and increase confidence in its simulation, two activities are generally conducted; Verification and Validation (V&V). Verification refers to the process of determining whether the simulation code corresponds to the conceptual model (Zou *et al.*, 2014) i.e. the program does what it is supposed to do (David, 2006). Validation determines if the conceptual framework and the simulation output accurately represent the real word (Zou *et al.*, 2014).

5. Using the model as a decision-making tool: Once an agent-based model is verified and validated, it can be used for running a series of computational experiments based on different combinations of inputs. The generated results can be analyzed using standard statistical methods.

¹NetLogo is a multi-agent programmable modelling environment. https://ccl.northwestern.edu/netlogo/

THE MODEL

Previously we tried to reduce asymmetric information between a bank and a risk-neutral corporate manager who requires funding a project costing F. He is endowed with personal wealth f and requires additional resources F-f to complete his project's funding requirement (Elfakir & Tkiouat, 2016).

The project is at the risk of being profit (Π_t) misreported with a degree $\theta_t \varepsilon[01]$. The rate of return of the project is given as r.

The manager has an opportunity cost c% given as a percentage of his capital contribution. On hand the financier/bank has an opportunity cost of ρ . We can then note the expected output as:

$$E\left(\frac{\Pi_t}{\theta_t}\right) = \theta_t \Pi_t = \theta_t \left(1 + r_t\right) . F \tag{1}$$

The financier share of the project is given as α , while his loss share is β_t . The specific nature of the PLS contract dictates that the % loss β_t of each partner should not exceed their % contribution in the capital.

We extend this model by having the corporate manager gradually buying the part of the bank in the project conditioned on the buying of a real option premium.

We look at scenarios where the real option is used and the case where it is not used. To facilitate the calculations, we refer to Y = 1 and Y = 0 as the case where the real option is used and not used respectively. Taking a conventional number of shares as 100, the value of the real option is determined using the Black and Scholes formula as:

$$R_{t-1} = max \left\{ O; \left(S.N(d1) + E.N(d2).e^{r \int} \right).n_t \right\}$$

$$\tag{2}$$

Where E and S are the exercise price and the spot price and are given simply as:

$$E = \frac{F}{100} \tag{3}$$

$$S = \frac{r_t \cdot F}{WAAC_t \cdot 100} \tag{4}$$

 $WAAC_t$ is the weighted average cost of capital at each round t and is given as:

$$WAAC_t = \beta_t \cdot \rho + (1 - \beta_t) \cdot c \tag{5}$$

N is the cumulative standard normal, N(d1) and N(d2) are probability factors and distribution function with θ as the volatility of returns such that:

 $d2 = \frac{\log \frac{s}{E} - (r - 1/2\sigma^2) \cdot t}{\sigma \cdot \sqrt{t}}$ and $d2 + \sqrt{t}$ n_t is the number of shares to be purchased by the corporate manager from the bank at the end

of each round t and it is given as:

$$n_t = \min\left\{\alpha_t.100; \frac{r_t.(1-\alpha_t).F}{E}\right\}$$
(6)

The Symmetric Case

In this case, both agents/manager and bank, cooperate, i.e. the bank charges a lower sharing ratio and the manager truly report the profits. Consequently, the expected bank's profit is:

$$E\left(\Pi_{t}^{b}\right) = [\alpha_{t}\left(1+r_{t}\right)-\left(1+\rho\right)\beta_{t}]F + R_{t-1}Y_{t-1}$$
(7)

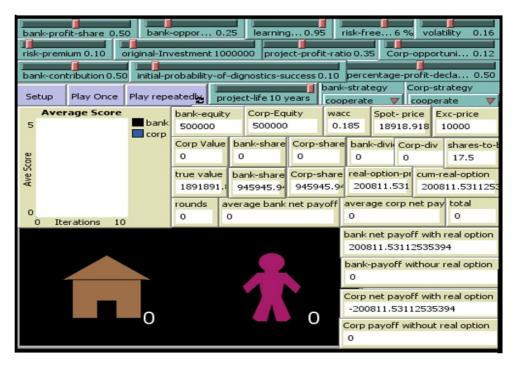
On the other hand the corporate manager profit is:

$$E\left(\Pi_{t}^{Corp}\right) = \left[\left(1 - \alpha_{t}\right)\left(1 + r_{t}\right) - \left(1 + c\right)\left(1 - \beta_{t}\right)\right]F + R_{t-1}Y_{t-1}$$
(8)

The Asymmetric Case

Under this case, both participants are unaware of their counterpart's hidden potential strategies: i.e cooperate or defect. To solve this problem we use a repeated game approach and simulate its results using a multiagent simulation (Netlogo). The strategies available for each participant are:

- Cooperate: The financier/bank would cooperate by taking a small profit sharing ratio α_{lt} while the agent manager truly reports profits.
- Defect: The bank requests a high profit ratio α_{ht} which includes a misreporting risk premium $R_{p,} \alpha_{ht} = \alpha_{ht} \cdot (1 + R_{pt})$. The manager on the other hand falsely reports profits.



METHODOLOGY

FIGURE 1. The Netlogo interface under some initial parameters

We simulate our work in an agent-based simulation platform, (see Fig. 1). The figure also shows the starting parameters used to initiate the simulation.

Under each case we provide the periodic, average, and cumulative payoffs of each participant.

Both Agents Cooperate

Under this scenario, the periodic, cumulative and average bank's payoffs are given respectively as:

$$E\left(\Pi_{t}^{b}\right) = \left[\alpha_{lt}\left(1 - r_{t}\right) - \left(1 + \rho\right)\beta_{t}\right]F + \left[R_{t-1}.Y_{t-1}\right]$$
(9)

$$E_{cum}\left(\Pi_{t}^{b}\right) = \sum_{t=0}^{N} [\alpha_{lt}\left(1-r_{t}\right)-\left(1+\rho\right)\beta_{t}]F + \sum_{i=1}^{n} [R_{t-1}.Y_{t-1}]$$
(10)

$$E_{ave}\left(\Pi_{t}^{b}\right) = \frac{\sum_{t=0}^{N} [\alpha_{lt} \left(1 - r_{t}\right) - \left(1 + \rho\right) \beta_{t}]F + \sum_{i=1}^{n} [R_{t-1}.Y_{t-1}]}{n}$$
(11)

Similarly, the periodic, cumulative and average manager's payoffs are given respectively as:

$$E\left(\Pi_{t}^{Corp}\right) = \left[\left(1 - \alpha_{lt}\right)\left(1 + r_{t}\right) - \left(1 + c\right)\left(1 - \beta_{t}\right)\right]F - R_{t-1}Y_{t-1}$$
(12)

$$E_{cum}\left(\Pi_{t}^{Corp}\right) = \sum_{t=0}^{N} \left[(1 - \alpha_{lt}) \left(1 + r_{t}\right) - (1 + c) \left(1 - \beta_{t}\right) \right] F - \sum_{t=0}^{N} R_{t-1} \cdot Y_{t-1}$$
(13)

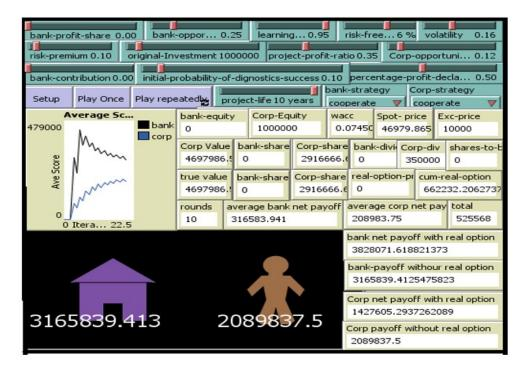


FIGURE 2. The Netlogo interface under some initial parameters under both the bank and the corporate manager cooperating

$$E_{ave}\left(\Pi_{t}^{Corp}\right) = \frac{\sum_{t=0}^{N} [(1 - \alpha_{lt})(1 + r_{t}) - (1 + c)(1 - \beta_{t})]F - \sum_{t=0}^{N} R_{t-1} \cdot Y_{t-1}}{N}$$
(14)

For convenience, we provide the Interface of the Netlogo simulation for this result:

The Corporate Manager Cooperates and the Financier/Bank Defects

If the bank cooperates while the corporate manager defects, then the periodic, cumulative and average payoff at each round to the bank are given respectively as:

$$E\left(\Pi_{t}^{b}\right) = [\alpha_{t}\left(1+r_{t}\right)\theta_{t} - (1+\rho)\beta_{t}]F + R_{t-1}Y_{t-1}$$
(15)

$$E_{cum}\left(\Pi_{t}^{\int}\right) = \sum_{t=0}^{N} \left[\alpha_{l}\left(1+r_{t}\right)\theta_{t}-\left(1+\rho\right)\beta_{t}\right]F + \sum_{t=0}^{N} R_{t-1}Y_{t-1}$$
(16)

$$E_{ave}\left(\Pi_{t}^{b}\right) = \frac{\sum_{t=0}^{N} [\alpha_{l}\left(1+r_{t}\right)\theta_{t}-\left(1+\rho\right)\beta_{t}]F + \sum_{t=0}^{N} R_{t-1}Y_{t-1}}{N}$$
(17)

Similarly, the periodic, cumulative and average manager's payoffs are given respectively as:

$$E\left(\Pi_{t}^{Corp}\right) = \left[\alpha_{l}\left(1 + r_{t}\theta_{t}\right)\left(1 + r_{t}\right) - \left(1 + C\right)\left(1 - \beta_{t}\right)\right]F + \sum_{t=0}^{N} R_{t-1}Y_{t-1}$$
(18)

$$E_{cum}\left(\Pi_{t}^{Corp}\right) = \sum_{t=0}^{N} [\alpha_{l}\left(1 + r_{t}\theta_{t}\right)\left(1 + r_{t}\right) - (1 + C)\left(1 - \beta_{t}\right)]F - \sum_{t=0}^{N} R_{t-1}.Y_{t-1}$$
(19)

$$E_{ave}\left(\Pi_{t}^{Corp}\right) = \frac{\sum_{t=0}^{N} [\alpha_{l} \left(1 + r_{t}\theta_{t}\right) \left(1 + r_{t}\right) - \left(1 + C\right) \left(1 - \beta_{t}\right)]F - \sum_{t=0}^{N} R_{t-1} Y_{t-1}}{N}$$
(20)

The Bank Defects and the Corporate Manager Cooperates

If the bank defects while the corporate manager cooperates, then the periodic, cumulative and average payoff at each round to the bank are given respectively as:

$$E\left(\Pi_{t}^{b}\right) = [\alpha_{ht}\left(1+r_{t}\right)-\left(1+\rho\right)\beta_{t}]F + R_{t-1}Y_{t-1}$$
(21)

$$E_{cum}\left(\Pi_{t}^{b}\right) = \sum_{t=0}^{N} \left[\alpha_{ht}\left(1+r_{t}\right)-\left(1+\rho\right)\beta_{t}\right]F + \sum_{t=0}^{N} R_{t-1}Y_{t-1}$$
(22)

$$E_{ave}\left(\Pi_{t}^{b}\right) = \frac{\sum_{t=0}^{N} [\alpha_{ht} \left(1+r_{t}\right) - \left(1+\rho\right) \beta_{t}]F + \sum_{t=0}^{N} R_{t-1} Y_{t-1}}{N}$$
(23)

Similarly, the periodic, cumulative and average manager's payoffs are given respectively as:

$$E_{cum}\left(\Pi_{t}^{Corp}\right) = \left[\left(1 - \alpha_{ht}\right)\left(1 + r_{t}\right) - \left(1 + c\right)\left(1 - \beta_{t}\right)\right]F - R_{t-1}.Y_{t-1}$$
(24)

$$E_{cum}\left(\Pi_{t}^{Corp}\right) = \sum_{t=0}^{N} \left[(1 - \alpha_{ht}) \left(1 + r_{t}\right) - (1 + c) \left(1 - \beta_{t}\right) \right] F - \sum_{t=0}^{N} \left[R_{t-1} \cdot Y_{t-1} \right]$$
(25)

$$E_{ave}\left(\Pi_{t}^{Corp}\right) = \frac{\sum_{t=0}^{N} [(1 - \alpha_{ht})(1 + r_{t}) - (1 + c)(1 - \beta_{t})]F - \sum_{t=0}^{N} [R_{t-1}.Y_{t-1}]}{N}$$
(26)

Both Participants Defect

In this case, the periodic, cumulative and average payoff at each round to the bank are given respectively as:

$$E\left(\Pi_t^{Corp}\right) = \left[\alpha_{ht}\left(1+r_t\right)\theta_t - \left(1+\rho\right)\beta_t\right]F\tag{27}$$

$$E_{cum}\left(\Pi_{t}^{Corp}\right) = \sum_{t=0}^{N} \left[\alpha_{ht}\left(1+r_{t}\right)\theta_{t} - \left(1+\rho\right)\beta_{t}\right]F + \sum_{t=0}^{N} \left[R_{t-1}.Y_{t-1}\right]$$
(28)

$$E_{ave}\left(\Pi_{t}^{Corp}\right) = \frac{\sum_{t=0}^{N} [\alpha_{ht} \left(1+r_{t}\right) \theta_{t} - \left(1+\rho\right) \beta_{t}]F + \sum_{t=0}^{N} [R_{t-1}.Y_{t-1}]}{N}$$
(29)

Similarly, the periodic, cumulative and average manager's payoffs are given respectively as:

$$E\left(\Pi_{t}^{Corp}\right) = \left[\left(1 - \alpha_{ht}\right)\theta_{t}\left(1 + r_{t}\right) - \left(1 + c\right)\left(1 - \beta_{t}\right)\right]F - \left[R_{t-1}.Y_{t-1}\right]$$
(30)

$$E_{cum}\left(\Pi_{t}^{Corp}\right) = \sum_{t=0}^{N} \left[\left(1 - \alpha_{ht}\right)\theta_{t}\left(1 + r_{t}\right) - \left(1 + c\right)\left(1 - \beta_{t}\right)\right]F - \sum_{t=0}^{N} \left[R_{t-1}.Y_{t-1}\right]$$
(31)

$$E_{ave}\left(\Pi_{t}^{Corp}\right) = \frac{\sum_{t=0}^{N} [(1 - \alpha_{ht}) \theta_{t} (1 + r_{t}) - (1 + c) (1 - \beta_{t})]F - \sum_{t=0}^{N} [R_{t-1}.Y_{t-1}]}{N}$$
(32)

Using Netlogo we provide the calculation of each participant payoff. The calculations take into consideration the opportunity cost of each agent in undertaking the project.

RESULTS AND DISCUSSION

We use a 10 period timscale and simulate our model using the decision parameters. In each case, we identify the payoffs to the participants in the cases of diminishing PLS with real option (RO^+) and without real option (RO^-). Also, we identify the Nash Equilibrium of each case. In case the Nash Equilibrium is found, we identify the social value as the total of the participant's payoffs.

To encourage the corporate manager to accept the real option, we introduce an incentive λ

such that the corporate manager is indifferent between accepting the real option or not. We have then:

$$\lambda = Max \left\{ O; E_{cum} \left(\Pi_t^{corp} / RO^+ \right) - E_{cum} \left(\Pi_t^{corp} / RO^- \right) \right\}$$
(33)

We start by initial parameters as our starting point of the simulatio: $\theta_t = 30\%$; $\alpha = 50\%$; $R_p = 20\%$; r = 35%; p = 25%; c = 12%; $\beta_t = 60\%$; F = 100000. At each simulation, we change a parameter at a time while maintaining the rest of the initial parameters as constants: The results of our simulation are shown in the appendix figures. The first simulation of the model under the initial values is given below. The other simulations of the model under the changes in the values of the initial parameters are given in the appendix.

r	θ	L	α		C	ρ	F	Rf	6	β	Rp	
35%	50%	95%	50%		12%	25%	1000000	6%	16%	50%	10%	
			WITH REA	LO	PTION		WITHOUT REAL OPTION					
			Corpo	rat	ion			Corp	oorati	ion		
		Cod	operate		D	efect	Соор	erate		D	efect	
	Cooperate	3828071	1427605		2244726	1115732	3165839	2089837		1140649	2219809	
Bank	Defect	3973933	1345979		2326532	1022519	3276131	2043871		1161119	2187932	
		*NE =	DC		**SV =	5319912	*NE =	DD		**SV=	3349051	
Incer	ntive to acc	cept rea	l-option	=	841953	Corpor	ration					
					Acc	ept	Not Ad	cept				
			Real optio	on	3131980	2187932	1161119	2187932				
					SV=	5319912	(3349051	1			

FIGURE 3. The game under initial parameters of the simulation

The Fig. 4 shows a summary of the simulation results:

	Paran	netre	Nash Equilibrium		Social Valu	e	λ	Social value	
	Initial Value	New Value	RO+	RO-	RO+	RO-	1	with incentive	
r	35%	60%	DC*	DD**	9721471	6413441	1681791	9721471	
θ	50%	30%	DC	DD	5319912	2497999	964456	5319912	
c	12%	7%	DC	DD	6460792	3771764	1157622	6460792	
ρ	25%	15%	DC	DD	5307548	3003626	1137279	5307548	
F	1000000	2000000	DC	DD	10639825	6698103	1683907	10639825	
Rf	6%	2%	DC	DD	5275754	3349051	819875	5275754	
6	16%	30%	DC	DD	5298176	3349051	831086	5298176	
			-	orporation co Corporation D	-				

FIGURE 4. Summary table of the simulation results

It is clearly apparent that under each simulation a Nash Equilibrium emerges. Yet this equilibrium depends on whether we use a real option or not.

If we do not use a real option, Nash equilibrium emerges as DD in which case the bank defects by charging a high profit sharing ratio and the corporate manager defects by misreporting. This is a bad equilibrium state for two reasons: 1) If the bank takes a higher profit sharing ratio, this can deter safe entrepreneurs and only attract riskier ones. This is similar to a conventional banking sector where credit rationing happens when a bank takes a higher interest payment which deters safe entrepreneurs and attracts riskier ones (Bester, 1985a, 1985b).

If we use a real option, a Nash equilibrium emerges as DC in which case the bank defects by charging a high sharing ratio, and the corporate manager cooperates by not misreporting. Under this case, a higher social value emerges compared to the case where we do not use real options.

While this case, with real options, still has the case of the bank defecting by taking a higher share, it is better than the case without real options where the entrepreneur's best strategy is to misreport.

Since the case of real option results in the corporate manager cooperating and results in a higher social value, we would like the corporate manager to accept the real option contract. To do so we introduce a monetary incentive mechanism. Our agent-based simulation proves that a high social value is maintained while inducing the corporate manager to cooperate.

Conclusion

In this work, we attempted to reduce profit misreporting in PLS contracts by embedding real options. We have made recourse to game theory and agent-based simulation. We compare the performance of PLS combined with real options and the performance of PLS without real options. The simulation result shows that under real options a Nash Equilibrium exists when the bank charges a higher sharing ratio (Defect) and the corporate manager cooperates by truly reporting profits. Under no real option, however, a Nash equilibrium exists under the bank charging a high ratio (Defect) and the corporate manager defecting by misreporting. The simulation evidence shows a higher social value when real options are embedded in the PLS contracts. An incentive is proposed to foster this high social value. We found evidence that accepting the real option results in a higher social value than if the corporate manager refuses the real option. Due to the agency problem of profit misreporting, this model can be a good corporate governance tool for financiers in general, and banks in particular, willing to engage in PLS contracts as an equity investment. The results of this model have policy implications. Indeed, we have shown how real options can reduce the risk of profit misreporting. Since this is one of the main moral hazards risk in PLS contracts, its reduction may lead many financial institutions to increase their offer of PLS contracts.

Another policy implication is that conventional systems may be more motivated to adopt PLS contracts. While we do not expect conventional banks to eradicate interest-bearing funding but their adoption of PLS contracts, with our real options model, may reduce interest-bearing trading. This should, therefore, induce conventional systems to have an active

engagement in productive activities rather than being passive under lending's transactions.

Another policy implication is that our model may increase the PLS offer of Islamic banks relative to their offer of other 'debt-like' products such as Ijara (leasing) or Murabaha.

There are further venues to extend this study. First, this model can be extended to include different types of financiers (VC's and Angels, Conventional banks), along with the ones engaged in PLS contracts. The inclusion of different financiers will add more realism to the complexity of the model and could be a good reflection of the real market case. In the second extension, we can compare our PLS model with another conventional setting which charges interests. The purpose would assess where misreporting is likely to happen.

REFERENCES

- Aggarwal, R. K., & Yousef, T. (2000). Islamic banks and investment financing. *Journal of Money, Credit and Banking*, 32(1), 93-120. doi: https://doi.org/10.2307/2601094
- Ahmed, H. (2002). Incentive compatible profit-sharing contracts: A theoretical treatment. In M. Iqbal., & D. T. Llewellyn (Eds.), *Islamic banking and finance*. Edward Elgar. doi: https://doi.org/10.4337/9781843765318.00010
- Al-Suwailem, S. (2006). *Hedging in Islamic finance* (Working Paper No. 10). Islamic Research and Training Institute, Jeddah, KSA.
- Ariffin, N. M., Archer, S., & Karim, R. A. A. (2009). Risks in Islamic banks: Evidence from empirical research. *Journal of Banking Regulation*, 10(2), 153-163. doi: https://doi.org/10.1057/jbr.2008.27
- Axelrod, R. (1997). The complexity of cooperation: Agent-based models of competition and collaboration (Vol. 3). Princeton University Press. doi: https://doi.org/10.1515/9781400822300
- Bernardo, A. E., Cai, H., & Luo, J. (2001). Capital budgeting and compensation with asymmetric information and moral hazard. *Journal of Financial Economics*, *61*(3), 311-344. doi: https://doi.org/10.1016/S0304-405X(01)00065-4
- Bester, H. (1985a). The level of investment in credit markets with imperfect information. *Journal of Institutional and Theoretical Economics*, *141*(4), 503-515.
- Bester, H. (1985b). Screening vs. rationing in credit markets with imperfect information. *The American Economic Review*, 75(4), 850-855.
- Bonabeau, E. (2002). Agent-based modeling: Methods and techniques for simulating human systems. In *Proceedings of the National Academy of Sciences*, *99*(3), 7280-7287. doi: https://doi.org/10.1073/pnas.082080899
- Chong, B. S., & Liu, M. H. (2009). Islamic banking: interest-free or interest-based?. *Pacific-Basin Finance Journal*, 17(1), 125-144. doi: https://doi.org/10.1016/j.pacfin.2007.12.003
- Cornelli, F., & Yosha, O. (2003). Stage financing and the role of convertible securities. *The Review of Economic Studies*, 70(1), 1-32.doi: https://doi.org/10.1111/1467-937X.00235
- Dar, H. A., & Presley, J. R. (2000). Lack of profit loss sharing in Islamic banking: Management and control imbalances. *International Journal of Islamic Financial Services*, 2(2), 3-18.

- David, N. (2006). Validation and verification in social simulation: Patterns and clarification of terminology. In International Workshop on Epistemological Aspects of Computer Simulation in the Social Sciences (pp. 117-129). Springer. doi: https://doi.org/10.1007/978-3-642-01109-2_9
- Ebrahim, M. S., & Safadi, A. (1995). Behavioral norms in the Islamic doctrine of economics: A comment. Journal of Economic Behavior & Organization, 27(1), 151-157. doi: https://doi.org/10.1016/0167-2681(94)00029-E
- Elfakir, A., & Tkiouat, M. (2015a). An incentive mechanism game theory approach to mushārakah contracts. Asian Journal of Applied Sciences, 3(4), 736-752.
- Elfakir, A., & Tkiouat, M. (2015b). New projects sharing ratios under *mushārakah* financing: A repeated game theoretical approach using an output versus a proposed effort based contract. American Journal of Applied Sciences, 12(9), 654-662. doi: https://doi.org/10.3844/ajassp.2015.654.662
- Elfakir, A., & Tkiouat, M. (2016). Profit and loss sharing contracts as a prisoner's dilemma: An agent-based simulation with game theory application to participative finance. Corporate Ownership and Control, 13(3), 398-405. doi: https://doi.org/10.22495/cocv13i4c3p10
- Garcia, R. (2005). Uses of agent-based modeling in innovation/new product development research. Journal of Product Innovation Management, 22(5), 380-398. doi: https://doi.org/10.1111/j.1540-5885.2005.00136.x
- Hamza, H., & Saadaoui, Z. (2013). Investment deposits, risk-taking and capital decisions in Islamic banks. Studies in Economics and Finance, 30(3), 244-265. doi: https://doi.org/10.1108/SEF-Feb-2012-0016
- Harris, M., & Raviv, A. (1996). The capital budgeting process: Incentives and information. The Journal of Finance, 51(4), 1139-1174. doi: https://doi.org/10.1111/j.1540-6261.1996.tb04065.x
- Harris, M., Kriebel, C. H., & Raviv, A. (1982). Asymmetric information, incentives and intrafirm resource allocation. *Management Science*, 28(6), 604-620. doi: https://doi.org/10.1287/mnsc.28.6.604
- Hesse, H., & Jobst, A. (2008). Trends and challenges in Islamic finance. World Economics, 9(2), 175-193.
- Innes, R. D. (1990). Limited liability and incentive contracting with ex-ante action choices. Journal of Economic Theory, 52(1), 45-67. doi: https://doi.org/10.1016/0022-0531(90)90066-S
- Karim, A. A. (2002). Incentive-compatible constraints for Islamic banking: Some lessons from Bank Muamalat. In M. Iqbal., & D. T. Llewellyn, (Eds.), Islamic banking and finance: New perspectives on profit-sharing and risk. Edward Elgar.
- Khan, M. S (1986). Islamic interest-free banking: A theoretical analysis. Staff Papers, 33(1), 1-27. doi: https://doi.org/10.2307/3866920
- Khan, W. M. (1985). Towards an interest-free Islamic economic system. Leicester, Islamabad: The Islamic Foundation. The International Association of Islamic Economics.

- Louhichi, A., & Boujelbene, Y. (2016). Credit risk, managerial behaviour and macroeconomic equilibrium within dual banking systems: Interest-free vs. interest-based banking industries. *Research in International Business and Finance*, 38, 104-121. doi: https://doi.org/10.1016/j.ribaf.2016.03.014
- Macal, C. M., & North, M. J. (2006). Tutorial on agent-based modeling and simulation part
 2: how to model with agents. In *Proceedings of the 2006 Winter Simulation Conference* (pp. 73-83). IEEE, Monterey, CA.
 doi: https://doi.org/10.1109/WSC.2006.323040
- Mirakhor, A., & Zaidi, I. (2007). Profit-and-loss sharing contracts in Islamic finance. In M. K. Hassan., & M. K. Lewis (Eds.), *Handbook of Islamic banking* (Vol. 49). Edward Elgar.

doi: https://doi.org/10.4337/9781847205414.00012

- Nabi, M. S. (2013). Access to finance and investment: Does profit sharing dominate debt?. Islamic Research and Training Institute, Islamabad, Pakistan.
- Naciri, N., & Tkiouat, M. (2015). Understanding complexity in economic systems with agent based modeling. *Journal of Latest Research in Science and Technology*, 4(3), 28-31.
- Rand, W., & Rust, R. T. (2011). Agent-based modeling in marketing: Guidelines for rigor. *International Journal of Research in Marketing*, 28(3), 181-193. doi: https://doi.org/10.1016/j.ijresmar.2011.04.002
- Said, J., Hasnan, S., & Astrom, Z. H. O. (2013). Credit risk management pertaining to profit and loss sharing instruments in Islamic banking. *Journal of Financial Reporting and Accounting*, 11(1), 80-91.

doi: https://doi.org/10.1016/j.ijresmar.2011.04.002

- Usmani, M. I. A. (2002). Meezan bank's guide to Islamic banking. *Business Review*, 5(1), 171-173.
- Warninda, T. D., Ekaputra, I. A., & Rokhim, R. (2019). Do *mudārabah* and *mushārakah* financing impact Islamic bank credit risk differently?. *Research in International Business* and Finance, 49, 166-175.

doi: https://doi.org/10.1016/j.ribaf.2019.03.002

- Wilensky, U., & Rand, W. (2015). An introduction to agent-based modeling: Modeling natural, social, and engineered complex systems with NetLogo. MIT Press.
- Xiang, X., Kennedy, R., Madey, G., & Cabaniss, S. (2005). Verification and validation of agent-based scientific simulation models. In *Agent-directed simulation conference*.
- Yahyaoui, F., & Tkiouat, M. (2018). Agent-based co-modeling of information society and wealth distribution. *International Journal of Advanced Computer Science and Applications*, 9(11), 201-206.

doi: https://doi.org/10.14569/IJACSA.2018.091129

Zaher, T. S., & Kabir Hassan, M. (2001). A comparative literature survey of Islamic finance and banking. *Financial Markets, Institutions & Instruments, 10*(4), 155-199. doi: https://doi.org/10.1111/1468-0416.00044 Zou, G., Gil, A., & Tharayil, M. (2014). An agent-based model for crowdsourcing systems. In *Proceedings of the Winter Simulation Conference 2014* (pp. 407-418). IEEE, Savanah. doi: https://doi.org/10.1109/WSC.2014.7019907

1 Appendix: Simulation results under changes of the initial values of the model parameters

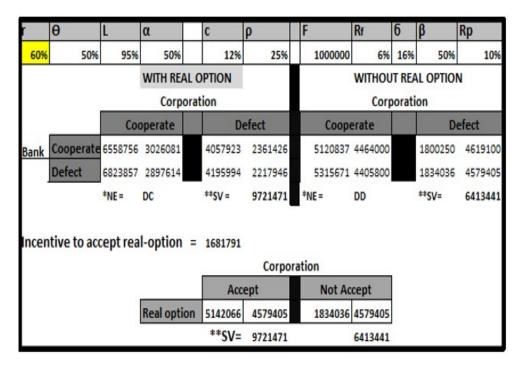
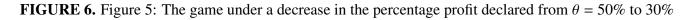


FIGURE 5. The game under an increase in the project-profit-ratio from r=35% to 60%

r	θ	L	α	C	ρ	F	Rf	6	β	Rp			
35%	30%	95%	50%	12%	25%	1000000	6%	16%	50%	10%			
			WITH REAL	OPTION		WITHOUT REAL OPTION							
			Corpora		Corporation								
		Co	operate	D	efect	Соор	erate		D	efect			
	Cooperate	3828071	1427605	2124956	641255	3165839	2089837		433467	2332744			
Bank	Defect	3973933	1345979	1969620	528396	3276131	2043781		187564	2310435			
		*NE =	DC	**SV =	5319912	*NE =	DD		**SV=	2497999			
Incer	ntive to acc	cept rea	I-option =	964456	Corpor	ration							
				Acc	ept	Not Ad	cept						
	Real option				2310435	187564	2310435						
			3	**SV=	5319912		2497999						

300



r	θ	L	α		С	ρ		F	Rf	6	β	Rp		
35%	50%	95%	50%		7%	25%		1000000	6%	16%	50%	10%		
WITH REAL OPTION Corporation								WITHOUT REAL OPTION Corporation						
2		Coo	operate		De	efect		Сооре	erate	50	Defect			
	Cooperate	<mark>481884</mark> 9	1551658		2805872	981685		3826357	25 <mark>44</mark> 150		1140649	2646909		
Bank	Defect	5007769	1453023		2916763	855001		3965335	2495438		1161119	2610645		
		*NE =	DC		**SV =	6460792		*NE =	DD		**SV=	3771764		
Incer	ntive to acc	cept rea	l-option	=	1157622	Corpor	ra	tion		8				
				Acc	ept		Not Ac	cept						
			Real optio	on	3850147	2610645		1161119	2610645					
					**SV=	6460792			3771764					

FIGURE 7. The game under a decrease in the corporate manager's opportunity cost from c=12% to 7%

r	θ	L	α		С	ρ		F	Rf	б	β	Rp	
35%	50%	95%	50%		12%	15%		1000000	6%	16%	50%	10%	
	4.0		WITH REA	PTION	1			WITHOU	T REA	L OPTIO	N		
			Corp	ion		Corporation							
5		Co	operate	e - 1	D	efect		Сооре	erate	as 19	Defect		
	Cooperate	4057651	1148203		2355869	650390		3116017	2089837		786450	2219809	
Bank	Defect	4256895	1050653		2475640	527986		3263467	2043781		815694	2187932	
		*NE =	DC		**SV =	5307548		*NE =	DD		**SV=	3003626	
Incer	ntive to acc	ept rea	l-option	=	1137279	Corpo	ra	tion		3			
					Acc	ept		Not Ac	cept				
	Real option					2187932		815694	2187932				
					**SV=	5307548			3003626				

FIGURE 8. The game under a decrease in the bank's opportunity cost from ρ =25% to 15%

r	θ	L	α	С	ρ	F	Rf	6	β	Rp		
35%	50%	95%	50%	12%	25%	200000	6%	16%	50%	10%		
			WITH REA		WITHOUT REAL OPTION							
			Corpo	ration			Corp	oorati	on			
2		Cod	operate _	D	efect	Соор	erate		Defect			
	Cooperate	7656143	2855210	4489452	2231465	6331678	4179675		2281298	4439619		
Bank	Defect	7947867	2691958	4653064	2045039	6552262	4087562		2322238	4375865		
		*NE =	DC	**5V =	10639825	*NE =	DD		**SV=	6698103		
Incer	ntive to acc	cent rea	l-ontion	= 1683907								
incer		cpered	r option	- 1005507	Corpor	ration						
				Acc	10	2,200,220,000		1				
			Same and and	-	ept		Not Accept					
			Real optio	n 6263960	4375865	2322238	4375865					
				**SV=	10639825		6698103					

r	θ	L	α	(С	ρ	F		Rf	б	β	Rp	
35%	50%	95%	50%		12%	25%		1000000	2%	16%	50%	10%	
and a			WITH REA	LOF	TION				WITHOU	T REA	L OPTIO	N	
			Corpo	on				Corp	orati	on			
		Coo	operate	10	Defect			Соор	erate		Defect		
	Cooperate	3765212	1448558		2209412	1151046		3123933	2089837		1140649	2219809	
Bank	Defect	3907697	1368057		2289111	1059940		3231973	2043781	2 88	1161119	2187932	
		*NE =	DC	4	**SV =	5275754	*	NE =	DD		**5V=	3349051	
Incer	ntive to acc	cept rea	l-option	=	819875	Corpor	ratio	on					
					Acc	ept		Not Ac	cept				
			on i	3087822	2187932		1161119	2187932					
					**SV=	5275754			3349051				

FIGURE 10. The game under a decrease in the risk free rate from $R_f = 6\%$ to 2%

r	θ	L	α	С	ρ	F	Rf	б	β	Rp
35%	50%	95%	50%	12%	25%	1000000	6%	30%	50%	10%
			WITH REAL	OPTION			WITHOU	IT REA	AL OPTIO	N
			Corpora	ation			Cor	oorati	ion	
		Cod	operate	D	efect	Сооре		Defect		
	Cooperate	3793354	1439177	2238717	1121741	3142694	2089837		1140649	2219809
Bank	Defect	3941330	1356846	2321428	1027623	3254395	2043781		1161119	2187932
		*NE =	DC	**5V =	5298176	*NE =	DD		**5V=	3349051
Incer	ntive to acc	cept rea	I-option =	831086	Corpor	ation				
				Acc	ept	Not Ac	cept			
			Real option	3110244	2187932	1161119	2187932	1		
			Second States	**SV=	5298176		3349051			

FIGURE 11. The game under a increase in the volatility of return from θ =16% to 30%
