

The Hoyle Family: break-up measurements to probe α -condensation in light nuclei

SMITH, Robin <<http://orcid.org/0000-0002-9671-8599>>, BISHOP, Jack, HIRST, Joel, KOKALOVA, Tzany and WHELDON, Carl

Available from Sheffield Hallam University Research Archive (SHURA) at:

<https://shura.shu.ac.uk/25924/>

This document is the Published Version [VoR]

Citation:

SMITH, Robin, BISHOP, Jack, HIRST, Joel, KOKALOVA, Tzany and WHELDON, Carl (2020). The Hoyle Family: break-up measurements to probe α -condensation in light nuclei. SciPost Physics Proceedings, 3 (030). [Article]

Copyright and re-use policy

See <http://shura.shu.ac.uk/information.html>

The Hoyle Family: break-up measurements to probe α -condensation in light nuclei

Robin Smith ^{1,2*}, Jack Bishop ³, Joel Hirst ¹, Tzany Kokalova ⁴ and Carl Wheldon ⁴


¹ Faculty of Science, Technology and Art, Sheffield Hallam University, Sheffield, S1 1WB, UK

² The LNS at Avery Point, University of Connecticut, Groton, CT 06340-6097, USA

³ Cyclotron Institute, Texas A&M University, College Station, TX 77843, USA

⁴ School of Physics and Astronomy, University of Birmingham, Edgbaston, B15 2TT, UK

★ Robin.Smith@shu.ac.uk



*Proceedings for the 24th edition of European Few Body Conference,
Surrey, UK, 2-6 September 2019
doi:[10.21468/SciPostPhysProc.3](https://doi.org/10.21468/SciPostPhysProc.3)*

Abstract

The ^{12}C Hoyle state is a candidate for α -condensation, due to its large volume and α -cluster structure. This paper discusses precision break-up measurements and how they can elucidate α -condensate structures. Two experiments are discussed in detail, firstly concerning the break-up of ^{12}C and then the decays of heavier nuclei. With more theoretical input, and increasingly complex detector setups, precision break-up measurements can, in principle, provide insight into the structures of states in α -conjugate nuclei. At present, such searches have not delivered evidence for α -condensation in ^{12}C or ^{16}O .



Copyright R. Smith *et al.*

This work is licensed under the Creative Commons

[Attribution 4.0 International License](https://creativecommons.org/licenses/by/4.0/).

Published by the SciPost Foundation.

Received 12-11-2019

Accepted 05-12-2019

Published 26-02-2020

doi:[10.21468/SciPostPhysProc.3.030](https://doi.org/10.21468/SciPostPhysProc.3.030)



Check for
updates

Contents

1	Introduction	2
2	The THSR wave function	2
3	Precision break-up measurements	4
3.1	Carbon-12	4
3.2	Oxygen-16	9
4	Conclusions and outlook	11
	References	11

1 Introduction

The Hoyle state in carbon-12 is considered royalty in the world of nuclear physics. This prestige originates from the crucial role it plays during helium burning, facilitating the production of ^{12}C through the triple- α process [1]. The Hoyle state has been studied extensively both experimentally and theoretically. The resonance parameters, such as Γ_{rad} and Γ_{α} , are now mainly well constrained and its role in stellar nucleosynthesis well understood.

Despite this, the *structure* of the Hoyle state is still hotly debated. Owing to its astrophysical role, it is intuitive to think that this particular state in ^{12}C could, to some level, consist of α -particle clusters, whereby the important degrees of freedom are those of α -particles, rather than individual nucleons. This is now generally accepted to be the case, however, the exact details of the α interactions and the extent to which their underlying fermion structures play a role is not yet fully understood.

The proposed structure of the Hoyle state has had input from other areas of Physics. Since the discovery of atomic Bose-Einstein condensation in 1995 [2], there has been much speculation about whether similar phenomena may occur in atomic nuclei. The possibility of α -particle condensation in infinite matter has previously been theoretically investigated [3] and it was found to be possible at low densities (below a fifth of the nuclear saturation density). The case of finite nuclear systems was approached in a flagship 2001 paper by Tohsaki, Horiuchi, Schuck and Röpke (THSR) [4], who concluded that such a condensate state could exist in light α -conjugate nuclei at energies around the α -decay threshold. This theoretical approach has played a leading role in the description of near-threshold states in α -conjugate nuclei for nearly 20 years. However, despite overwhelming theoretical backing, experimental evidence for α -particle condensation is lacking.

This paper reviews two experimental studies, utilising precision break-up measurements, to examine evidence for α -condensates in a range of nuclei. Experimental and theoretical difficulties in performing the measurements and interpreting the results are covered.

2 The THSR wave function

The relatively simple Alpha Cluster Model of Brink [5–7] was refined in 2001 by Tohsaki, Horiuchi, Schuck and Röpke (THSR) [4]. They concluded that for states in ^{12}C with large radii, corresponding to large average α - α separations, the α -particles may retain their bosonic identities and produce the equivalent of a Bose-Einstein condensate. The form factor for inelastic electron scattering from ^{12}C has indicated that the volume of the Hoyle state may be up to four times larger than the ground state [8–11]. Under these conditions, the antisymmetrisation of the wave function will have a weaker effect than on the more compact ground state. In this case, there is a possibility that the larger system could be described, to a good approximation, as a system of three bosons. The THSR wave function explores this possibility and is constructed as an antisymmetrised product of α -particle wave functions as

$$\Phi_{3\alpha} = \mathcal{A} \prod_{i=1}^3 \phi_{ai}(\vec{r}_{1i}, \vec{r}_{2i}, \vec{r}_{3i}, \vec{r}_{4i}). \quad (1)$$

The above construction is for 12 nucleons grouped into three quartets described by ϕ_{ai} . The variables \vec{r}_{1i} etc. denote the coordinates for each nucleon in the i^{th} quartet. The wave functions of each α -particle are given as

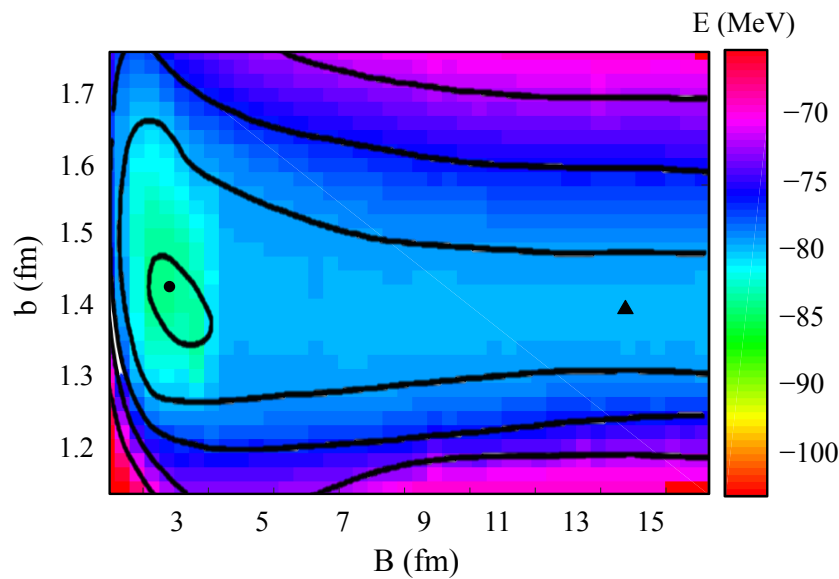


Figure 1: Contour map of the energy surface $E_{3\alpha}(B, b)$ for ^{12}C . The colour map and contour lines denote the binding energies. Data and formulation were obtained from reference [4]. The circle represents the minimum in the energy surface and the triangle marks a saddle point.

$$\phi_{ai}(\vec{r}_1, \vec{r}_2, \vec{r}_3, \vec{r}_4) = e^{\frac{-\vec{R}^2}{B^2}} \exp\left\{\frac{-[\vec{r}_1 - \vec{r}_2, \vec{r}_1 - \vec{r}_3 \dots]^2}{b^2}\right\}, \quad (2)$$

where \vec{R} represents the centre-of-mass coordinate for the quartet. As can be seen, the wave function of each quartet is simply a Gaussian wave packet, spatially modulated by the $\exp^{-\vec{R}^2/B^2}$ term. The parameter, b , controls the size of each quartet, as in the Brink Alpha Cluster Model, but B is an additional parameter that controls the size of the common Gaussian distribution of the whole nuclear wave function. In the limit that $B \rightarrow \infty$ then the antisymmetrisation \mathcal{A} has no effect and equation 2 simply becomes the product of Gaussians wave packets — a gas of free α -particles.

Possible structures of the nucleus are explored by performing a variational calculation, over the b and B parameters. The energy surface in this two parameter space is evaluated as $\langle \Phi_{3\alpha} | \hat{H} | \Phi_{3\alpha} \rangle$, where the Hamiltonian consists of the kinetic energy, Coulomb energy, and an effective nuclear interaction potential. Various potentials have been used, which give broadly the same features in the energy surfaces. Potentials are chosen that well-reproduce the binding energy and radius of the α -particle and the α - α scattering phase shifts. The resulting energy surface for ^{12}C , calculated with the F1 nuclear interaction [12], is given in figure 1. Equivalent surfaces have been determined for other α -conjugate nuclei, ^8Be , ^{16}O and ^{20}Ne .

In the case of ^{12}C , the minimum in the potential energy surface, denoted by the circle in figure 1, corresponds closely to the ground state binding energy. The corresponding b and B values at this minimum reproduce the size of the α -particle and the compact ground state of ^{12}C . From the minimum, a ridge is seen extending out towards large values of B . The ridge has a saddle point at ($b \approx 1.4$ fm, $B \approx 14$ fm) and has an energy approaching that of the 3α threshold. It is thought that this saddle point, indicated by the triangle in figure 1, helps to stabilise a state in ^{12}C at much larger B values than the ground state. This point could be identified as the Hoyle state given its energy and known large volume compared with the ground state of ^{12}C . Similar features are seen for other α -conjugate nuclei. Therefore,

the existence of excited states in these nuclei, with very large volumes compared with the ground states, has been postulated. Given their large volumes, it was proposed that these could correspond to α -condensate-type states, with structures well approximated as gases of free α -particles.

One way to explore the possibility of an α -condensate-type state arising from the THSR approach is to decompose the calculated Hoyle-state wave function into the single α -particle orbitals. In agreement with the α -condensate picture, the α -particle occupation probabilities for the ground and Hoyle state are very different [13]. There is a 70% overlap of the Hoyle state THSR wave function with three α -particles in the lowest 0s-orbital, meaning that the Hoyle state is well approximated by the ideal Bose gas picture. Conversely, the ground-state of ^{12}C is strongly fragmented across s , d and g levels, consistent with the shell model. It should be reiterated here that the THSR approach does not advocate that the Hoyle state is a pure α -condensate; the fact that there is a 30% contribution from other orbitals than the 0s indicates that the Pauli Exclusion Principle still plays a significant role.

3 Precision break-up measurements

One commonly quoted way to experimentally probe the structure of the Hoyle state is to measure the charge distribution through inelastic electron scattering [8–11]. As mentioned in section 2, a key prediction of the THSR model is that an α -condensate-type state only occurs for volumes much larger than that of the ground state. Therefore, measuring the overlap between the ground and Hoyle states should be a sensitive probe of their structures. Based its excellent fit to the experimental data, it appears that the THSR model well describes the structures of the ground and Hoyle states of ^{12}C . Remarkably, this excellent fit is obtained with no tuneable parameters. However, only so much weight can be given to a single observable.

Precision break-up measurements of the Hoyle state into three α -particles should provide a complimentary way to determine the nature of this state. In 2006, Tz. Kokalova and colleagues [14] concluded that the branching ratios for various decay channels of a nuclear state could provide direct signatures for α -condensation. The decay of a possible α -condensed state will consist of a variety of decay modes. Heavier nuclei have more open channels, but for the Hoyle state, this is limited to:



If the decaying nuclear state is an α -condensed state, all of the α -clusters occupy the same 0s orbit. This means that any partitioning of the nucleus into subsystems, which are also α -condensed states, is possible, and should be equally probable. Therefore, in the case of ^{12}C , channels (3) and (5) should be equally probable, since the ${}^8\text{Be}_{0_1^+}$ is thought to be an α -condensate. This means that the experimentally measured channel widths/branching ratios will be determined only by the phase space available for each decay and the penetrability through the Coulomb barrier.

3.1 Carbon-12

Much experimental effort has been devoted to measuring the 3α direct decay width of the Hoyle state in recent years [15–18]. The current section focuses on the data of reference [16], first published as a letter in 2017. A major issue in determining the 3α direct decay width is

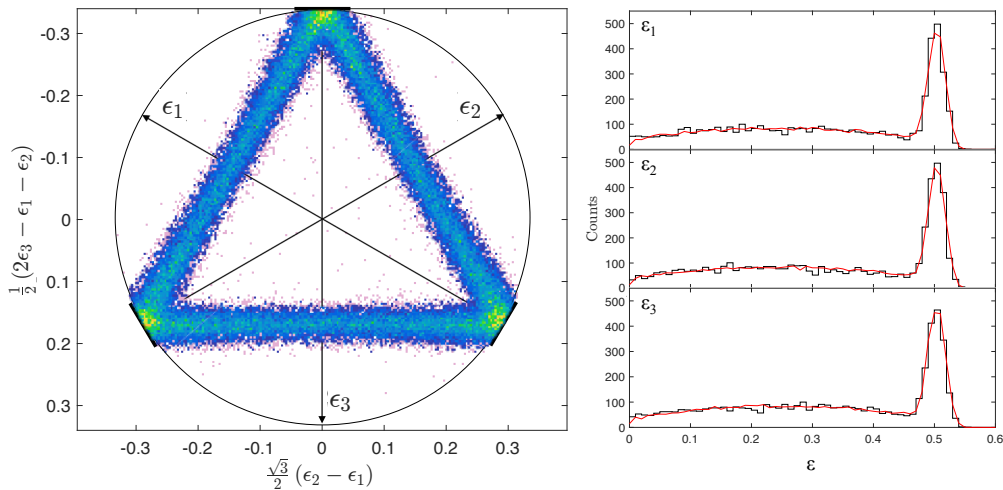


Figure 2: Hoyle state decay data from references [16] and [26]. Right panel: Histograms of α -particle fractional energies. Left panel: α -particle fractional energies plotted as a Dalitz plot.

that the phase space for direct decay (5) is so much smaller than for the sequential decay (3). The phase spaces are calculable using the Fermi breakup model [19] and the direct decay is suppressed by a factor of 10^3 relative to the sequential decay. At present, an upper limit of 0.0019% has been placed on the 3α direct decay branching ratio, utilising around 2×10^4 Hoyle state decay events [18].

In such experiments, a beam of particles, such as α -particles, inelastically scatter from a ^{12}C target, populating the Hoyle state in the recoiling carbon nucleus. Transfer reactions have also been used [17]. The excited ^{12}C then decays into three α -particles, which hit position-sensitive silicon strip detectors. For this type of experiment, the sequential and direct decay channels are separated by examining the relative energies of the three α -particles in the final state. To further complicate the problem, since the Hoyle state is only 380 keV above the 3α threshold, after the decay, these three α -particles have very similar energies. Silicon charged-particle detectors typically have an absolute energy resolution of 30–50 keV, meaning that differentiating between the three α -particles using such detectors can be difficult. An alternative approach is to measure the decay of the Hoyle state in a Time Projection Chamber (TPC) such as those in references [20–22]. In these cases, the relative angles between the three α -particles could be used to differentiate the two decay channels. Experimental work using this approach is ongoing.

In the typical analysis approach, the relative energies of the three α -particles are examined using a Dalitz plot. In the centre-of-mass of the decaying ^{12}C , the *fractional energies* of the α -particles, $\epsilon_{\alpha_i} = E_{\alpha_i}/E_{\text{tot}}$, should all sum to unity. This restriction on the sum of the three fractional energies allows them to be plotted on a two-dimensional symmetric Dalitz plot [23]. The construction of a symmetric Dalitz plot is described in detail in reference [24]. For the decay of the Hoyle state, the decay kinematics dictate that the first emitted α -particle carries away a fixed amount of energy (around 1/2 of the total available) and the remaining energy is shared between the other two α -particles. This means that sequential decays appear as a *triangle* on the Dalitz plot. A subset of the experimental data from reference [16] are shown in figure 2. The right panel shows three 1D histograms of α -particle fractional energies and the left panel shows the same data plotted as a Dalitz plot.

Higher-dimensional Dalitz plots are also possible, in order to examine the $N\alpha$ decays of ^{16}O and heavier nuclei, although such analyses have not yet been performed. However, a

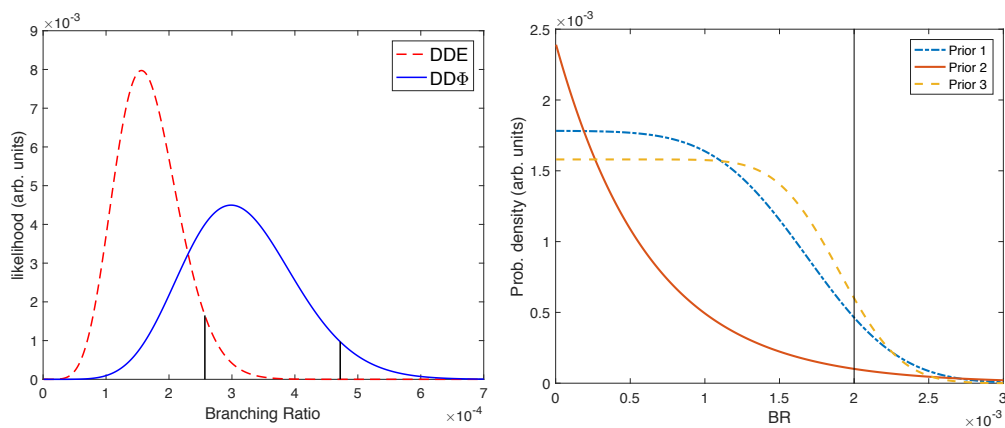


Figure 3: Left panel: Likelihood distribution as a function of the direct decay branching ratio. The solid blue line shows the likelihood distribution for a direct decay with equal probabilities to the entire phase space. The red dashed line shows the distribution for a direct decay to equal α -particle energies. Right panel: Various prior distributions used in the Bayesian analysis.

three-dimensional Dalitz plot has previously been used in atomic physics to understand 4-body atomic break-up processes [25].

As can be seen in the left panel of figure 2, the vast majority of data lie on a triangle, indicating a dominant sequential decay, as expected from the relative phase spaces. A small number of counts beyond this triangle can be seen, which could correspond to direct decays. Other alternatives are experimental backgrounds, such as event mixing or mis-assigning hit positions of the α -particles on the detectors. To explore the relative amounts of sequential and direct decay, high statistics Monte-Carlo simulations of the experiment were performed, which included background effects. Each decay type — sequential and direct — were simulated, and the resulting Dalitz plot distributions were compared with the experimental data, as a function of the direct decay branching ratio.

The extracted branching ratio from this analysis is clearly sensitive to the exact direct decay model that was simulated, and this will be discussed more later. However, the standard approach is to model an equal probabilities decay to anywhere in the available phase space. This decay type is typically denoted as $DD\Phi$. Such a decay corresponds to a flat distribution of points inside the kinematically allowed circular region of the Dalitz plot (indicated in figure 2). The theoretical distributions, simulated through Monte-Carlo, were fit to the data using a frequentist approach and further details are given in references [16] and [26]. With a 3α direct decay branching ratio of 0%, a χ^2/dof value of 1.08 was obtained, close to the 50% confidence level (C.L.). The branching ratio was increased and the χ^2 value moved beyond the 95% (2σ) C.L. at a value of 0.0470%. The upper limit for the direct decay branching ratio was thus placed at 0.0470% (4.70×10^{-4}). This information is captured by the blue likelihood distribution in the left panel of figure 3. The vertical black line indicates the 2σ C.L.

A complementary Bayesian approach was also used to extract an upper limit for the branching ratio. The Bayesian approach rightly asserts that we should not treat the direct 3α decay branching ratio of the Hoyle state as a completely unknown parameter, since a measurement previous to the experiment in question had set an upper limit for direct decay of 0.2%, at the 95% C.L. [15]. Therefore, we know with 95% confidence that the branching ratio is less than 0.2%. The idea behind the Bayesian analysis was to combine the previous results with the latest experimental measurements in order to better constrain the direct decay branching ratio. This is achieved by defining a prior likelihood distribution for the branching ratio that satisfies

Table 1: Branching ratio upper limits for various direct decay mechanisms. Uncertainties are due to the choice of prior distribution in the Bayesian analysis.

	95% C.L.	99.5% C.L.	95% C.L. (Bayesian)	99.5% C.L. (Bayesian)
DD Φ	4.7×10^{-4}	5.8×10^{-4}	$(4.65 \pm 0.05) \times 10^{-4}$	$(5.67 \pm 0.1) \times 10^{-4}$
DDE/DDP ²	2.57×10^{-4}	3.2×10^{-4}	—	—
DDL	3.8×10^{-5}	6.4×10^{-5}	—	—

the statistical analysis of reference [15]. Specifying the prior distribution is a controversial topic, due to the obvious influence it has on the result. However, in this work, the result was seen to be fairly insensitive to the choice of prior distribution. The prior distributions used in this analysis are shown in the right panel of figure 3. The Bayesian analysis is built on Bayes's Theorem, which states, in the context of this work

$$P(BR|X) = \frac{P(X|BR)P(BR)}{P(X)}. \quad (6)$$

Here, the desired quantity, $P(BR|X)$, represents the probability of a particular branching ratio, BR , given the data, X . The $P(X|BR)$ represents the probability of obtaining data, X , given a certain value of the BR , which may be identified as the standard likelihood distribution, shown in the left panel of figure 3. The $P(BR)$ is the aforementioned prior likelihood distribution for the branching ratio. The $P(X)$ factor is adjusted such that the distribution $P(BR|X)$ is normalised to unity. Utilising this method, a slightly lower branching ratio of 0.0465% (4.65×10^{-4}), was obtained. We advocate that future experimental analyses utilise a similar Bayesian approach.

As previously mentioned, the result is highly sensitive to the simulated direct decay model. An equal probabilities decay to the phase space is typically utilised, but other models do exist. One is the DDE direct decay model, where the α -particles are emitted with equal energies. This corresponds to the point at the centre of the Dalitz plot. We have previously argued that this cannot always be the case [26]; due to the finite size of the decaying Hoyle state, Heisenberg's position-momentum uncertainty principle will smear the kinetic energies of the emitted α -particles. Another direct decay type is the DDL model. Time-dependent Hartree-Fock calculations [27] have demonstrated that a linear chain state of three α -particles in ^{12}C can be produced through the triple- α process. However, a stable configuration only occurs if the third α strikes the ^8Be with a small impact parameter along the direction of ^8Be deformation. It is natural then to conclude that during the decay of the Hoyle state, if it is indeed a linear chain of α -particles, that they would be emitted from the nucleus in a collinear way. This type of decay corresponds to points on the outer edge of the Dalitz plot. A final model, developed in references [16] and [28], is called DDP² (Direct Decay Phase space + Penetrability). This model accounts for the changing 3α decay penetrability depending on the relative energies and directions of the α -particles as they tunnel from the nucleus. Its similarity in results to an R -matrix model of the direct decay have previously been noted [29]. In this model, it is calculated that the Coulomb barrier for an equal energies DDE decay is significantly lower than for a collinear DDL decay. Therefore, the phase space distribution of α -particle energies should be non-uniform and peaked towards the centre of the Dalitz plot. Upper limits on the direct decay BR for each model are summarised in table 1.

Surprisingly, there are very few theoretical predictions of the direct decay branching that can be compared with the experimental data. In 2014, Ishikawa utilised a full three-body quantum mechanical formulation to study the decay of the Hoyle state [30]. In that work, the Hoyle

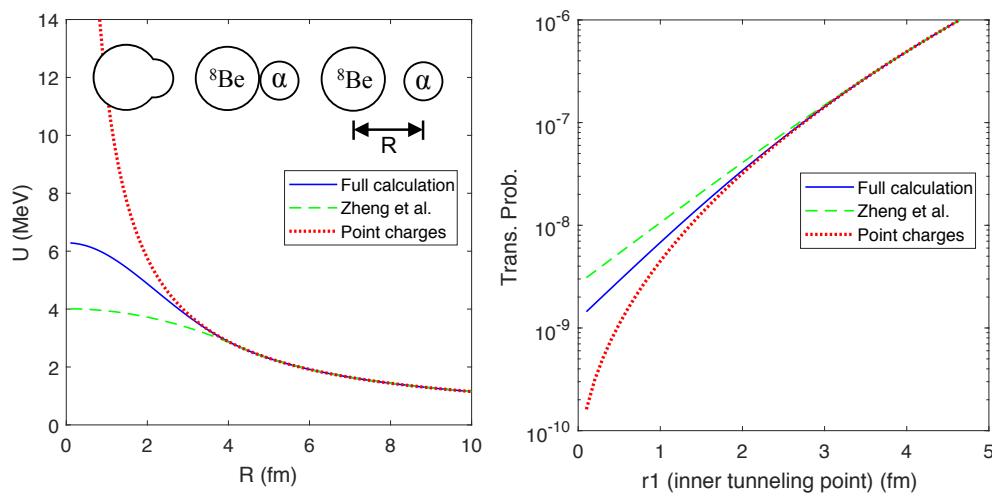


Figure 4: Left panel: Comparison between Coulomb potentials commonly utilised in tunnelling calculations. The dotted line shows the Coulomb interaction between point charges, the dashed line shows the potential quoted in references [32,33], and the solid line shows the full calculation. Right panel: The transmission probability as a function of r_1 , the inner separation at which the $^8\text{Be} + \alpha$ tunnel from. Calculations by J. Hirst.

state was treated as a system of three bosonic α -particles, thus reflecting an α -condensate-type structure. Ishikawa concluded that the direct decay contributes at a level lower than 0.1%. The latest experimental measurements [18] reject a direct decay contribution $> 0.019\%$, which is an order of magnitude lower than this prediction.

A simple approach to theoretically determining the BR is to evaluate the relative sequential and direct decay widths using tunnelling calculations. References [16] and [28] present WKB calculations for the 2-body and 3-body decays, which calculate the BR to be around 0.06%. This is higher than the current experimental upper limit. In this model, the Coulomb barrier is treated as that of point charges that tunnel out from the channel radius. This method utilises the PeTA WKB code [31], which Monte-Carlo samples the allowed phase space to calculate an average Coulomb penetration factor.

In a similar approach, Zheng et al. [32] performed WKB calculations of tunnelling through a Coulomb potential. However, they used the Gamow prescription, which neglected the nuclear potential. Inclusion of a nuclear interaction would modify the results, as this strongly influences the barrier shape. A branching ratio of 0.0036% was calculated; considerably below current experimental limits. However, in their paper, they only consider DDE-type decays because “We expect a change less than a factor of 2 [by] adding more configurations”. In contrast to this, the 3α phase space distributions calculated in references [29] and [28] demonstrate a large dependence of the barrier transmission probability on the relative energies/orientations of the three α -particles. Furthermore, the Coulomb interaction chosen by Zheng et al. was modified to reflect the potential energy of two overlapping, uniformly charged spheres, parameterised for a 2-body decay as

$$U(R) = \frac{Z_a Z_b e^2}{2(R_a + R_b)} \left(3 - \frac{R^2}{(R_a + R_b)^2} \right) \quad (R \leq R_a + R_b) \quad (7)$$

$$= \frac{Z_a Z_b e^2}{R} \quad (R > R_a + R_b), \quad (8)$$

where Z_i and R_i are the charges and radii of each fragment, and R is the separation between

their centres. This is a commonly used potential and can also be found quoted in reference [33]. However, we demonstrate that this is incorrect. The left panel of figure 4 shows this potential as a green dashed line, for the decay of ^{12}C into $^8\text{Be} + \alpha$. The solid blue line shows the correct potential for the system, determined computationally by integrating over the charge distributions of two overlapping spheres. The difference between the two models is small at the channel radius, but becomes more significant as the two objects overlap. Due to this difference, the barrier transmission probabilities, calculated with WKB, vary significantly as shown in the right panel of figure 4. The difference is largest as the inner tunnelling point tends to zero (Gamow limit). We therefore encourage the calculations of [32] to be performed with the correct potential, although this will probably give a small correction to the result.

In summary, experiments to measure a 3α direct decay width of the ^{12}C Hoyle state are reaching the limits of what is feasible with current technologies. At present, the only way to improve the situation is by running longer experiments and gaining higher statistics. Experiments utilising TPC detectors, rather than silicons, are underway, but the same problem remains. Additionally, in these systems, scattering of the very low-energy α -particles in the gas is an issue. At the same time, theoretical descriptions of the break-up process require further work. We have highlighted issues with the simplistic tunnelling models currently used to evaluate the approximate branching ratio. The THSR and FMD models accurately predict some experimental observables. Can they predict the direct decay branching ratio?

3.2 Oxygen-16

As stated earlier, theoretical investigations of the Hoyle state in ^{12}C have established that it is well approximated as a dilute gas-like state of three α -particles. Subsequently, there is no reason why there should not exist a whole family of Hoyle analogue states in heavier nuclei. Thankfully, much like the British royal family, such states have a rather small gene pool; they are restricted to α -conjugate nuclei such as ^{16}O , ^{20}Ne , ^{24}Mg etc. and have been predicted to have a maximum mass corresponding to ^{40}Ca [34].

For heavier $N\alpha$ systems, one can again look to break-up measurements as signatures of α -condensation. Of particular interest is the 15.1 MeV 0_6^+ state in ^{16}O , which has previously been measured in the α_0 and α_1 channels [35]. However, the contribution from other states around this energy region is still not well understood and this state has not yet been conclusively demonstrated to correspond to a clustered state. An ideal demonstration of the clustered nature, and in particular of the α -condensate nature would be to observe an enhanced sequential α -particle emission from one α -condensate state to another. To do this, a high-energy compound nucleus reaction $^{12}\text{C}(^{16}\text{O}, ^{28}\text{Si}^*)$ was employed at beam energies of 160, 280 and 400 MeV, to populate a wide range of states in ^8Be to ^{28}Si [36]. By looking at the complete decay to a 7 α -particle final state, a direct search for $N\alpha$ condensate states was performed by examining their complete dissociation into an $N\alpha$ -particle final state.

It was demonstrated that due to the effect of the Coulomb barrier in the decay of $^{16}\text{O}^* \rightarrow 4\alpha$, this decay mode is suppressed up until ~ 18 MeV (in agreement with previous experiments [37–41]). This means that even with the reduced Coulomb barrier from a dilute 0_6^+ state, the decay of this state into 4α is heavily suppressed. As such, this characteristic decay mode cannot be identified [42]. There was no evidence of a state at 15.1 MeV in the 4α channel (see figure 5), in agreement with some previous results [43] and disagreeing with others [44]. In the previous study that claimed to find the state [44], no evidence of the effect of the Coulomb barrier was seen in the excitation function, which suggests that mismatched α -particles, poor energy resolution and low statistics may be responsible for the observed yield. Additionally, a second measurement at lower energy did not see a peak in the same location.

In the $^{12}\text{C}(^{16}\text{O}, ^{28}\text{Si}^*)$ study [36], to overcome the limitations of the 4α penetrability, populating this state in the $^{12}\text{C}(^{16}\text{O}, ^{12}\text{C}(0_2^+))^{16}\text{O}^*$ reaction was attempted, by reconstruct-

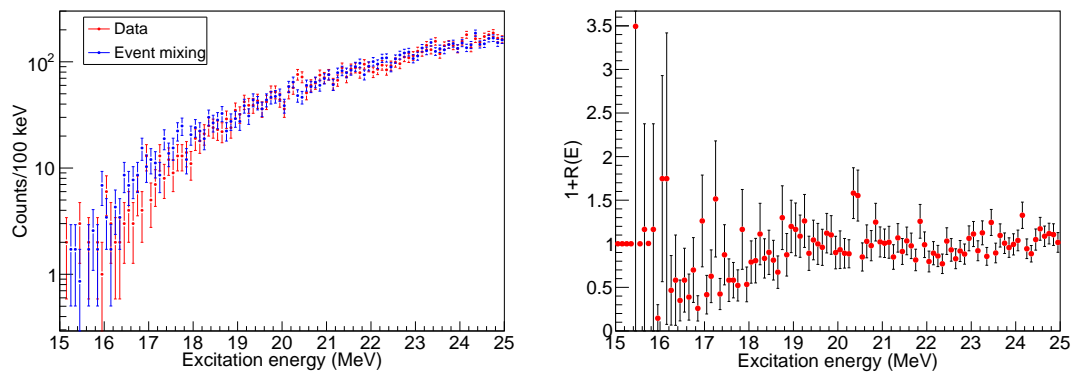


Figure 5: Left panel: ^{16}O excitation energy reconstructed from 4 α -particles in the $^{12}\text{C}(^{16}\text{O}, 4\alpha)$ channel, with a beam energy of 160 MeV. The data (red) are compared to the mixed events (blue) [45]. The mixed events describe the data down to 15 MeV very well. The small number of counts observed around 15 MeV can therefore be assigned to uncorrelated α -particles. Right panel: Correlation function of the plot on the left where the ratio of the data to the event mixed data are taken. Any resonances would deviate strongly from unity. While a large correlation value can be seen at small excitation energy (15.5 MeV), the errors demonstrate this is most likely a statistical fluctuation. As such there is no evidence for a state here in the 4α channel.

ing the $^{16}\text{O}^*$ from measuring the $^{12}\text{C}(0_2^+)$. From the compound nucleus, if one decay product ($^{12}\text{C}(0_2^+)$) is produced which is heavily clustered, one would expect the other decay product to also be preferentially populated by heavily-clustered states. There was no evidence of the population of a state around 15 MeV using this technique.

As discussed above in section 3.1, one may also identify an α -condensate state by verifying the equivalency of all the α -condensate decay modes. To test for evidence of α -condensates at higher energies in ^{28}Si , the Fermi breakup model was used to calculate the expected yields of 8 different partitions to α -condensate states. While this model ignores the penetrability, which has a small effect due to the large relative energy above the barrier, it was shown that the seen experimental yields were not commensurate with an α -condensate. Additionally, the Fermi breakup results were used in conjunction with an extended Hauser Feshbach calculation to investigate the role of sequential decay against multi-particle decay. Previous experiments [46] have claimed that a larger-than-expected α -multiplicity from the compound nucleus is indicative of α -condensation in much heavier systems (^{56}Ni).

It was demonstrated that while the predicted α -particle multiplicities from the Hauser Feshbach calculation cannot explain the experimentally observed yields at the three different energies, the Fermi breakup model calculations also incorrectly predicted a peak α -particle multiplicity of 4-6 as the beam energy increased. The results of this work therefore do not see any signatures of α -condensates and also highlight the importance of understanding the reaction mechanisms involved. The Coulomb barrier suppression is very restrictive for the nuclei studied. Moving to heavier systems where such an α -condensate is lightly bound (e.g. ^{40}Ca), observing the complete dissociation in a “Coulomb explosion” may present the clearest observable of α -condensation in heavy systems [34].

4 Conclusions and outlook

Theoretical investigations have established that the Hoyle state is well approximated as a dilute gas-like α -condensate. The appropriateness of the THSR approach in describing the Hoyle state is demonstrated by how well the inelastic form factor for transitions between the ground and Hoyle is reproduced compared with the experimental data. This is a clear indication that the Hoyle state has a large volume, approaching the conditions required for α -particle condensation.

A complementary way to probe the state's α -condensate nature is to show the equivalence between decays to other condensate states; the decay widths for a condensate state should depend entirely on the phase space and Coulomb barrier penetrability for each channel. An upper limit on the direct 3α decay branching ratio of 0.019% has recently been experimentally measured but further theoretical work is needed in order to interpret this result. In ^{16}O , the form factor for transitions from the ground state to the 15.1 MeV 0_6^+ state has not been measured. This measurement is needed since break-up measurements through the characteristic 4α final state [36, 43, 44] are inconclusive. Beyond oxygen, a high-multiplicity study into the decay of high energy states in ^{28}Si [36] assessed the equivalency of all the α -condensate decay modes. The results of this work did not provide signatures of α -condensate states.

Funding information This work was funded by the United Kingdom Science and Technology Facilities Council (STFC) under grant number ST/L005751/1 and by the U.S. Department of Energy, Office of Science, Office of Nuclear Physics grants DE-FG02-94ER40870

References

- [1] D. Jenkins and O. Kirsebom, *The secret of life*, Phys. World **26**, 23 (2013), doi:[10.1088/2058-7058/26/02/32](https://doi.org/10.1088/2058-7058/26/02/32).
- [2] M. H. Anderson, J. R. Ensher, M. R. Matthews, C. E. Wieman and E. A. Cornell, *Observation of Bose-Einstein condensation in a dilute atomic vapor*, Science **269**, 198 (1995), doi:[10.1126/science.269.5221.198](https://doi.org/10.1126/science.269.5221.198).
- [3] G. Röpke, A. Schnell, P. Schuck and P. Nozières, *Four-particle condensate in strongly coupled fermion systems*, Phys. Rev. Lett. **80**, 3177 (1998), doi:[10.1103/PhysRevLett.80.3177](https://doi.org/10.1103/PhysRevLett.80.3177).
- [4] A. Tohsaki, H. Horiuchi, P. Schuck and G. Röpke, *Alpha cluster condensation in ^{12}C and ^{16}O* , Phys. Rev. Lett. **87**, 192501 (2001), doi:[10.1103/PhysRevLett.87.192501](https://doi.org/10.1103/PhysRevLett.87.192501).
- [5] H. Margenau, *Interaction of alpha-particles*, Phys. Rev. **59**, 37 (1941), doi:[10.1103/PhysRev.59.37](https://doi.org/10.1103/PhysRev.59.37).
- [6] D. M. Brink, in: C. Bloch (Ed.), *Proceedings of the International School of Physics Enrico Fermi, Varenna, 1965, Course 36*, Academic Press, New York (1966), p. 247.
- [7] D. M. Brink and E. Boeker, *Effective interactions for Hartree-Fock calculations*, Nucl. Phys. A **91**, 1 (1967), doi:[10.1016/0375-9474\(67\)90446-0](https://doi.org/10.1016/0375-9474(67)90446-0).
- [8] A. Nakada, Y. Torizuka and Y. Horikawa, *Determination of the deformation in ^{12}C from electron scattering*, Phys. Rev. Lett. **27**, 745 (1971), doi:[10.1103/PhysRevLett.27.745](https://doi.org/10.1103/PhysRevLett.27.745).

- [9] A. Nakada, Y. Torizuka and Y. Horikawa, *Determination of the deformation in ^{12}C from electron scattering*, Phys. Rev. Lett. **27**, 1102 (1971), doi:[10.1103/PhysRevLett.27.1102.2](https://doi.org/10.1103/PhysRevLett.27.1102.2).
- [10] I. Sick and J. S. McCarthy, *Elastic electron scattering from ^{12}C and ^{16}O* , Nucl. Phys. A **150**, 631 (1970), doi:[10.1016/0375-9474\(70\)90423-9](https://doi.org/10.1016/0375-9474(70)90423-9).
- [11] P. Strehl and Th. H. Schucan, *Study of monopole transitions in ^{12}C , ^{24}Mg , ^{28}Si , ^{32}S and ^{40}Ca by inelastic electron scattering*, Phys. Lett. B **27**, 641 (1968), doi:[10.1016/0370-2693\(68\)90303-1](https://doi.org/10.1016/0370-2693(68)90303-1).
- [12] A. Tohsaki, *New effective internucleon forces in microscopic α -cluster model*, Phys. Rev. C **49**, 1814 (1994), doi:[10.1103/PhysRevC.49.1814](https://doi.org/10.1103/PhysRevC.49.1814).
- [13] T. Yamada and P. Schuck, *Single α -particle orbits and Bose-Einstein condensation in ^{12}C* , Eur. Phys. J. A **26**, 185 (2005), doi:[10.1140/epja/i2005-10168-1](https://doi.org/10.1140/epja/i2005-10168-1).
- [14] Tz. Kokalova, N. Itagaki, W. von Oertzen and C. Wheldon, *Signatures for multi- α -condensed states*, Phys. Rev. Lett. **96**, 192502 (2006), doi:[10.1103/PhysRevLett.96.192502](https://doi.org/10.1103/PhysRevLett.96.192502).
- [15] M. Itoh et al., *Further improvement of the upper limit on the direct 3α decay from the Hoyle state in ^{12}C* , Phys. Rev. Lett. **113**, 102501 (2014), doi:[10.1103/PhysRevLett.113.102501](https://doi.org/10.1103/PhysRevLett.113.102501).
- [16] R. Smith, Tz. Kokalova, C. Wheldon, J. E. Bishop, M. Freer, N. Curtis and D. J. Parker, *New measurement of the direct 3α decay from the ^{12}C Hoyle state*, Phys. Rev. Lett. **119**, 132502 (2017), doi:[10.1103/PhysRevLett.119.132502](https://doi.org/10.1103/PhysRevLett.119.132502).
- [17] D. Dell'Aquila et al., *High-precision probe of the fully sequential decay width of the Hoyle state in ^{12}C* , Phys. Rev. Lett. **119**, 132501 (2017), doi:[10.1103/PhysRevLett.119.132501](https://doi.org/10.1103/PhysRevLett.119.132501).
- [18] T. K. Rana et al., *New high precision study on the decay width of the Hoyle state in ^{12}C* , Phys. Lett. B **793**, 130 (2019), doi:[10.1016/j.physletb.2019.04.028](https://doi.org/10.1016/j.physletb.2019.04.028).
- [19] Geant4 collaboration, Chapter 25, *Geant4 Physics Reference Manual*.
- [20] M. Gai et al., *An optical readout TPC (O-TPC) for studies in nuclear astrophysics with gamma-ray beams at $HI\gamma S^1$* , J. Inst. **5**, P12004 (2010), doi:[10.1088/1748-0221/5/12/P12004](https://doi.org/10.1088/1748-0221/5/12/P12004).
- [21] E. Koshchiiy, et al., *TexAT: Texas Active Target detector system for experiments with rare isotope beams*, Nucl. Instrum. Methods Phys. Res. A: Accel. Spectrom. Detect. Assoc. Equip. **957**, 163398 (2020), doi:[10.1016/j.nima.2020.163398](https://doi.org/10.1016/j.nima.2020.163398).
- [22] J. Bishop, et al., *State of the art measurements with TexAT*, J. Phys. Conf. Ser. **1308**, 012006 (2019), doi:[10.1088/1742-6596/1308/1/012006](https://doi.org/10.1088/1742-6596/1308/1/012006).
- [23] R. H. Dalitz, *CXII. On the analysis of τ -meson data and the nature of the τ -meson*, Lond. Edinb. Dublin Philos. Mag. J. Sci. **44**, 1068 (1953), doi:[10.1080/14786441008520365](https://doi.org/10.1080/14786441008520365).
- [24] R. Smith et al., *Breakup branches of Borromean beryllium-9*, AIP Conf. Proc. **1681**, 060003 (2015), doi:[10.1063/1.4932289](https://doi.org/10.1063/1.4932289).
- [25] M. Schulz, D. Fischer, T. Ferger, R. Moshhammer and J. Ullrich, *Four-particle Dalitz plots to visualize atomic break-up processes*, J. Phys. B: At. Mol. Opt. Phys. **40**, 3091 (2007), doi:[10.1088/0953-4075/40/15/009](https://doi.org/10.1088/0953-4075/40/15/009).

- [26] R. Smith, *Experimental measurements of break-up reactions to study alpha clustering in carbon-12 and beryllium-9*, Ph.D. Thesis, University of Birmingham (2017).
- [27] P. Stevenson, Poster: *Time-dependent exploration of 3-alpha states in ^{12}C* , 24th European Conference on Few-Body Problems in Physics (2019).
- [28] R. Smith, J. Bishop, C. Wheldon and T. Kokalova, *Theoretical approaches to the 3α break-up of ^{12}C* , J. Phys.: Conf. Ser. **1308**, 012021 (2019), doi:[10.1088/1742-6596/1308/1/012021](https://doi.org/10.1088/1742-6596/1308/1/012021).
- [29] J. Refsgaard, H. O. U. Fynbo, O. S. Kirsebom and K. Riisager, *Three-body effects in the Hoyle-state decay*, Phys. Lett. B **779**, 414 (2018), doi:[10.1016/j.physletb.2018.02.031](https://doi.org/10.1016/j.physletb.2018.02.031).
- [30] S. Ishikawa, *Decay and structure of the Hoyle state*, Phys. Rev. C **90**, 061604 (2014), doi:[10.1103/PhysRevC.90.061604](https://doi.org/10.1103/PhysRevC.90.061604).
- [31] R. Smith, PeTA version 1.0, Matlab File Exchange, 70496, accessed: 06-March-2019.
- [32] H. Zheng, A. Bonasera, M. Huang and S. Zhang, *Decay modes of the Hoyle state in ^{12}C* , Phys. Lett. B **779**, 460 (2018), doi:[10.1016/j.physletb.2018.02.040](https://doi.org/10.1016/j.physletb.2018.02.040).
- [33] M. Ismail, W. M. Seif and H. El-Gebaly, *On the Coulomb interaction between spherical and deformed nuclei*, Phys. Lett. B **563**, 53 (2003), doi:[10.1016/S0370-2693\(03\)00600-2](https://doi.org/10.1016/S0370-2693(03)00600-2).
- [34] T. Yamada and P. Schuck, *Dilute multi- α cluster states in nuclei*, Phys. Rev. C **69**, 024309 (2004), doi:[10.1103/PhysRevC.69.024309](https://doi.org/10.1103/PhysRevC.69.024309).
- [35] K. C. W. Li et al., *Characterization of the proposed 4- α cluster state candidate in ^{16}O* , Phys. Rev. C **95**, 031302 (2017), doi:[10.1103/PhysRevC.95.031302](https://doi.org/10.1103/PhysRevC.95.031302).
- [36] J. Bishop et al., *Experimental investigation of α condensation in light nuclei*, Phys. Rev. C **100**, 034320 (2019), doi:[10.1103/PhysRevC.100.034320](https://doi.org/10.1103/PhysRevC.100.034320).
- [37] M. Freer et al., *^8Be and α decay of ^{16}O* , Phys. Rev. C **51**, 1682 (1995), doi:[10.1103/PhysRevC.51.1682](https://doi.org/10.1103/PhysRevC.51.1682).
- [38] M. Freer et al., *$^8\text{Be} + ^8\text{Be}$ decay of excited states in ^{16}O* , Phys. Rev. C **70**, 064311 (2004), doi:[10.1103/PhysRevC.70.064311](https://doi.org/10.1103/PhysRevC.70.064311).
- [39] N. Curtis et al., *Investigation of the 4- α linear chain state in ^{16}O* Phys. Rev. C **88**, 064309 (2013), doi:[10.1103/PhysRevC.88.064309](https://doi.org/10.1103/PhysRevC.88.064309).
- [40] N. Curtis et al., *$^8\text{Be} + ^8\text{Be}$ and $^{12}\text{C} + \alpha$ breakup states in ^{16}O populated via the $^{13}\text{C}(^4\text{He}, 4\alpha)n$ reaction*, Phys. Rev. C **94**, 034313 (2016), doi:[10.1103/PhysRevC.94.034313](https://doi.org/10.1103/PhysRevC.94.034313).
- [41] M. Bruno et al., *Four α -particle decay of the excited $^{16}\text{O}^*$ quasi-projectile in the $^{16}\text{O} + ^{12}\text{C}$ reaction at 130 MeV*, J. Phys. G: Nucl. Part. Phys. **46**, 125101 (2019), doi:[10.1088/1361-6471/ab46cd](https://doi.org/10.1088/1361-6471/ab46cd).
- [42] Y. Funaki, T. Yamada, H. Horiuchi, G. Röpke, P. Schuck and A. Tohsaki, *Gas-like alpha-cluster states and condensates in nuclei*, J. Phys.: Conf. Ser. **436**, 012004 (2013), doi:[10.1088/1742-6596/436/1/012004](https://doi.org/10.1088/1742-6596/436/1/012004).
- [43] M. Itoh, T. Takahashi, T. Hayamizu, A. Oikawa, Y. Sakemi, and H. Yoshida, *Search for the α condensed state in ^{16}O* Mod. Phys. Lett. A **25**, 1935 (2010), doi:[10.1142/S021773231000068X](https://doi.org/10.1142/S021773231000068X).

- [44] M. Barbui et al., *Searching for states analogous to the ^{12}C Hoyle state in heavier nuclei using the thick target inverse kinematics technique*, Phys. Rev. C **98**, 044601 (2018), doi:[10.1103/PhysRevC.98.044601](https://doi.org/10.1103/PhysRevC.98.044601).
- [45] R. J. Charity et al., *Prompt and sequential decay processes in the fragmentation of 40 MeV/nucleon ^{20}Ne projectiles*, Phys. Rev. C **52**, 3126 (1995), doi:[10.1103/PhysRevC.52.3126](https://doi.org/10.1103/PhysRevC.52.3126).
- [46] H. Akimune et al., *Alpha cluster structure in ^{56}Ni* , J. Phys.: Conf. Ser. **436**, 012010 (2013), doi:[10.1088/1742-6596/436/1/012010](https://doi.org/10.1088/1742-6596/436/1/012010).