

A Land for All Season: The Effect of Travelers' Orientation on Awareness, Satisfaction, Place Image, and Travelers' Loyalty(1st Edition)

TAJEDDINI, Kayhan http://orcid.org/0000-0002-5087-8212, FOROUDI, Pantea and MARVI, Reza

Available from Sheffield Hallam University Research Archive (SHURA) at:

https://shura.shu.ac.uk/25586/

This document is the Accepted Version [AM]

Citation:

TAJEDDINI, Kayhan, FOROUDI, Pantea and MARVI, Reza (2019). A Land for All Season: The Effect of Travelers' Orientation on Awareness, Satisfaction, Place Image, and Travelers' Loyalty(1st Edition). In: FOROUDI, Pantea, MAURI, Chiara, DENNIS, Charles and MELEWAR, T.C., (eds.) Place Branding Connecting Tourist Experiences to Places. Routledge. [Book Section]

Copyright and re-use policy

See http://shura.shu.ac.uk/information.html



PLACE BRANDING

CONNECTING TOURIST EXPERIENCES TO PLACES

Edited by Pantea Foroudi, Chiara Mauri, Charles Dennis and T C Melewar



Place Branding
Connecting Tourist Experiences to Places, 1st Edition
Edited by Pantea Foroudi, Chiara Mauri, Charles Dennis, T C Melewar
Routledge

Chapter 7: A land for all season: The Effect of Travelers' Orientation on Awareness, Satisfaction, Place image, and Travelers' loyalty

Pantea Foroudi, Middlesex University London, UK, P.Foroudi@mdx.ac.uk
Kayhan Tajeddini, Sheffield Hallam University, UK, k.tajeddini@shu.ac.uk
Reza Marvi, Middlesex University London, UK, r.marvi52@gmail.com

Acknowledgement: Thanks to Pornteera Ngampongvanich for helping us to conduct this study.

LEARNING OUTCOMES

At the end of this chapter, readers should be able to:

- 1. What is traveller orientation?
- 2. The importance of travellers' orientation
- 3. The role of travellers' orientation on the awareness, place image, satisfaction, travellers' loyalty.
- 4. The moderating role of digital marketing in the travellers 'orientation in the relationship of awareness, place image, satisfaction, and loyalty.
- 5. What is the moderating role of gender in the relationship of awareness, place image, satisfaction, and travellers' loyalty?

INTRODUCTION

This research investigates the impact of customer/travellers' orientation on awareness, place image, travellers' satisfaction and travellers' loyalty. By collecting data from 397 travellers in Thailand, this research analysis the impact of customer/travellers' orientation on travellers' awareness, place image, travellers' satisfaction, and place loyalty by the moderating role of digital marketing. The results show that travellers' orientation positively has impact on the traveller awareness, place image, traveller satisfaction and travellers' loyalty. Moreover, the results show that while awareness and traveller satisfaction positively influence on the place image and travellers' loyalty respectively, place image has no influence on the traveller satisfaction. The research yields useful guidance for the hospitality manager to apply more efficient loyalty programs. The outcomes add new insight into loyalty process with the moderating role of digital marketing. The findings suggest that through travellers' orientation tourism managers can establish and enhance travellers' loyalty.

Keywords: Market orientation; digital marketing; awareness; place image; satisfaction; travellers' loyalty

RESEARCH BACKGROUND

Traveller orientation is a widely accepted construct for firm/place survival, which each tourist company adapts to maintain the strong association with travellers and to satisfy their needs. Traveller orientation is the main effective plan that allows organisations to continually improve their offerings to their users (Lukas and Maignan, 1996; Narver and Slater, 1990, Zhu et al., 2017). It is a critical factor in the success of customer relationship management (King and Burgess, 2008) which has a positive influence on marketing planning capabilities (Morgan et al., 2009), helps to upsurge perceived service/product quality in order to improve their performance (Kim et al., 2006; Sin et al., 2005), and ultimately raises traveller loyalty. Hillebrand et al. (2011) conceptualised traveller orientation as the level that a tourism firm tries to achieve in order to identify and accommodate its travellers' needs.

What distinguishes hotels' travellers' orientation that has an enormous impact on the traveller-hotel relationship? What is the essence of the relationships that create awareness, place image, satisfaction and travellers' loyalty? How does digital media impact the relationships? How and when are such associations likely to happen? A wide extent of research, ranging from travellers' orientation (Tajeddini et al., 2017), digital media (Cheng and Foley, 2018), awareness (Foroudi, 2018), place image (Kim et al., 2018), satisfaction (Wang et al., 2018), and place loyalty (Kim et al., 2018) tried to answer to such questions.

This paper contributes to the growing study on consumer/visitor/guest associations within the hotel industry. Furthermore, based on the theory of social identity (Brewer, 1991), it attempts to provide a proper understanding of which visitors are likely to recognise and feel loyal to the hotel/place. It will also present a traveller view about the online tourist relationship and examine whether online marketing is a useful tool for this relationship. This study aims to provide some contribution to the hotel industries, specifically to Thailand. With the data from various sources, hotel managers can use this research to implement their strategies and to understand the attitude of participants towards their marketing.

To date, the concept of travellers' orientation has been studied in Europe and the US, and there are a limited number of researchers studying the effectiveness of travellers' orientation and its necessary consequences in the hotel industry (Tang, 2014; Kasim et al., 2018). Also, based on the authors' knowledge, although Thailand is one of the world's most famous destinations (WTTC, 2018), there is a limited study.

The following sections draw on an existing study to discuss the nature of travellers' orientation and articulate our traveller level conceptual framework, which provides a more profound understanding regarding the important consequences of such adjustment in the marketplace. Then, method, methodology and analysis are discussed. Later, theoretical significance, implications and limitation are explained.

Theoretical Framework and Hypothesis Development Travellers' Loyalty

Travellers' loyalty is defined as a situation where visitors/tourists visit the same place/brand/hotel repeatedly. The services/products can be the same or various, but the main point is the visitors are loyal to the brand, not a product or services (Moisescu, 2006). Authors (Khoshsima et al., 2013) defined brand/place loyalty as when consumers have a good attitude with the place and also tend to visit the place in the future. Travellers' loyalty refers to the state of visitors who always choose one hotel brand over a long period although there is a variety of brands (Jacoby and Kyner, 1973; Touzani and Temessek, 2009; Haryanto

et al., 2016).

In the world of competition, hotels survive mainly because of existing customers and attracting new customers. Therefore, they have to persuade customers to repurchase items with them. A customer loyalty program is, consequently, very special as it could encourage customers and increase the number of visits. The hotel can attempt to build customer loyalty in two ways. First, the hotel should use the right strategies to find loyal customers. This can depend on the consistency of purchase. In this way, the hotel tends to get potential customers and reach the market share, and a customer loyalty program will protect these target customers from competitors. Another way is to look for new customers. Doing it this way, however, the company/place has to invest much more money than in trying to keep existing customers/visitors.

According to Kumar and Shah (2004), although it is very hard to maintain travellers' loyalty, it is worth doing so because businesses could get sustainable benefits from loyal customers. For example, it is found that existing customers tend to be less price sensitive than new customers (Godey et al., 2016). Besides, loyal customers might forgive the hotel more easily if they are not satisfied with something (Bruwer et al., 2014). Additionally, regular visitors/customers will make more and more transactions if they still have a good relationship with the place. Another benefit the hotel/company will get from loyal customers is the power of word of mouth (Hemsley-Brown and Alnawas, 2016). To illustrate, these loyal customers will recommend the brand to their friends and family (Yen and Tang, 2019) or post their positive attitude toward the brand on social media (Kim et al., 2016), which may attract many new customers. Besides, the loyal customers tend to believe and trust the brand, so that they will buy different types of products from the brand (Hwang et al., 2019).

Some advantages they could get are (a) practical benefits – these benefits, such as saving money, are a great motivation for customers to be loyal. The company can offer many such promotions like cash back and coupons to customers (Mimouni-Chaabane and Volle, 2009). Previous studies (Mimouni-Chaabane and Volle, 2009; Sheth and Parvatiyar, 1995) stated that the obstruction that makes customers feel that it is inconvenient to be loyal to the brand is that they do not have enough experience with firms. With the practical benefits, consumers might see the value of a loyalty program, so it will help customers get more used to the brand (Berry, 1995; Bolton et al., 2000; Mimouni-Chaabane and Volle, 2009). This helps customers search and find products more easily.

Therefore, the connection feels convenient and customers believe that using a certain company can save time. For instance, with a service desk exclusively for the loyalty program, loyal customers do not need to wait so long and can make an exclusive reservation. (b) Hedonic benefits - customers will get updated news of products, promotions or events (Arnold and Reynolds, 2003; Baumgartner and Steenkamp, 1996; Mimouni-Chaabane and Volle, 2009). Some hotels will also provide activities for customers to join (Hirschman and Holbrook, 1982; Mimouni-Chaabane and Volle, 2009; Tauber, 1972). The loyalty program tends to affect customers concerning their experience, such as collecting points (Mimouni-Chaabane and Volle, 2009). (c) Symbolic benefits - loyal customers might feel unique or privileged if the brand which they are loyal to tends to provide many opportunities to them before other customers who are not members or loyal to the brand (Beatty et al., 1996; Gwinner et al., 1998; Mimouni-Chaabane and Volle, 2009). They can also receive offers that are different from those offered to ordinary customers (Mimouni-Chaabane and Volle, 2009). This program is a social benefit of the brand (Mimouni-Chaabane and Volle, 2009).

Customers will feel privileged and feel that the brand is a part of them (Mimouni-Chaabane and Volle, 2009; Muniz and O'Guin, 2001).

Traveller orientation

Travellers' orientation is when companies first pay attention to traveller needs and attempt to satisfy them (Lee and Hwang, 2016). According to Taleghani et al. (2013) in the past, businesses considered their profits only from selling as many products or services as possible. However, companies now focus on selling satisfaction and loyalty, as they offer what is 'value' for the customers. Travellers' orientation comprises three concepts. First, companies should know and understand the travellers' needs from the past and into the future (Kao et al., 2016). Second, the information about the travellers' needs should be comprehensive and useful for the production team (Seilov, 2015). Third, the knowledge about tourists should be analysed by various departments to create a better way to develop products (Tang, 2014). With these features, travellers could be attracted and would select the companies that could fulfil their demands (Li and Huang. 2017). Therefore, it can be summarised that travellers' orientation could impact the effectiveness of market orientation (Lee et al., 2015; Ruizalba et al., 2014).

According to Narver and Slater (1990), travellers' orientation leads to a seller realising and understanding the travellers needs and situation. Sellers should know their customers with regard to political, social, economic and environmental concerns. These factors must be discussed and forecasted to summarise the present position and future trend. McEachern and Warnaby (2005) state that travellers' orientation is an element of market orientation that attempts to have a customer as the company's focus or at the centre of their attention (Asikhia, 2010). Travellers' orientation is also defined as the activities and efforts of companies with a purpose of meeting a customer's expectation and fulfilling a customer's wants (Mehrabi et al., 2012).

Also, companies should focus on the competitor's situation, including the skills or things they do that are right or weak, and the abilities and strategies they have currently and may have in the future. This information also helps tourist's companies to know the market trend, what is new and what is next in the market, and how to compete with the new strategies of the competitors. In other words, if the competitor's potentials and trends are analysed correctly, and companies could manage the current and future situation correctly, they may become or stay at the very first position in the market (Narver and Slater, 1990). It means that competitor orientation affects the market orientation, as the companies know the market situations and could create the strategies that tend to increase and keep customers in the long term (Maydeu-Olivares and Lado, 2003). According to O'Cass and Ngo (2009), market orientation may not work if there is no involvement from various sections of the company to share information and opinions from their views or positions. Therefore, every department has to sit together and help each other to find the strategies or solutions that are most effective and can reach the goal of market orientation, which is to generate new customers and to retain the existing ones.

Travellers' orientation, Awareness and place Image

Awareness is defined as the ability of consumers to recognise or differentiate the hotel that are in their mind (Keller, 1993; Moisescu, 2009), or the familiarity of the hotel (Malik et al., 2013) which finally, makes the tourists prefer that hotel. Tourisms Company's performance is related to awareness. According to Tuominen et al., (2009) and Yin Wong and Merriles (2008), company performance will be enhanced if the business has well-planned strategies

including market orientation. It could be summarised that robust market orientation strategies can have a positive impact on awareness (Ewing and Napoli 2005; Tuominen et al., 2009). As discussed earlier, hotels, which are customer-oriented, tend to have good performances because they sell products based on actual customer needs. When the companies have a good performance, they tend to be reliable. It could lead to good images of the companies and hotels (Tuominen et al., 2009). Also, the organisations which are customer-oriented tend to have good performance because they can sell products based on actual customer needs. When the companies have a good performance, they tend to be reliable which could lead to good images of the companies (Tuominen et al., 2009). Thus, based on what has been discussed, these hypotheses are proposed,

H1: The more favourable the hotel travellers' orientation, the more awareness is created among travellers.

H2: The more favourable the hotel travellers' orientation, the more favourable attitude travellers have towards the place's image.

Travellers' orientation, traveller Satisfaction and traveller Loyalty

Travellers' orientation could affect travellers' satisfaction (Alhelalat et al., 2017) and travellers' loyalty (Lo et al., 2017). The first reason is that, with strong market orientation, companies which have a customer-focused strategy could respond to tourists needs (Chow et al., 2015) by offering what they want. Second, due to the competitor orientation, the hotels tend to be aware of their competitors in many respects, including the quality of the products, services, and price (Herrero et al., 2018). This intense competition does benefit customers. For example, customers could pay less to get a particular product. Concerning hotels, companies are supposed to look after their staff with regard to developing their proficiency including their cross-functional skills, offering good welfare and benefits, and providing a good work environment and conditions to make sure they are ready to deal with all situations. According to Krepapa et al. (2000), the concept of value creation is linked to marketing orientation and customer satisfaction. To illustrate, customers tend to view companies, which provide products or services to them from different positions and environments. Therefore, the business needs to understand the perception of the customers and create value in its products to fulfil customer expectations, which will undoubtedly lead to customer satisfaction.

Currently, the stiff competitive market tends to cause many companies to be more focused on offering products and services to loyal customers (Kotler, 1984; Maydeu-Olivares and Lado, 2003) as it is harder and more expensive to attract new customers. Moreover, maintaining the regular guests can also affect the sustainable competitive advantage of organisations (O'Cass and Sok, 2015). To build and keep loyalty among the customers, market orientation should be applied. Deshpandé et al. (1993) and Maydeu-Olivares and Lado (2003) stated that the concept of market orientation is based on the profit which comes from customer satisfaction and relationship with the brand. When the companies have a strong market orientation, focusing on what customers want, understanding strengths and weaknesses of the competitors, and knowing the situations in the organisation, they tend to succeed in customer loyalty, which leads to good performance (Herrero et al., 2018). Kohli and Jaworski (1990) and Maydeu-Olivares and Lado (2003) agreed that there is a relationship between market orientation and customer loyalty. An intensive market orientation could positively impact customer satisfaction, while customer satisfaction could make customers loyal to the brand. Moreover, the number of customers repurchasing with the market-oriented firms is higher. Therefore, it can be summarised that market orientation could be a factor that builds customer

loyalty (Dick and Basu, 1994; Kamakura et al., 2002; Loveman, 1998; Maydeu-Olivares and Lado, 2003;).

H3: The more favourable the hotel travellers' orientation, the more satisfied the travellers are.

H4: The more desirable the hotel travellers' orientation, the more loyal the travellers are.

Travellers' orientation, Digital Marketing, Awareness and Place Image

Travellers' orientation influences the structure of social media as a company wants to learn more about their customers and to make them feel more comfortable with the online experience (Dolan and Goodman, 2017). According to Habibi et al. (2015) travellers' orientation, which is a part of the market adjustment, affects digital marketing in the way that the programmer tries to design the website to fulfil the company's and customer's wants. Lewrick et al. (2011) state that competitor orientation is another factor that has a significant impact on digital marketing development. According to Antioco and Lindgreen (2005), internet marketing is designed partly because of employee convenience, to gather as much data as possible and to access available information 24/7. Digital marketing is also considered a useful and low-cost tool for employees to communicate with other employees and customers.

Raoofi (2012) stated that the stronger market orientation strategy the company implements, the more potential they have to win over competitors. The company will have a sufficient market orientation if it selects digital marketing as its marketing tool to cover marketing activities, with the aim to achieve travellers' orientation, competitor orientation, and interfunctional orientation. Digital marketing could increase the effectiveness of market orientation and company performance because it is an innovation that helps the company to generate the data faster and more accurately. According to Zaman et al. (2012), digital marketing is essential to the market orientation as it could support companies to update the market situation and customer preference. Therefore, it is easier for an organisation to analyse the customers' needs. Online marketing is also used to update the competitors' information so that the company could compete with its rivals. Besides, companies also apply digital marketing to ensure the competencies of the staff and support them to work efficiently.

Digital marketing is defined as a kind of marketing which uses technologies such as email, mobile phones, and social media to create a relationship with customers and to carry out actions that increase customer awareness by fulfilling the customer's wants (Chaffey and Chadwick, 2012; Khan and Siddiqui, 2013), for the purpose of making a profit and enhancing customer loyalty (Mustafi et al., 2011).

According to Carlsson (2010), digital marketing, especially social media is valuable because it can create a relationship and awareness among consumers. There are various activities on social media that companies use to promote their brands. For instance, the company website represents the company's identity and provides information about corporate philosophy, which may include vision, mission and goal, so that customers can understand and easily take part in the business's activities (Zhang et al., 2016). Another example is Facebook and YouTube. Both are mostly used to create a viral campaign and post videos or photos to attract consumers with the purpose to create awareness among new clients and refresh existing customers. Nowadays, mandatory for a company to have a digital marketing strategy to create place awareness, as there are more and more internet users who are customers of the company. Hotels can advertise their brands online, send information to customers to convince

them to choose their brands, and make them recognise the brand names and products all the time by keeping updated and existing in the online world.

According to Francoeur (2004), social media is used to represent the brand and connect with global customers rather than to compete with competitors. Therefore, it is essential for companies to take this into consideration when using digital marketing to communicate with the brands and customers as it could impact the brand images. Francoeur (2004) stated that a brand image would be strong or weak depending partly on how the organisation manages its online content. Social media is also designed for customers to share their opinions and create strong word-of-mouth (Hur et al., 2017). To illustrate, customers will recommend the brand to others, which brings an excellent image to the brand. However, the company should also consider the content and proper strategies before using social media. For example, the information that the hotels want to share should be correct and interesting for the audience. The hotels also have to balance between organisation information and consumer's opinions because there might even be some negative feedback which could be spread quickly and severely impact brand image.

H5: Digital marketing strengthens the relationships between travellers' orientation and awareness (H5a), and place image (H5b)

Travellers' orientation, Digital Marketing, Satisfaction and Loyalty

The term satisfaction is used when the customers personally judge the brands by means of the expected and experienced products and services (Oliver, 1997; Sondoh et al., 2007) which could be high or low, depending on the level of the customer's fulfilment and expectation (Kotler and Keller, 2009). Brand/place loyalty is explained when customers select to buy particular products or services from the same brand over and over again (Moisescu, 2006), or the situation where customers have a strong potential to be engaged with the brand and promise to purchase products at any time (Khoshsima et al., 2013). Brand loyalty is considered a biased reaction because customers prefer to buy products or services from the selected brand, instead of any other brand (Touzani and Temessek, 2009).

It can be seen that the number of retailers using digital marketing, namely social media, is increasing. Apart from creating awareness and selling products, they also use digital marketing to fulfil consumer needs such as answering questions and providing areas for customer feedbacks, to increase satisfaction which could lead to positive word-of-mouth (Caner and Banu, 2015; Zhang and Daugherty, 2009) and high customer loyalty (Caner and Banu, 2015; Devaraj et al., 2002). According to Caner and Banu (2015) and Liang and Lai (2002), digital marketing could support the company to increase customer satisfaction. For instance, a well-designed website can attract attention from consumers and reflect the quality of the brand, which could impress the customer since it is the first touching point. Besides, the search engine function on the website could also satisfy the customers (Caner and Banu, 2015; Otim and Grover, 2006).

Moreover, customers like to use digital marketing as it is convenient and takes less time (Caner and Banu, 2015; Torkzadeh and Dhillon, 2002). To illustrate, the customers might feel more comfortable to use online services, taking time to research the facilities and product details including pictures of the products (Oliver, 1999). Online shopping also provides 24/7 service, which means customers can see the information about a service or make a transaction whenever they want (Hung et al., 2014). According to Caner and Banu (2015), customer satisfaction with online experience and the brand depends on many factors, such as attitude

and computer skills.

Online marketing is a potential tool to create brand loyalty as it could help companies achieve customer expectations more easily by integrating market orientation and customer relationship. A company can get in touch with their customers at all times. It could survey what customers want. Moreover, the company can still update information, particularly any special offers to the customers. Therefore, the clients might feel privileged, keep in touch with the company, and remain loyal to the organisation (Pratminingsih et al., 2013). Erdogmus and Cicek (2012) also stated that companies should use digital marketing to build loyalty among customers as there are some studies showing that social media users tend to communicate about the brands, suggest the brands to others, or buy the brand items more often if they feel more engaged with the brand online marketing tools, especially the social media. According to Shankar et al. (2002), the company could use digital marketing to build customer loyalty in two ways. First, the company might use digital marketing to find existing customers who might potentially become loyal, for example, the customers who regularly make contact with the brand, and invite them to join the loyalty program. Another way is by the use of digital marketing to attract the new customers.

H6: Digital marketing strengthens the relationships between travellers' orientation and satisfaction (H6a), and place loyalty (H6b)

Awareness, image, satisfaction and loyalty

Awareness is a necessary part of building a place image as the more tourists remember the brand, the more they can get attached and relate themselves to the brand. Awareness differs according to gender (Westwood et al., 2000). Although women and men are not different in the process of remembering a brand, they are different in what they recall from a brand (Valkenburg and Buijzen, 2005). Place Image is an interpretation that tourists have about the place (Keller, 1993; Korchia, 2015), which may not represent where the place is, in reality, (Aaker, 1991).

H7: The more awareness is raised among the hotel's travellers, the more favourable the attitude they have towards the place/hotel's image.

H7a: The effects of the hotel traveller's awareness and the place image are stronger for female travellers than for male travellers.

According to Ranjbarian et al. (2012), a good place image could positively affect customer satisfaction. To illustrate, customers always have their attitude toward the place in their mind and then set their expectation. As the image is a mental picture based on different dimensions, gender plays a vital role in influencing the perception of a hotel both in male and female travellers (Beerli and Martín, 2004). Besides, the masculine and feminine image of a palce can have an impact on the relationship of image and satisfaction (Grohmann, 2009). If their hope is aligned with their experience, the positive perception can influence customer behaviour, and customers will be satisfied with the brand (Chen and Chen, 2010). However, if not, customers will develop dissatisfaction and negative brand attitude instead.

H8: The more favourable the place/hotel's image, the more satisfied the travellers are. H8a: The effects of the hotel guest's image and satisfaction are stronger for female travellers than for male travellers.

Previous studies have shown that customer satisfaction has an impact on loyalty in many ways (Anderson and Sullivan, 1993; Bloemer and De Ruyter, 1998; Chiou et al., 2005; Vinhas Da Silva and Faridah Syed Alwi, 2006; Sondoh et al., 2007; Yang and Peterson, 2004). First, Bennett and Rundle-Thiele (2004) stated that when customers are satisfied with the brand (products and service), they might recommend the brand to friends, families, or others. Second, they tend to repurchase or use the brand again. Third, there is less possibility that customers will change to another brand. There is some evidence proving that customer satisfaction has strongly affected customer loyalty in many aspects, such as repurchasing (Kandampully and Suhartanto, 2000; Sondoh et al., 2007), recommendation (Kandampully and Suhartanto, 2000; Nguyen and LeBlanc, 1998; Sondoh et al., 2007), and returning to the store again (Bloemer and De Ruyter, 1998; Sondoh et al., 2007). The result of satisfaction is significant and influences loyalty. For instance, the excellent experience of previous purchases may affect the future purchase (Jones and Suh, 2000; Pritchard et al., 1999; Russell-Bennett et al., 2007). Gender difference can have an impact on the relationship between satisfaction and loyalty. Different researches (e.g., Chang & Chen, 2008; Ha et al., 2007; Hong & Tam, 2006) suggest that what makes women satisfied is different from what makes men satisfied. Consequently, gender difference can have an impact on the relationship between satisfaction and gender.

H9: The more satisfied the travellers are towards the hotel, the more loyalty travellers have in the hotel.

H9a: The effect of the hotel travellers' satisfaction and loyalty is stronger for female travellers than for male travellers.

"Figure 1 here."

Methods and measurement

A research survey was developed based on 46 item measurements. The first section contained five questions regarding the participants' demographics and background (frequency of visit, gender, age, employment and degree). The next section includes six constructs where the participants were requested to specify on a 7-point Likert-type scale ranging from (1) strongly disagree, to (7) strongly agree. It offers satisfactory properties, which are concerned with the underlying distribution of replies to the hotel industry in Thailand. Travellers' orientation was investigated with nine validated items based on previous studies (Kumar et al., 1998; Lado et al., 1998; Tomaskova, 2009) and digital marketing with ten items (Khan and Siddiqui, 2013; Sarwar et al., 2013). Awareness (Aaker, 1991; Buil et al., 2013; Cornwell et al., 2011; Yoo and Donthu, 2001), place image (Foroudi et al., 2014; 2017; 2018) scales were measured based on the items from earlier studies. Satisfaction was examined via five items recommended by Sondoh et al. (2007). Loyalty (Christodoulides et al., 2015; Ekinci et al., 2011; Yoo and Donthu, 2002) was adopted according to the context (Table 1).

"Table 1 here."

Data Collection

The research hypotheses were tested with a sample of hotel travellers from Thailand. The current research was conducted employing a non-random sampling (namely, convenience sampling technique) to remove the possible bias regarding the generalisability and validity of the measurement scales (Bell and Bryman, 2007). Six hundred and fifty questionnaires were printed and distributed to the hotels' participants, and 397 usable surveys were returned and

assessed. In addition to improving upsurge, the sample size and to ensure that the sample involved the most well-informed informants, non-probability 'snowballing' was employed as a distribution technique by requesting the initial participants to recommend other guests who could provide additional information (Goodman, 1961). Table 2 illustrates a summary of the demographic characteristics. The majority of the respondents have visited the hotel brand more than two times (37.3%). 56.4% of participants were male; the respondents were between 30- 39, 20-29; 40-49 years old (28.0%, 20.4%, 19.6%, respectively). 35.3% were students, 12.1% lawyers, dentists, or architects, and 10.1% were retired. A high proportion was holding a postgraduate degree or above (57.4%).

"Table 2 here."

The preliminary measurement items were subjected to a series of reliability and factor investigations as initial examinations of their performance within the sample. We followed a two-stage procedure, suggested by Anderson and Gerbing (1988). EFA (exploratory factor analyses) was run to identify inter-relationships between the factors and to explain such factors regarding their common underlying factors (Hair et al., 2006) which contribute to six theoretically recognised constructs and demonstrates which the item measurements fit within the theoretical factor structures. According to Tabachnick and Fidell (2007), the Kaiser-Meyer-Olkin (KMO) measure of sampling appropriateness (.905>.6) recommends the association among items as statistically acceptable and suitable for EFA to convey a parsimonious set of factors. Cronbach's alpha measured the consistency of each element with its appropriate items and confirmed that the items in each factor (.916 to .962) were internally consistent (Nunnally, 1978). The descriptive information for the research constructs is illustrated in Table 2.

Confirmatory factor analysis (CFA) was used as a most appropriate method which allows a stricter valuation of the study's construct uni-dimensionality and measures discriminant validity (Tabachnick and Fidell, 2007). Based on suggestions of previous studies (Dillon and Goldstein, 1984; Fornell and Larcker, 1981), each factor was compared to the square of each off diagonal-value in the Phi-matrix for the elements, and the findings demonstrate average variance extracted (AVE) for each factor ranged from .642 to .865, and the items suggest a distinctive underlying concept. AVE (a good rule of thumb of .5 or higher) specifies satisfactory convergent validity (Table 3).

"Table 3 here."

Following the measurement model step, we examined the structural model fit via goodness-of-fit by employing Windows AMOS 24.0 to test the model and inspect hypotheses. RMSEA (the root mean squared approximation of error) provides adequate distinctive data to estimate the research model (.064 <.08 indicates acceptable fit) (Byrne 2001; Garver and Mentzer, 1999; Hair et al., 2006). CFI (comparative fit index) is an incremental index that assesses the fit of a model with the null baseline model (.962>.08 indicates good fit). NFI (normed fit index) tests the proportion by which a model is enhanced concerning fit compared to the base model, which is not controlled for degrees-of-freedom (.940>.08 indicates good fit) (Hair et al., 2006). TLI (Tucker-Lewis index) compares the χ^2 value of the model with that of the independent model which takes degrees-of-freedom for the model into consideration (.955>.08 indicates good fit). RFI (relative fit index) and IFI (incremental fit index) were .929 and .962 respectively, higher than the suggested threshold of .90 and each criterion of fit, so specified that the projected measurement model's fit was acceptable (Byrne, 2001; Hair et

According to the standardised parameter assessments for the research hypothesised association among the constructs, the results show that the more favourable the hotel travellers' orientation, the more awareness is created among customers, so hypothesis 1 was fully accepted ($\beta = .421$, t = 7.065). Furthermore, to the hypothesised effects, directed by the hotel consumer's perception, the relationship between travellers' orientation and hotel's image (H2) was fully accepted ($\beta = .236$, t = 4.283). Hypotheses 3 and 4 illustrate the significant relationship between hotel's travellers' orientation and satisfaction (H3: β = .430, t = 5.833) and loyalty (H4: β = .507, t = 8.007). Hypothesis 5a demonstrates that digital marketing strengthens the positive association between travellers' orientation and awareness. However, digital marketing dampens the positive relationship between travellers' orientation and image (H5b) and satisfaction (H6a) and loyalty (H6b). Hypothesis 7 examines the relationship between awareness and image and the results illustrate the significant relationships. Hypothesis 7 was supported fully ($\beta = .147$, t = 3.105). The results of hypothesis 7a shows that the effect of hotel guest's awareness and the image is stronger among female guests (β = .166, t = 2.466) than among male guests (β = .129, t = 1.947 p .052).

Hypothesis 8 (image -> satisfaction) was not confirmed for the hypothesised associations between image and satisfaction. The result is statistically different from 0 at the .05 significance level and this may not be effective concerning a participant's perception (β = .094, t = 1.305, p .192). Interestingly, the result of hypothesis 8a illustrates that the effect of hotel guest's image and satisfaction is stronger among female guests (β = .224, t = 1.958 p .050, partially accepted) than among male guests (β = .023, t = .253 p .800). It can be a challenge for the global hotel industry to upsurge their consumers' satisfaction with the products and services. The hypothesised examination demonstrates that the more satisfied the guests are towards the hotel, the more loyalty guests have to the hotel (H9a: β = .290, t = 6.202), and, therefore hypothesis 9 was accepted. However, the effect of hotel guest's satisfaction and loyalty (H9a) was confirmed from female (β = .212, t = 3.185) and male guests (β = .331, t = 5.438).

"Table 4 and 5 here."

Discussion

In the current era, due to the sweeping changes in the micro/macro environment, tourism managers have to cope with wide ranges of difficulties as travellers' and customers' needs are becoming more challenging than before (Kastenholz et al., 2012; Ritchie et al., 2000). Consequently, with such drastic changes, knowing the factors which can have an impact on loyalty is becoming more crucial than before.

Making a customer loyal is one of the essential worries for all of the tourism businesses (Han et al., 2017). Consideration such as this highlights the importance of the question of what distinguishes the hotels' travellers' orientation that has struck association-gold from the other hotels? What is the nature of the relationships that create awareness, image, satisfaction and loyalty? How do digital media impact the relationships? When and why are such associations likely to occur? To answer such questions, there have been wide ranges of scholars to respond to such a crucial issue. Different researchers and travellers' managers tried to come up with the answers, so they can find the most prudent and effective strategy for such enormous changes in the hotel and tourism industry. Based on the above discussion, the prime aim of

this research is to analyse an integrated model by investigating the impact of travellers' orientation toward loyalty which in turn has an effect on awareness, image, satisfaction and ultimately loyalty.

This study offers valuable insight into the demand part of the hotel industry in Thailand. The results show that travellers' orientation has an impact on awareness. This finding is consistent with the previous researches (Chandon et al., 2016; Lui et al., 2018), suggesting that orientation has a positive impact on awareness. This outcome informs tourism managers on the importance of the travellers' orientation regarding being more aware of their business. In this regard, as companies try more to accommodate their customers' needs, customers become more aware of the market (Chow et al., 2015).

Travellers' orientation was found to have an impact on image. It was found that being customer oriented for hotels can give them a better image among travellers who use them. Previous studies in the tourism sector (e.g., Dolan and Goodman, 2017; Lin et al., 2018; Thomas-Francois et al., 2017) suggest that travellers' orientation can be built on a tourism firm's image. A traveller orientated hotel can distinguish and accommodate their travellers' needs. Doing so can result in having a customer orientated image. Hotel managers should pay attention to having such an image which can bring many sustainable benefits to their hotels (Tassiello et al., 2018).

As expected, travellers' orientation was also found to be effective on satisfaction. Previous researches suggest that when a firm can identify and accommodate their customers' needs, they can make their travellers and customers more satisfied (Yolal et al., 2016). The findings of this research support the outcomes of Dhar (2015), Lui et al. (2018), Youn et al. (2018) that travellers' orientation has a positive impact on satisfaction. This finding helps tourism managers to understand the importance of travellers' orientation and its considerable impact on the travellers' satisfaction. As hotels become more customer orientated, they can meet their travellers' needs, and this can have an impact on their satisfaction and also their future visit intention.

Travellers' orientation was also found to be effective on loyalty. As previous scholars have suggested, knowing and being able to satisfy travellers' needs can result in making a traveller more loyal (Kohli and Jaworski, 1990; Maydeu-Olivares and Lado, 2003). As loyal travellers are a good and sustainable source of income (Molina-Azorín et al., 2015), the hotel managers should try to make their customers loyal by knowing their needs and trying to accommodate them. Furthermore, as Lai and Hitchcock (2017) suggested, owing to the importance of loyal travellers, they should be provided with superior service.

Digital marketing can have an impact on the relationship between travellers' orientation and awareness (H5a), place image (H5b), satisfaction (H5c), and finally loyalty (H6a). As hotels use social media to interact with their travellers (Hudson et al., 2015), this can have an impact on how much they can promote themselves as consumer-orientated, and this can also affect the relationship between travellers' orientation and awareness and image of a hotel. This interaction with travellers can help hotels and hotel managers to understand their travellers' needs (Filieri et al., 2015) resulting in making visitors more satisfied. Besides, as social media shows, hotels to have interact with their travellers and visitors, travellers can perceive how customer orientated a hotel is, which can result in making a visitor more loyal (Erdogmus and Cicek, 2012). As discussed above, because nowadays travellers use social and online platforms (Hung, 2018) to have access to the service/products of a firm, it is vital for every hotel to handle its social media efficiently and adequately.

Awareness was found to have a positive impact on the place image. This result supports the previous researches (Barreda et al., 2016; Esch et al., 2006; Nicolau and Sharma, 2018). In other words, awareness can boost image (H7). Also, the results suggest that being a woman can positively influence the relationship between awareness and place image (H7a). As a female traveller's perception is different from male perceptions (Guimarães and Silva, 2016), and women pay more attention to details (Brosnan and De Waal, 2003), they remember the brand differently as compared to the men, and this can result in the relationship between awareness and image. Hotel managers can apply this idea in their advertising campaigns and plans to impact on both male and female visitors. Also, hotel managers can try to provide a superior service for their female travellers, resulting in having a better and better hotel image.

The place image was found to have no impact on the satisfaction of travellers. Contrary to previous researches (e.g., Bloemer and De Ruyter, 1998; Kim et al., 2013) this study did not support the relationship between place image and satisfaction. As travellers have an image of services and products of a place, their satisfaction forms on their previous images (H8). However, due to the advancements in technology and new peer-peer accommodation sites such as Airbnb, a hotel's images have changed, resulting in the visitor's satisfaction. Furthermore, as the perceptions of men and women are different, due to their cognitive and emotional differences (Aslan, 2016), this gender difference can strengthen or weaken the relationship between image and satisfaction. However, this effect is partially supported in women and was not supported in men. As the image perception is different in women and men, women tend to remember what they experience in a hotel more easily, and this can result in how satisfied they are. This result can add invaluable insight to hotel managers about forming the image of their male and female travellers. As this image is distinctive in male and female tourists, their satisfaction with the received services/products is different (H8a).

Ultimately, consistent with previous researches (Gao and Lai, 2015; Han and Hyun, 2018;) satisfaction was found to have an impact on loyalty (H9). Furthermore, gender was found to have an impact on the relationship between satisfaction and loyalty. This result supports the study of Tran et al. (2018). As females find exclusion harder as compared to males (Hwang and Mattila, 2018), they show more signs of being loyal to a hotel. Thus, hotel managers can apply this notion to have more loyal female visitors (H9a).

PLEASE ADD FUTURE RESEARCH DIRECTIONS

This research has been conducted to examine the effectiveness of travellers' orientation, digital media, and customer relationship in the hotel industry in Thailand. First, the hotels for selection should be more varied in terms of the hotel grades, international or local brand, and locations so that the data are more available for comparison and to see whether or not the types of hotel, the locations, and the estimated amount of investment affect the effectiveness of digital marketing. Second, the sampling should be expanded. The number of participants should be increased, and the respondents should come from a varied background, as currently most of the respondents are Thai with a similar age, education and salary. There might be additional questions asking about their occupations as well. The suggestion is provided to make the results of future research more reliable. Finally, the questionnaire might offer open questions for the participants to provide their opinion regarding the constructs to evaluate the feeling or attitude of the customers that could not be assessed by the questions provided.

For future research, this study might be one of the information backgrounds that the researcher can use and develop. The topic of future research in hotel industries might be

expanded to various types of hotels and locations, such as in Southeast Asia or even in Asia and comparing with other continents like Europe, as the characteristics of companies and customers from a different culture may affect the attitude of each construct. Also, future research might focus on the five-star hotels or the local hotels. Another choice is that the investigation may be conducted with the case study in other industries. Besides, researchers may compare the effectiveness of digital and traditional marketing towards the market orientation and customer relationship. Apart from types of business, research methodology should also be considered. Quantitative research might be conducted as well as qualitative research. There should be more analysis of the factors that may affect the constructs, such as gender, work background and age. Sampling may be more varied regarding gender, age, education and income for a different perspective. It is true that there are so many constructs to evaluate, but the questionnaire should be shorter. Otherwise, the respondents may lose their attention to the survey.

Regarding limitations, there are only a few choices of hotel industries in Thailand. Next, the respondents should be chosen from various backgrounds, and lastly, the questionnaire should provide open questions for multiple answers for a better comparison. For future research, the research can be expanded to the hotel industry in Asia or to another industry. There might be a comparison between digital and traditional marketing towards market orientation and customer relationship as well.

PLEASE ADD CONCLUSION

The increase in tourism competition and the hotel industry is becoming a challenge for many hotels. Due to such an increase in the competition, many hotels are trying to make their travellers more loyal using the tools they have, such as social media. Having a loyal visitor is directly associated with the profit increase and future hotel success. As customers are becoming interested in sharing experiences (Ha and Lee, 2018), making visitors loyal using social media is becoming more critical than ever. The first and the most important contribution of the study is analysing the consequences of customer-orientation by the moderating role of social media. This research tries to suggest that customer-orientation and other essential attributes of a hotel can result in loyalty.

Theoretical contribution

Since digital marketing plays an essential role in the marketing world, its effectiveness should, therefore, be studied and evaluated to ensure the value of the investment in this kind of marketing and to further understand the expectation and satisfaction of customers towards digital marketing. The research framework has been proposed to make a clear relationship among constructs and to develop the hypotheses for further measurement. This research has contributed the knowledge of the relationship among digital marketing, market orientation, and customer relationship, which includes place awareness, brand image, customer satisfaction and brand loyalty. Thirteen hypotheses cover all aspects of the relationship. This research proposes that digital marketing itself affects market orientation, place awareness, brand image, customer satisfaction and travellers' loyalty. Focusing on market orientation, it is found that market orientation is not only impacted by digital marketing, it also could be an antecedent of digital marketing and other constructs as well. Concerning the customer relationship, the research shows the association among elements. To illustrate, the level of awareness impacts on the level of a place image. place image affects customer satisfaction, and customer satisfaction influences the degree of brand loyalty.

It might be concluded that the relationships among variables are related and linked to one

another. In explanation, the greater awareness the customers have, the better place image customers perceive, and the stronger the brand image is, the more customers are satisfied and loyal to the brand. In other words, if the company fails to provide an excellent digital marketing and market orientation, including travellers' orientation, competitor orientation and inter-functional coordination, there might be a lack of place awareness, negative place image, lower customer satisfaction, and a lower level of brand loyalty.

Managerial implications

The current study provides managerial implications to the companies that are investing in travellers' orientation and using digital marketing, to influence their customer relationship. This research also helps businesses to understand better the whole picture of how they can increase the efficiency of digital marketing and market orientation. They will learn more about how to raise awareness, place image, customer satisfaction and brand loyalty which might be considered as one of the goals of the service industry, including hotels. Regarding the effectiveness of digital marketing, the result shows that digital marketing is significant among all elements, i.e. market orientation which includes travellers' orientation, competitor orientation, and inter-functional coordination, place awareness, place image, customer satisfaction and brand loyalty.

Moreover, travellers' orientation is also an essential factor to increase the potential of digital marketing and the level of place awareness, place image, customer satisfaction and brand loyalty. In other words, if the businesses have strong digital marketing and market orientation, their relationships with customers tend to be positive. Regarding customer relationship, it is found that the higher awareness is, the better image customers have towards the place. Moreover, place image has a potential impact on customer satisfaction, and customer satisfaction effectively increases brand loyalty. Therefore, it could be summarised that the data collected from the questionnaire are aligned with the literature review. The company could trust and might invest in digital marketing and travellers' orientation, which are the factors of a successful customer relationship.

PLEASE ADD KEY CONSTRUCT DEFINITIONS

Travellers' orientation: refers to the time is when companies first pay attention to traveller needs and attempt to satisfy them (Lee and Hwang, 2016).

Awareness: is defined as the ability of consumers to recognise or differentiate the hotel that are in their mind (Keller, 1993; Moisescu, 2009), or the familiarity of the hotel about the place (Malik et al., 2013).

Place image: place image refers to the tourist interpretation about the place (Keller, 1993; Korchia, 2015).

Satisfaction: The term satisfaction is used when the customers personally judge the brands by means of the expected and experienced products and services (Oliver, 1997; Sondoh et al., 2007).

Loyalty: loyalty is explained when customers select to buy particular products or services from the same brand over and over again (Moisescu, 2006).

REFERENCES

- Aaker, D. (1991) Managing Brand Equity. Capitalizing on the Value of a Brand Name, Free Press: New York.
- Alhelalat, J. A., Ma'moun, A. H., & Twaissi, N. M. (2017). The impact of personal and functional aspects of restaurant employee service behaviour on customer satisfaction. International Journal of Hospitality Management, 66(Sep), 46-53.
- Anderson, E. W., & Sullivan, M. W. (1993). The antecedents and consequences of customer satisfaction for firms. Marketing Science, 12(2), 125-143.
- Anderson, J. C., & Gerbing, D. W. (1988). Structural equation modelling in practice: A review and recommended the two-step approach. Psychological Bulletin, 103(3), 411-420
- Antioco, M., & Lindgreen, A. (2003). Relationship Marketing in the Internet Age (Doctoral dissertation, MA thesis, Catholic University of Louvain, Belgium).
- Aranda, E., Gomez, M., & Molina, A. (2015) Consumers' brand images of wines: Differences between two leading Spanish denominations of origin. British Food Journal. 117(8), 2057-2077.
- Arnold, M. J., & Reynolds, K. E. (2003). Hedonic shopping motivations. Journal of Retailing, 79(2), 77-95.
- Asikhia, O. (2010) Tourists orientation and Firm Performance among Nigerian Small and Medium Scale Businesses. International Journal of Marketing Studies. 2(1), 197-212.
- Aslan, A. (2016). An exploratory study on the sexual intimacy of male hotel workers and female foreign tourists. International Journal of Hospitality Management, 58(Sep), 107-116.
- Barreda, A. A., Bilgihan, A., Nusair, K., & Okumus, F. (2016). Online branding: Development of hotel branding through interactivity theory. Tourism Management, 57(Dec), 180-192.
- Baumgartner, H., & Steenkamp, J. B. E. (1996). Exploratory consumer buying behaviour: Conceptualization and measurement. International Journal of Research in Marketing, 13(2), 121-137.
- Beatty, S. E., Mayer, M., Coleman, J. E., Reynolds, K. E., & Lee, J. (1996). Customer-sales associate direct relationships. Journal of Retailing, 72(3), 223-247.
- Beerli, A., & Martín, J. D. (2004). Tourists' characteristics and the perceived image of tourist destinations: a quantitative analysis—a case study of Lanzarote, Spain. Tourism Management, 25(5), 623-636.
- Bell, E., & Bryman, A. (2007). The ethics of management research: an exploratory content analysis. British Journal of Management, 18(1), 63-77.
- Bennett, R., & Rundle-Thiele, S. (2004). Customer satisfaction should not be the only goal. Journal of Services Marketing, 18(7), 514-523.
- Berry, L. L. (1995). Relationship marketing of services—growing interest, emerging perspectives. Journal of the Academy of Marketing Science, 23(4), 236-245.
- Bloemer, J., & De Ruyter, K. (1998). On the relationship between store image, store satisfaction and store loyalty. European Journal of Marketing, 32(5/6), 499-513.
- Bolton, R. N., Kannan, P. K., & Bramlett, M. D. (2000). Implications of loyalty program membership and service experiences for customer retention and value. Journal of the Academy of Marketing Science, 28(1), 95-108.
- Brewer, M. B. (1991). The social self: On being the same and different at the same time. Personality and Social Psychology Bulletin, 17(5), 475-482.
- Brosnan, S. F., & De Waal, F. B. (2003). Monkeys reject unequal pay. Nature, 425(6955), 297.

- Bruwer, J., Buller, C., Saliba, A. J., & Li, E. (2014). Country-of-origin (COO) brand loyalty and related consumer behaviour in the Japanese wine market. International Journal of Wine Business Research, 26(2), 97-119.
- Buil, I., Martínez, E., & de Chernatony, L. (2013) The influence of brand equity on consumer responses. Journal of Consumer Marketing, 30(1), 62-74.
- Byrne, B. M. (2001). Structural equation modelling with AMOS, EQS, and LISREL: Comparative approaches to testing for the factorial validity of a measuring instrument. International Journal of Testing, 1(1), 55-86.
- Caner, D. & Banu, D. (2015) Key Factors of Online Customer Satisfaction. International Journal of Academic Research in Business and Social Sciences. 5(7), 97-111.
- Carlsson, J. (2010). An Assessment of Social Media Business Models and Strategic Implications for Future Implementation. Diploma in Advanced Strategy University of Oxford (Saïd) Business School.
- Chaffey, D., & Chadwick, F. (2012) Digital marketing: strategy, implementation and practice. 5th ed. Harlow: Pearson.
- Chandon, J. L., Laurent, G., & Valette-Florence, P. (2016). Pursuing the concept of luxury: Introduction to the JBR Special Issue on "Luxury Marketing from Tradition to Innovation". Journal of Business Research, 69(1), 299-303.
- Chang, H. H., & Chen, S. W. (2008). The impact of customer interface quality, satisfaction and switching costs on e-loyalty: Internet experience as a moderator. Computers in Human Behavior, 24(6), 2927–2944.
- Chen, C. F., & Chen, F. S. (2010). Experience quality, perceived value, satisfaction and behavioural intentions for heritage tourists. Tourism Management, 31(1), 29-35.
- Cheng, M., & Foley, C. (2018). The sharing economy and digital discrimination: The case of Airbnb. International Journal of Hospitality Management, 70(Mar), 95-98.
- Chiou, J. S., Huang, C. Y., & Lee, H. H. (2005). The antecedents of music piracy attitudes and intentions. Journal of Business Ethics, 57(2), 161-174.
- Chow, C. W., Lai, J. Y., & Loi, R. (2015). The motivation of travel agents' customer service behaviour and organisational citizenship behaviour: The role of leader-member exchange and internal marketing orientation. Tourism Management, 48(Jun), 362-369.
- Christodoulides, G., Cadogan, J., & Veloutsou, C. (2015) Consumer-based brand equity measurement: lessons learned from an international study. International Marketing Review, 32(34), 307-328.
- Cornwell, B., Johnston, W., & Nickell, D. (2011) Sponsorship-linked marketing: a set of research propositions. Journal of Business and Industrial Marketing, 26(8), 577-589.
- Deshpandé, R., Farley, J. U., & Webster Jr, F. E. (1993). Corporate culture, tourist's orientation, and innovativeness in Japanese firms: a quadrat analysis. The Journal of Marketing, 1(Jan), 23-37.
- Devaraj, S., Fan, M., & Kohli, R. (2002). Antecedents of B2C channel satisfaction and preference: validating e-commerce metrics. Information systems research, 13(3), 316-333.
- Dhar, R. L. (2015). Service quality and the training of employees: The mediating role of organisational commitment. Tourism Management, 46 (Feb), 419-430.
- Dick, A. S., & Basu, K. (1994). Customer loyalty: toward an integrated conceptual framework. Journal of the Academy of Marketing Science, 22(2), 99-113.
- Dillon, W. R., & Goldstein, M. (1984). Multivariate analysis methods and applications (No. 519.535 D5).
- Dolan, R., & Goodman, S. (2017). Succeeding on social media: Exploring communication strategies for wine marketing. Journal of Hospitality and Tourism Management, 33(Dec), 23-30.

- Ekinci, Y., Nam, J., & Whyatt, G. (2011) Brand equity, brand loyalty and consumer satisfaction. Annals of Tourism Research. 38(3),1009-1030.
- Erdogmus, I., & Cicek, M. (2012) The impact of social media marketing on brand loyalty. Procedia-Social and Behavioral Sciences. 58(Oct), 1353-1360.
- Esch, F. R., Langner, T., Schmitt, B. H., & Geus, P. (2006). Are brands forever? How brand knowledge and relationships affect current and future purchases. Journal of Product & Brand Management, 15(2), 98-10
- Ewing, M. T., & Napoli, J. (2005). Developing and validating a multidimensional nonprofit brand orientation scale. Journal of Business Research, 58(6), 841-853.
- Filieri, R., Alguezaui, S., & McLeay, F. (2015). Why do travellers trust TripAdvisor? Antecedents of trust towards consumer-generated media and its influence on recommendation adoption and word of mouth. Tourism Management, 51(Dec), 174-185
- Fornell, C., & Larcker, D. F. (1981). Structural equation models with unobservable variables and measurement error: Algebra and statistics. Journal of Marketing Research, 1(Feb), 382-388.
- Foroudi, P. (2018). Influence of brand signature, place awareness, brand attitude, brand reputation on the hotel industry's brand performance. International Journal of Hospitality Management. 8(Oct), 1-15
- Foroudi, P., Dinnie, K., Kitchen, P. J., Melewar, T. C., & Foroudi, M. M. (2017). IMC antecedents and the consequences of planned brand identity in higher education. European Journal of Marketing, 51(3), 528-550.
- Foroudi, P., Melewar, T. C., & Gupta, S. (2014) Linking corporate logo, corporate image, and reputation: An examination of consumer perceptions in the commercial setting. Journal of Business Research, 67(11), 2269-2281.
- Francoeur, B. (2004) Brand Image and Walt Disney: A Qualitative Analysis of "Magical Gatherings". Journal of Undergraduate Research, 4(1),1-8.
- Gao, B. W., & Lai, I. K. W. (2015). The effects of transaction-specific satisfactions and integrated satisfaction on customer loyalty. International Journal of Hospitality Management, 44(Jan), 38-47.
- Garver, M. S., & Mentzer, J. T. (1999). Logistics research methods: employing structural equation modelling to test for construct validity. Journal of Business Logistics, 20(1), 33.
- Godey, B., Manthiou, A., Pederzoli, D., Rokka, J., Aiello, G., Donvito, R., & Singh, R. (2016). Social media marketing efforts of luxury brands: Influence on brand equity and consumer behaviour. Journal of Business Research, 69(12), 5833-5841.
- Goodman, L. A. (2011). Comment: On respondent-driven sampling and snowball sampling in hard-to-reach populations and snowball sampling not in hard-to-reach populations. Sociological Methodology, 41(1), 347-353.
- Grohmann, B. (2009). Gender dimensions of brand personality. Journal of Marketing Research, 46(1), 105-119.
- Guimarães, C. R. F. F., & Silva, J. R. (2016). Pay gap by gender in the tourism industry of Brazil. Tourism Management, 52(Feb), 440-450.
- Gwinner, K. P., Gremler, D. D., & Bitner, M. J. (1998). Relational benefits in services industries: the customer's perspective. Journal of the Academy of Marketing Science, 26(2), 101-114.
- Ha, E. Y., & Lee, H. (2018). Projecting service quality: The effects of social media reviews on service perception. International Journal of Hospitality Management, 69(Jan), 132-141.

- Ha, I., Yoon, Y., & Choi, M. (2007). Determinants of adoption of mobile games under mobile broadband wireless access environment. Information & Management, 44(3), 276–286.
- Habibi, F., Hamilton, C., Valos, M., & Callaghan, M. (2015) E-marketing orientation and social media implementation in B2B marketing. European Business Review, 27(6), 638-655.
- Hair, J. F., Black, W. C., Babin, B. J., Anderson, R. E., & Tatham, R. L. (2006). Multivariate data analysis, 6(3), 289-300.
- Han, H., & Hyun, S. S. (2018). Role of motivations for luxury cruise travelling, satisfaction, and involvement in building traveller loyalty. International Journal of Hospitality Management, 70(Mar), 75-84.
- Han, H., Meng, B., & Kim, W. (2017). Bike-traveling as a growing phenomenon: Role of attributes, value, satisfaction, desire, and gender in developing loyalty. Tourism Management, 59(Apr), 91-103.
- Haryanto, J. O., Moutinho, L., & Coelho, A. (2016). Is brand loyalty really present in the children's market? A comparative study from Indonesia, Portugal, and Brazil. Journal of Business Research, 69(10), 4020-4032.
- Hemsley-Brown, J., & Alnawas, I. (2016). Service quality and brand loyalty: the mediation effect of brand passion, brand affection and self-brand connection. International Journal of Contemporary Hospitality Management, 28(12), 2771-2794.
- Herrero, A., San Martín, H., & Collado, J. (2018). Market orientation and SNS adoption for marketing purposes in hospitality microenterprises. Journal of Hospitality and Tourism Management, 34(Mar), 30-40.
- Hillebrand, B., Nijholt, J. J., & Nijssen, E. J. (2011). Exploring CRM effectiveness: an institutional theory perspective. Journal of the Academy of Marketing Science. 39(4), 592-608.
- Hong, S.-J., & Tam, K. Y. (2006). Understanding the adoption of multipurpose information appliances: The case of mobile data services. Information Systems Research, 17(2), 162–179.
- Hudson, S., Roth, M. S., Madden, T. J., & Hudson, R. (2015). The effects of social media on emotions, brand relationship quality, and word of mouth: An empirical study of music festival attendees. Tourism Management, 47(4), 68-76.
- Hung, S. Y., Chen, C. C., & Huang, N. H. (2014). An integrative approach to understanding customer satisfaction with e-service of online stores. Journal of Electronic Commerce Research, 15(1), 40.
- Hung, S., Chen, C. and Huang, N. (2014) An integrative approach to understanding customer satisfaction with e-service of online stores. Journal of Electronic Commerce Research. 15(1),40-57.
- Hur, K., Kim, T. T., Karatepe, O. M., & Lee, G. (2017). An exploration of the factors influencing social media continuance usage and information sharing intentions among Korean travellers. Tourism Management, 63(Dec), 170-178,
- Hwang, E., Baloglu, S., & Tanford, S. (2019). Building loyalty through reward programs: The influence of perceptions of fairness and brand attachment. International Journal of Hospitality Management, 76(Jan), 19-28.
- Hwang, Y., & Mattila, A. S. (2018). Feeling left out and losing control: The interactive effect of social exclusion and gender on brand attitude. International Journal of Hospitality Management, 3(Aug), 1-8.
- Jacoby, J., & Kyner, D. B. (1973). Brand loyalty vs repeat purchasing behaviour. Journal of Marketing Research, 1(Feb), 1-9.

- Jones, M. A., & Suh, J. (2000). Transaction-specific satisfaction and overall satisfaction: an empirical analysis. Journal of Services Marketing, 14(2), 147-159.
- Kamakura, W. A., Mittal, V., De Rosa, F., & Mazzon, J. A. (2002). Assessing the service-profit chain. Marketing Science, 21(3), 294-317.
- Kandampully, J., & Suhartanto, D. (2000). Customer loyalty in the hotel industry: the role of customer satisfaction and image. International Journal of Contemporary Hospitality Management, 12(6), 346-351.
- Kao, C. Y., Tsaur, S. H., & Wu, T. C. E. (2016). Organizational culture on customer delight in the hospitality industry. International Journal of Hospitality Management, 56(Jul), 98-108.
- Kasim, A., Ekinci, Y., Altinay, L., & Hussain, K. (2018). Impact of market orientation, organisational learning and market conditions on small and medium-sized hospitality enterprises. Journal of Hospitality Marketing & Management, 5(Mar) 1-21.
- Kastenholz, E., Carneiro, M. J., Marques, C. P., & Lima, J. (2012). Understanding and managing the rural tourism experience—The case of a historical village in Portugal. Tourism Management Perspectives, 4(Oct), 207-214.
- Keller, K. L. (1993). Conceptualizing, measuring, and managing customer-based brand equity. The Journal of Marketing, 1(Jan), 1-22.
- Khan, F., &Siddiqui, K. (2013) The importance of digital marketing: An exploratory study to find the perception and effectiveness of digital marketing amongst the marketing professionals in Pakistan. Journal of Information Systems & Operations Management. 7(2), 12-19.
- Khoshsima, S., Kiani, A., Safari, A., Amari, S., Shifte, M., & Vaseei, M. (2013) The Impact of Brand Credibility on Customer Loyalty. International Journal of Business and Behavioural Sciences. 3(5), 24-34.
- Kim, H. J., Park, J., Kim, M., & Ryu, K. (2013). Does perceived restaurant food healthiness matter? Its influence on value, satisfaction and revisit intentions in restaurant operations in South Korea. International Journal of Hospital Management, 1(Jul), 397–405.
- Kim, S., Ham, S., Moon, H., Chua, B. L., & Han, H. (2018). Experience, brand prestige, perceived value (functional, hedonic, social, and financial), and loyalty among GROCERANT customers. International Journal of Hospitality Management, 14(Jul), 15-22.
- Kim, W. G., Lee, Y-K., & Yoo, Y-J. (2006), Predictors of relationship quality and relationship outcomes in luxury restaurants. Journal of Hospitality and Tourism Research, 3(2), 43-69.
- Kim, W. G., Li, J. J., & Brymer, R. A. (2016). The impact of social media reviews on restaurant performance: The moderating role of excellence certificate. International Journal of Hospitality Management, 55(May), 41-51.
- King, S. F., & Burgess, T. F. (2008), Understanding success and failure in customer relationship management. Industrial Marketing Management, 37(4), 421–431.
- Kohli, A. K., & Jaworski, B. J. (1990). Market orientation: the construct, research propositions, and managerial implications. The Journal of Marketing 54(2), 1-18.
- Kotler, P. (1984). Marketing Essentials. England, Prentice Hall.
- Kotler, P., & Keller, K. L. (2009). Dirección de marketing. Pearson educación.
- Krepapa, A., Berthon, P., Webb, D., & Pitt, L. (2003). Mind the gap: an analysis of service provider versus customer perceptions of market orientation and the impact on satisfaction. European Journal of Marketing, 37(1/2), 197-218.
- Kumar, K., Subramanian, R., & Yauger, C. (1998) Examining the Market Orientation-Performance Relationship: A context-specific Study. Journal of Management. 24(2), 201-233.

- Kumar, V., & Shah, D. (2004). Building and sustaining profitable customer loyalty for the 21st century. Journal of Retailing, 80(4), 317-329.
- Lado, N., Maydeu-Olivares, A., & Rivera, J. (1998) Measuring market orientation in several populations: A structural equations model. European Journal of Marketing. 32(1/2), 23-39.
- Lai, I. K. W., & Hitchcock, M. (2017). Local reactions to mass tourism and community tourism development in Macau. Journal of Sustainable Tourism, 25(4), 451-470.
- Lee, J. J., & Hwang, J. (2016). An emotional labour perspective on the relationship between tourist's orientation and job satisfaction. International Journal of Hospitality Management, 54(Apr), 139-150.
- Lee, Y. K., Kim, S. H., Seo, M. K., & Hight, S. K. (2015). Market orientation and business performance: Evidence from the franchising industry. International Journal of Hospitality Management, 44(Jan), 28-37.
- Lewrick, M., Omar, M., & Williams, R. (2011) Market Orientation and Innovators' Success: an Exploration of the Influence of Customer and Competitor Orientation. Journal of Technology Management & Innovation. 6(3), 48-62.
- Li, Y., & Huang, S. S. (2017). Hospitality service climate, employee service orientation, career aspiration and performance: A moderated mediation model. International Journal of Hospitality Management, 67(Oct), 24-32.
- Liang, T. P., & Lai, H. J. (2002). Effect of store design on consumer purchases: an empirical study of online bookstores. Information & Management, 39(6), 431-444.
- Lin, Y. H., Ryan, C., Wise, N., & Low, L. W. (2018). A content analysis of airline mission statements: Changing trends and contemporary components. Tourism Management Perspectives, 28(Oct), 156-165.
- Lo, A. S., Im, H. H., Chen, Y., & Qu, H. (2017). Building brand relationship quality among hotel loyalty program members. International Journal of Contemporary Hospitality Management, 29(1), 458-488.
- Loveman, G. W. (1998). Employee satisfaction, customer loyalty, and financial performance: an empirical examination of the service profit chain in retail banking. Journal of Service Research, 1(1), 18-31.
- Lui, T. W., Bartosiak, M., Piccoli, G., & Sadhya, V. (2018). Online review response strategy and its effects on competitive performance. Tourism Management, 67(31), 180-190.
- Lukas, B.A., & Maignan, I. (1996). Striving for quality: the key role of internal and external customers. Journal of Market-Focused Management, 1(2), 175-87
- Malik, M. E., Ghafoor, M. M., Hafiz, K. I., Riaz, U., Hassan, N. U., Mustafa, M., & Shahbaz, S. (2013). Importance of awarenessand brand loyalty in assessing purchase intentions of a consumer. International Journal of Business and Social Science, 4(5), 1-5.
- Maydeu-Olivares, A., & Lado, N. (2003) Market orientation and business economic performance: A mediated model. International Journal of Service Industry Management. 14(3), 284-309.
- McEachern, M., & Warnaby, G. G. (2005). Improving tourist's orientation within the fresh meat supply chain: A focus on assurance schemes. Journal of Marketing Management, 21(1-2), 89-115.
- Mehrabi, J., Noorbakhash, K., Shoja, M., & Karim, M. (2012). Impact of Tourists orientation and Sales Orientation on Sales' Performance in International Market of Bilehsavar County. *International Journal of Business and Social Science*, *3*(17), 216-222.
- Mimouni-Chaabane, A., & Volle, P. (2010). Perceived benefits of loyalty programs: Scale development and implications for relational strategies. Journal of Business Research, 63(1), 32-37.

- Moisescu, O. (2009) The Importance Of AwarenessIn Consumers' Buying Decision And Perceived Risk Assessment. Journal of Management & Marketing, 7(2), 103-110.
- Moisescu, O. I. (2006). A conceptual analysis of brand loyalty as a core dimension of brand equity. 24(3), 1128-1136.
- Molina-Azorín, J. F., Tarí, J. J., Pereira-Moliner, J., López-Gamero, M. D., & Pertusa-Ortega, E. M. (2015). The effects of quality and environmental management on competitive advantage: A mixed methods study in the hotel industry. Tourism Management, 50(Oct), 41-54.
- Morgan, N. A., Vorhies, D. W., & Mason, C. H. (2009). Market Orientation, Marketing Capabilities and Firm Performance. Strategic Management Journal, 30(8), 909 -920.
- Muniz, A. M., & O'guinn, T. C. (2001). Brand community. Journal of Consumer Research, 27(4), 412-432.
- Mustafi, S., Jost, L., & Nguyen, T. (2011). The Relationship between Online and Offline Marketing.
- Narver, J. C., & Slater, S.F. (1990), The effect of a market orientation on business profitability. Journal of Marketing, 54(4), 20-35.
- Nguyen, N., & LeBlanc, G. (1998). The mediating role of corporate image on customers' retention decisions: an investigation in financial services. International Journal of Bank Marketing, 16(2), 52-65.
- Nicolau, J. L., & Sharma, A. (2018). A generalisation of the FIFA World Cup effect. Tourism Management, 66(30), 315-317.
- Nunnally, J. (1978). Psychometric methods, New York: McGraw-Hill
- O'Cass, A., & Ngo, L. (2009) Achieving customer satisfaction via market orientation, brand orientation, and customer empowerment: Evidence from Australia.
- O'Cass, A., & Sok, P. (2015). An exploratory study into managing value creation in tourism service firms: Understanding value creation phases at the intersection of the tourism service firm and their customers. Tourism Management, 51(Dec), 186-200.
- Oliver, C. (1997). Sustainable competitive advantage: combining institutional and resource-based views. Strategic Management Journal, 18(9), 697-713.
- Oliver, R. L. (1999). Whence consumer loyalty? The Journal of Marketing, 1(Jan), 33-44.
- Otim, S., & Grover, V. (2006). An empirical study on web-based services and customer loyalty. European Journal of Information Systems, 15(6), 527-541.
- Pratminingsih, S., Lipuringtyas, C., & Rimenta, T. (2013) Factors Influencing Customer Loyalty Toward Online Shopping. International Journal of Trade, Economics and Finance, 4(3), 104-110.
- Pritchard, M. P., Havitz, M. E., & Howard, D. R. (1999). Analyzing the commitment-loyalty link in service contexts. Journal of the Academy of Marketing Science, 27(3), 333-348.
- Ranjbarian, B., Sanayei, A., Kaboli, M., & Hadadian, A. (2012) An Analysis of Brand Image, Perceived Quality, Customer Satisfaction and Re-purchase Intention in Iranian Department Stores. International Journal of Business and Management, 7(6), 40-48.
- Raoofi, M. (2012) Moderating role of e-marketing on the consequences of market orientation in Iranian firms. Management and Marketing, 10(2), 301-316.
- Ritchie, J. R., Crouch, G. I., & Hudson, S. (2000). ASSESSING THE ROLE OF CONSUMERS IN THE MEASUREMENT OF DESTINATION COMPETITIVENESS AND SUSTAINABELITY. Tourism Analysis, 5(2-3), 69-76.
- Ruizalba, J. L., Bermúdez-González, G., Rodríguez-Molina, M. A., & Blanca, M. J. (2014). Internal market orientation: An empirical research in hotel sector. International Journal of Hospitality Management, 38(1), 11-19.

- Russell-Bennett, R., McColl-Kennedy, J. and Coote, L. (2007) Involvement, satisfaction, and brand loyalty in a small business services setting. Journal of Business Research. 60(12), 1253-1260.
- Sarwar, A., Haque, A., & Yasmin, F. (2013) The Usage of Social Network as a Marketing Tool: Malaysian Muslim Consumers' Perspective. International Journal of Academic Research in Economics and Management Sciences. 2(1), 93-102.
- Seilov, G. A. (2015). Does the adoption of customer and competitor orientations make small hospitality businesses more entrepreneurial? Evidence from Kazakhstan. International Journal of Contemporary Hospitality Management, 27(1), 71-86.
- Shankar, V., Smith, K., & Rangaswamy, A. (2002) Customer Satisfaction and Loyalty in Online and Offline Environments, 20(2), 153-175.
- Sheth, J. N., & Parvatiyar, A. (1995). The evolution of relationship marketing. International Business Review, 4(4), 397-418.
- Sin, L. Y., Alan, C. B., Heung, V. C., & Yim, F. H. (2005). An analysis of the relationship between market orientation and business performance in the hotel industry. International Journal of Hospitality Management, 24(4), 555-577.
- Sondoh Jr, S., Omar, M., Wahid, N., Ismail, I., & Harun, A. (2007) The effect of brand image on overall satisfaction and loyalty intention in the context of colour cosmetic. Asian Academy of Management Journal. 12(1), 83-107.
- Tabachnick, B. G., & Fidell, L. S. (2007). Using multivariate statistics. Allyn & Bacon/Pearson Education.
- Tajeddini, K., Altinay, L., & Ratten, V. (2017). Service innovativeness and the structuring of organisations: The moderating roles of learning orientation and inter-functional coordination. International Journal of Hospitality Management, 65(1), 100-114.
- Taleghani, M., Gilaninia, S., & Talab, S. (2013) Market Orientation and Business Performance. Singapore Journal of Business Economics and Management Studies, 1(11), 13-17.
- Tang, T. W. (2014). Becoming an ambidextrous hotel: The role of tourist's orientation. International Journal of Hospitality Management, 39(May), 1-10.
- Tassiello, V., Viglia, G., & Mattila, A. S. (2018). How handwriting reduces negative online ratings. Annals of Tourism Research. 3(June), 1-9.
- Tauber, E. M. (1972). Why do people shop? The Journal of Marketing, 46-49.
- Thomas-Francois, K., von Massow, M., & Joppe, M. (2017). Service-oriented, sustainable, local food value chain—A case study. Annals of Tourism Research, 65(Jul), 83-96.
- Tomaskova, I. (2009) The Current Methods of Measurement of Market Orientation. European Research Studies, 12(3), 135-150.
- Torkzadeh, G., & Dhillon, G. (2002). Measuring factors that influence the success of Internet commerce. Information Systems Research, 13(2), 187-204.
- Touzani, M., & Temessek, A. (2009). Brand Loyalty: Impact of Cognitive and Affective Variables. 1(1), 227-242.
- Tran, L. T. T., Pham, L. M. T., & Le, L. T. (2018). E-satisfaction and continuance intention: The moderator role of online ratings. International Journal of Hospitality Management. 5(7), 1-12.
- Tuominen, S., Laukkanen, T., & Reijonen, H. (2009, November). Market orientation, brand orientation and brand performance in SMEs: Related constructs. In Proceedings of the Australian and New Zealand Marketing Academy Conference, Melbourne, Australia. Valkenburg, P. M., & Buijzen, M. (2005). Identifying determinants of young children's place awareness: Television, parents, and peers. Journal of Applied Developmental Psychology, 26(4), 456-468.

- Vinhas Da Silva, R., & Faridah Syed Alwi, S. (2006). Cognitive, affective attributes and conative, behavioural responses in retail, corporate branding. Journal of Product & Brand Management, 15(5), 293-305.
- Wang, Y. C., Qu, H., & Yang, J. (2018). The formation of sub-brand love and corporate brand love in hotel brand portfolios. International Journal of Hospitality Management, 15(3), 1-10.
- Westwood, S., Pritchard, A., & Morgan, N. J. (2000). Gender-blind marketing: businesswomen's perceptions of airline services. Tourism Management, 21(4), 353-362.
- WTTC (2018). Travel & Tourism Economic Impact 2015: Thailand.
- Yang, Z., & Peterson, R. T. (2004). Customer perceived value, satisfaction, and loyalty: The role of switching costs. Psychology & Marketing, 21(10), 799-822.
- Yen, C. L. A., & Tang, C. H. H. (2019). The effects of hotel attribute performance on electronic word-of-mouth (eWOM) behaviours. International Journal of Hospitality Management, 76(Jan), 9-18.
- Yin Wong, H., & Merrilees, B. (2008). The performance benefits of being brand-orientated. Journal of Product & Brand Management, 17(6), 372-383.
- Yolal, M., Gursoy, D., Uysal, M., Kim, H. L., & Karacaoğlu, S. (2016). Impacts of festivals and events on residents' well-being. Annals of Tourism Research, 61(Nov), 1-18.
- Yoo, B. and Donthu, N. (2002), Testing cross-cultural invariance of the brand equity creation process, Journal of Product and Brand Management, 11(6), 380-398.
- Yoo, B., & Donthu, N. (2001). Developing and validating a multidimensional consumer-based brand equity scale. Journal of business research, 52(1), 1-14.
- Youn, H., Lee, K., & Lee, S. (2018). Effects of corporate social responsibility on employees in the casino industry. Tourism Management, 68(Oct), 328-335.
- Zaman, K., Javaid, N., Arshad, A., & Bibi, S. (2012) Impact of Internal Marketing on Market Orientation and Business Performance. International Journal of Business and Social Science, 3(12), 76-87.
- Zhang, J., & Daugherty, T. (2009). Third-person effect and social networking: implications for online marketing and word-of-mouth communication. American Journal of Business, 24(2), 53-64.
- Zhang, Z., Zhang, Z., & Yang, Y. (2016). The power of expert identity: How website-recognised expert reviews influence travellers' online rating behaviour. Tourism Management, 55(Aug), 15-24.
- Zhu, H., Lyu, Y., Deng, X., & Ye, Y. (2017). Workplace ostracism and proactive customer service performance: A conservation of resources perspective. International Journal of Hospitality Management, 64(Jul), 62-72.

Figure 1: The research conceptual model

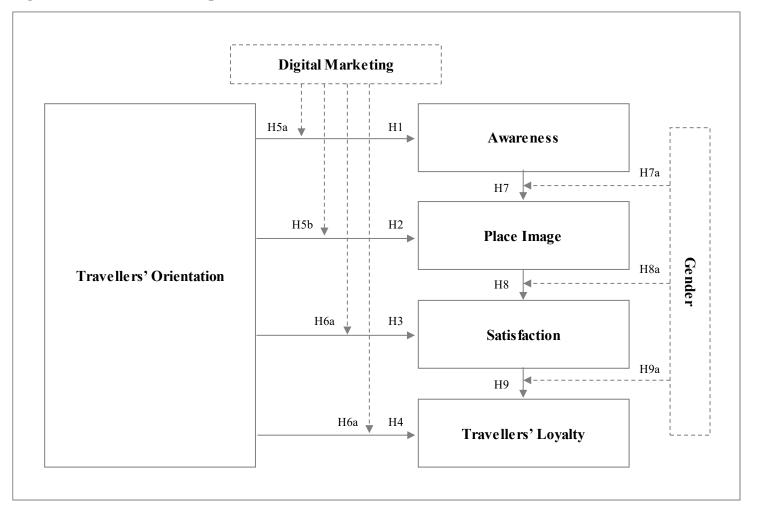


Table 1: Constructs, codes, item measurement and references

Code	Construct and items	Factor analysis	Mean	Std. Dev.	Reference
Travellers"	orientation	anarysis	Mean	Dev.	Cronbach @.916
MCUS1	I think the Hotel/Place regularly analyses factors, which influence	.705	5.4408	1.28497	Tomaskova (2009)
	purchase behaviour of customers/visitors.				
MCUS2	I think the Hotel/Place determines why potential			•	
	customers/visitors/travellers have not bought the product yet.				
MCUS3	I think the Hotel/Place systematically and frequently measures	.796	5.4987	1.22809	Lado et al. (1998)
	customers/visitors/travellers' satisfaction				
MCUS4	I think the Hotel/Place systematically evaluates the impact of the				
	environment on the customers/visitors/travellers.				
MCUS5	I think the Hotel/Place periodically analyses the	.801	5.4106	1.34472	
	customers/visitors/travellers' current and future needs				
MCUS6	I think the Hotel/Place periodically measures the	.789	5.3728	1.36221	
	customers/visitors/travellers' image of the product/service				
MCUS7	I think the Hotel/Place develops monitoring of the changes in preferences				
	of its customers/visitors/travellers" system				
MCUS8	I think the Hotel/Place creates services that offer value for me	.840	5.6297	1.17052	Kumar et al. (1998)
MCUS9	I think the Hotel/Place has customers/visitors/travellers satisfaction as a	.794	5.4962	1.13178	
	primary objective				
Digital Mar	keting				Cronbach @.917
DM1	I think the Hotel/Place social media accelerates revenue growth	.715	5.5668	1.24467	Khan and Siddiqui
DM2	I think the Hotel/Place social media has low investment				(2013)
DM3	I think the Hotel/Place social media provides customers/visitors/travellers	.820	5.8791	1.21460	
	's participation.				
DM4	I think the Hotel/Place social media generates immediate response from	.838	5.7028	1.26024	
	customers/visitors/travellers.				_
DM5	I think the Hotel/Place social media attracts attention very quickly]
DM6	I think the Hotel/Place social media is much more measurable				

DM7	I think I get information about certain product/services through social				Sarwar et al. (2013)
	networking sites				
DM8	I think the information I get from the sites persuades me to buy the	.755	5.3929	1.29753	
	product/service				
DM9	I am satisfied with the service/product that I ordered through the social				
	network				
DM10	I agree that social networks influence people nowadays in buying	.838	5.5743	1.26037	
	products/services				
Awareness					Cronbach @.962
AW1	I am interested in this Hotel/Place	.828	5.6877	1.26058	Aaker (1991);
AW2	I know what this Hotel/Place looks like				Cornwell et al.
AW3	Compared to other people, I know more about this Hotel/Place				(2011)
AW4	This Hotel/Place is a brand of hotel industries I am very familiar with	.921	5.8816	1.27469	Buil et al. (2013)
AW5	When I think of hotel industries, this Hotel/Place is one of the brands that come to mind	.912	5.8892	1.27041	
AW6	Some characteristics of this Hotel/Place come to my mind quickly				
AW7	I can quickly recognise the symbol or logo of this Hotel/Place	.899	5.8589	1.26940	Yoo and Donthu (2001)
Place Imag	ge		•		Cronbach @.925
IM1	I like this Hotel/Place	.827	5.4257	1.16889	Foroudi et al.
IM2	I like this Hotel/Place compared to other hotels	.847	5.3199	1.32228	(2014; 2017);
IM3	I think other customers/visitors/travelelrs like this Hotel/Place as well		•	•	Foroudi (2018)
IM4	The Hotel/Place's logo communicates about the Hotel to its				
	customers/visitors/travellers.				
IM5	The Hotel/Place's logo enhances the Hotel's image	.901	5.4232	1.15569	
IM6	I think this Hotel/Place helps me feel accepted				
IM7	I think this Hotel/Place improves the way I am perceived by others				
IM8	I think this Hotel/Place prevents me from looking cheap				
IM9	I think the usage of this Hotel/Place is more effective to my needs than				1
	other brands.				
Satisfactio	n				Cronbach @.940

SAT1	I think that I did the right thing when I used this Hotel/Place	.879	5.0403	1.32703	Sondoh et al. (2007)
SAT2	I believe that using this Hotel/Place is usually a very satisfying experience	.874	5.0630	1.27270	
SAT3	I am very satisfied with my decision to use this Hotel/Place	.881	5.0655	1.33361	
SAT4	My choice to use this Hotel/Place has been a wise one	.908	5.0655	1.32029	
SAT5	This Hotel/Place does a good job of satisfying my needs				
Travellers' L	Loyalty				Cronbach @.909
LOY1	Compared to other hotels that have similar features, I am willing to pay a				Christodoulides et
	premium (higher) price for this Hotel/Place				al. (2015)
LOY2	Even if another hotel has the same features as this Hotel, I would prefer to	.764	5.2972	1.32662	Yoo and Donthu
	use this Hotel/Place				(2002)
LOY3	I prefer to book this Hotel/Place compare to others	.828	5.3929	1.24793	
LOY4	I consider myself to be loyal to this Hotel/Place				
LOY5	This Hotel/Place would be my first choice of hotel industries	.838	5.2191	1.38164	
LOY6	I think I am more likely to return to this Hotel/Place in the future	.804	5.1562	1.44976	Ekinci et al. (2011)

Table 2: Demographic profile (N=397)

	2 2 Demograpine prome (1)	Frequency	Per cent		Frequency	Per cent
Visit				Employment		
	Once	107	27.0	Business person	4	1.0
	Twice	142	35.8	Lawyer, dentist or architect	48	12.1
	Twice			etc.		
	More than two times	148	37.3	Office/clerical staffs	39	9.8
Gend	ler			Worker	24	6.0
	Female	173	43.6	Civil servant	24	6.0
	Male	224	56.4	Craftsman	32	8.1
Age				Student	140	35.3
	19 years old or less	31	7.8	Homemaker	38	9.6
	20 to 29 years	81	20.4	Retired	40	10.1
	30 to 39 years	111	28.0	Unemployed	8	2.0
	40 to 49 years	78	19.6	Degree		
	50 to 59 years	48	12.1	High school	55	13.9
	60 years old or more	48	12.1	Undergraduate	114	28.7
		·	·	Postgraduate and above	228	57.4

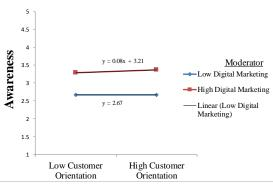
Table 3: Construct relationships and discriminant validity

Table 5. Constituet rela								
	CR	AVE	MSV	IMAGE	CUSORIENT	AWARENESS	SATISFACTIO N	LOYALTY
Image	0.927	0.763	0.095	0.873				
Travellers' orientation	0.915	0.641	0.287	0.304	0.801			
Awareness	0.962	0.865	0.138	0.264	0.372	0.930		
Satisfaction	0.934	0.779	0.222	0.169	0.349	0.250	0.882	
Loyalty	0.915	0.730	0.287	0.308	0.536	0.346	0.471	0.854

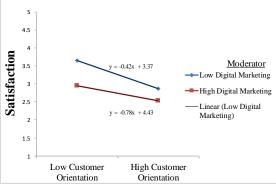
Table 4: Results of hypothesis testing

Table 4. Results of hypothesis testing									
Stan	dardised regression paths				Estimate	S.E	C.R	p	Hypothesis
H1	Travellers' orientation	>	Awareness		.421	.060	7.065	***	Supported
H2	Travellers' orientation	>	Image		.236	.055	4.283	***	Supported
Н3	Travellers' orientation	>	Satisfaction		.430	.074	5.833	***	Supported
H4	Travellers' orientation	>	Loyalty		.507	.063	8.007	***	Supported
H7	Awareness	>	Image		.147	.047	3.105	.002	Supported
Н8	Image	>	Satisfaction		.094	.072	1.305	.192	Not- Supported
Н9	Satisfaction	>	Loyalty		.290	.047	6.202	***	Supported
			Modera	tor (Gender)					
H7a	Awareness	>	Image						
				Female	.166	.067	2.466	.014	Supported
				Male	.129	.066	1.947	.052	Not- Supported
H8a	Image	>	Satisfaction	-					
				Female	.224	.114	1.958	.050	Partially Supported
				Male	.023	.091	.253	.800	Not- Supported
H9a	Satisfaction	>	Loyalty						
			-	Female	.212	.067	3.185	.001	Supported
				Male	.331	.061	5.438	***	Supported

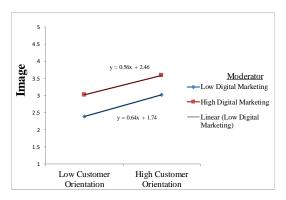
Table 5: Results of moderation impacts (digital marketing)



Digital Marketing strengthens the positive relationship between travellers' orientation and Awareness.



Digital Marketing dampens the negative relationship between travellers" orientation and Satisfaction.



Digital Marketing dampens the positive relationship between travellers' orientation and Image.



Digital Marketing dampens the negative relationship between travellers' orientation and Loyalty.